

INSIGHTS TO PROTECT YOUR DRINKING WATER

DO...

- Ensure that lawn irrigation
 systems have proper backflow
 protection. Backflow Prevention
 Assemblies must be tested at appropriate
 intervals by a certified tester, as required by
 your local water provider and plumbing codes.
- Verify and install a simple hose bibb vacuum breaker on all threaded faucets around your home.
- Make sure water treatment devices such as water softeners have the proper "air gap", which is a minimum of one inch above any drain.

DON'T...

- Submerge hoses in buckets, pools, tubs, sinks or ponds.
- Use spray attachments without a backflow prevention device.
- Connect waste pipes from
 water softeners or other treatment systems
 directly to the sewer or submerged drain
 pipe. Always be sure there is a one-inch
 "air gap" separation.



Your water can become contaminated if connections to your plumbing system are not properly protected! The purpose of the local Cross-Connection Control Program is to ensure that everyone in the community has safe, clean drinking water.

PUBLIC HEALTH & SAFETY

To avoid contamination, backflow preventers are required by state plumbing codes wherever there is an actual or potential hazard for a cross-connection. The Wisconsin Department of Natural Resources (DNR) requires all public water suppliers to maintain an on-going Cross-Connection Control Program involving public education, onsite inspections, and if required, corrective actions by building and home owners.

For more detailed information about cross-connection control and backflow prevention in Wisconsin, please visit www.hydrocorpinc.com/wi or www.hydrocorpinc.com/residential




CITY OF DE PERE

Water Department 925 South Sixth Street De Pere, WI 54115 (920) 339-4060

© 2019. All rights reserved. Used by permission of HydroCorp, Inc.

PROTECTING THE SAFETY OF YOUR HOME'S DRINKING WATER

From the Hazards of Cross-Connections and Backflow



AVOIDING BACKFLOW THROUGHOUT THE HOME

What is a Cross Connection?

A cross-connection is an actual or potential connection between the safe drinking water

BACKSIPHONAGE

May occur due to a
loss of pressure in the
municipal water system
during a fire fighting
emergency, a water main
break or system repair.
This creates a siphon in
your plumbing system
which can draw water out
of a sink or bucket and
back into your water or
the public water system.

BACKPRESSURE
May be created when a
source of pressure (such
as a boiler) creates a
pressure greater than the
pressure supplied from the
public water system. This
may cause contaminated
water to be pushed into
your plumbing system
through an unprotected
cross-connection.

(potable) supply and a source of contamination or pollution. State plumbing codes require approved backflow prevention methods to be installed at every point of potable water connection and use. Cross-Connections must be properly protected or eliminated.

HOW DOES CONTAMINATION OCCUR?

When you turn on your faucet, you expect the water to be as safe as when it left the treatment plant. However, certain hydraulic conditions left unprotected within your plumbing system may allow hazardous substances to contaminate your own drinking water or even the public water supply.

Water normally flows in one direction. However, under certain conditions, water can actually flow backwards; this is known as Backflow. There are two situations that can cause water to flow backward: backsiphonage and backpressure.



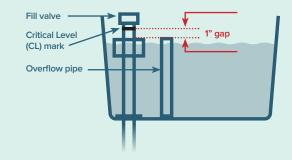
A hand-held shower fixture is compliant if:

- When shower head is hanging freely, it is at least 1" above top of the flood level rim of the bathtub
- · Complies with ASSE#1014
- Has the ASME code A112.18.1 stamped on the handle

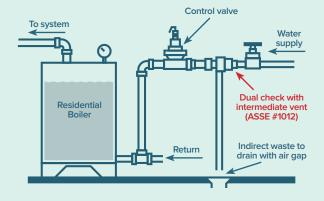
TOILET TANKS

There are many unapproved toilet tank fill valve products sold at common retailers which do not meet the state plumbing code requirements for backflow prevention.

- Look for the ASSE #1002 Standard symbol on the device and packaging.
- Replace any unapproved devices with an ASSE #1002 approved anti-siphon fill valve device. Average cost is typically \$12 to \$22 at home improvement stores.
- Verify overflow tube is one inch below critical level (CL) marking on the fill valve.



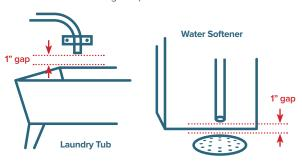
BOILERS



Boilers with chemical additives require an ASSE #1013 – Reduced Pressure Principle Backflow Prevention Assembly.

ELSEWHERE IN THE HOME

Always maintain an air gap of at least 1 inch between the end of drain hoses and the highest potential water level.



HOME EXTERIOR

Verify all outside faucets are protected with a hose bibb vacuum breaker of the ASSE-certified types shown below.



ASSE #1019

EXTERIOR USE