CITY OF DE PERE

PROJECT 19-06B

LAWRENCE DRIVE SIDEWALK

BID DATE: MAY 30, 2019 @ 1:00 PM

Bid documents, including plans and specifications, are available for download at <u>www.QuestCDN.com</u>. The QuestCDN website can also be accessed through the City website at <u>www.de-pere.org</u>. On the homepage, click on the City Departments tab at the top, then click on Public Works, then Engineering, then Construction Projects, then 2019 Construction Projects. Download cost is \$15 for each contract. Bidding documents may be viewed on the QuestCDN website or at the Municipal Service Center.

Bid Tabs must be verified by staff prior to posting and will be available for viewing on the website within 7 days following the bid opening. Award information will be pending until approved by the Common Council.

SECTION 00 01 10

TABLE OF CONTENTS

INTRODUCTORY INFORMATION

Section	Title

00 00 01	PROJECT MANUAL COVER
00 01 10	TABLE OF CONTENTS

PROJECT BID DOCUMENTS

Section	Title
00 11 13	ADVERTISEMENT TO BID
00 21 13	INSTRUCTIONS TO BIDDERS
00 41 13	BID FORM
00 41 43	BID SCHEDULE
00 43 13	BID BOND
00 43 33	PROPOSED PRODUCTS FORM
00 43 36	TABULATION OF SUBCONTRACTOR

CONTRACTING REQUIREMENTS

Section	Title
00 51 00	NOTICE OF AWARD
00 52 13	CONTRACT
00 55 00	NOTICE TO PROCEED
00 61 13	PAYMENT BOND
00 61 16	PERFORMANCE BOND
00 62 76	APPLICATION FOR PAYMENT
00 65 16	CERTIFICATE OF SUBSTANTIAL COMPLETION

DIVISION 1	GENERAL REQUIREMENTS
Section	Title
01 10 00	SUMMARY OF WORK
01 22 02	MEASUREMENT AND PAYMENT STORM SEWER
01 22 03	MEASUREMENT AND PAYMENT WATER SYSTEM
01 22 04	MEASUREMENT AND PAYMENT STREET AND DRAINAGE
	CONSTRUCTION
01 22 05	MEASUREMENT AND PAYMENT SPECIAL
	CONSTRUCTION
01 29 00	PAYMENT PROCEDURES
01 32 33	CONSTRUCTION PHOTOGRAPHS
01 33 00	SUBMITTALS
01 41 00	REGULATORY REQUIREMENTS
01 71 23	FIELD ENGINEERING

SUPPLEMENTAL SPECIAL PROVISIONS

31 23 00.1	EARTHWORK
32 32 19	UNIT MASONRY RETAINING WALLS
33 11 00.1SP	WATER DISTRIBUTION SYSTEMS

CITY OF DE PERE 2019 STANDARD SPECIFICATIONS

CONTRACTING REQUIREMENTS

Section	Title
00 70 00	GENERAL CONDITIONS (See City of De Pere 2019 Standard Specifications)
DIVISION 31 –	EARTHWORK (See City of De Pere 2019 Standard Specifications)
DIVISION 32 –	EXTERIOR IMPROVEMENTS (See City of De Pere 2019 Standard Specifications)
DIVISION 33 –	UTILITIES (See City of De Pere 2019 Standard Specifications)

SECTION 00 11 13

MAY 9, 2019 – MAY 16, 2019

CITY OF DE PERE

ADVERTISEMENT TO BID

PROJECT 19-06B

LAWRENCE DRIVE SIDEWALK SCHEURING ROAD TO GRANT STREET

Sealed proposals will be received by the Board of Public Works of the City of De Pere at the Municipal Service Center, 925 South Sixth Street, De Pere, Wisconsin 54115, until 1:00 PM. Thursday May 30, 2019, at which time they will be publicly opened and read aloud.

Project 19-06 for which proposals are being sought includes the following approximate quantities:

- 500 LF Storm Sewer (8"-15")
- 1,250 CY Unclassified Excavation
- 1,100 Tons Crushed Aggregate Base Course
- 2,700 SY of Concrete Sidewalk and Driveway
- 6,100 SY of Terrace Restoration
- Pavement Marking

Complete digital project bidding documents are available for viewing and or downloading at <u>www.QuestCDN.com</u> or may be examined at the office of the Director of Public Works. Digital plan documents may be downloaded for \$15 by inputting Quest project #6340291 on Quest's Project Search page. The QuestCDN website can also be accessed through the City website at <u>www.de-pere.org</u>. On the homepage, click on the City Departments tab at the top, then click on Public Works, then Engineering, then Construction Projects, then 2019 Construction Projects.

Each proposal shall be accompanied by a certified check or bid bond in an amount equal to five percent (5%) of the bid, payable to the City of De Pere, as a guarantee that if the bid is accepted, the bidder will execute a contract and furnish a contract bond as set forth in the General Conditions of the City of De Pere. In case the bidder fails to file such contract and bond, the amount of the check or bid bond shall be forfeited to the City of De Pere as liquidated damages.

The letting of the contract is subject to the provisions of the following Wisconsin Statutes:

Section 62.15 regarding Public Works.

Section 66.0901(3) regarding Prequalification of Contractor.

Each bidder shall pre-qualify by submitting proof of responsibility on forms

furnished by the Director of Public Works. Such forms shall be filed with the Director of Public Works no later than 4:00 P.M., Monday, May 27, 2019. Prospective bidders who have previously submitted such forms subsequent to January 1, 2019 will not be required to separately submit such form for this project.

The City of De Pere reserves the right to reject any or all bids, to waive any informalities in bidding and to accept any proposal which the Common Council deems most favorable to the interest of the City of De Pere.

Dated this 9th day of May 2019.

Board of Public Works City of De Pere Eric Rakers, P.E. City Engineer

Project 19-06B

SECTION 00 21 13

INSTRUCTIONS TO BIDDERS

ARTICLE 1 – DEFINED TERMS

1.1 Terms used in these Instructions to Bidders have the meanings indicated in the General Conditions. Additional terms used in these Instructions to Bidders have the meanings indicated below:

None

ARTICLE 2 – COPIES OF BIDDING DOCUMENTS

- 2.1 Complete sets of the Bidding documents in the number and for the deposit sum, if any, stated in the Advertisement or Invitation to Bid may be obtained as stated in the Advertisement for bids.
- 2.2 Complete sets of Bidding Documents shall be used in preparing Bids; Owner does not assume any responsibility for errors or misinterpretations resulting from the use of incomplete sets of Bidding Documents.
- 2.3 Owner, in providing the Bidding Documents on the terms stated in the Advertisement for Bids, does so only for the purpose of obtaining Bids for the Work and does not confer a license or grant for any other use.

ARTICLE 3 – QUALIFICATIONS OF BIDDERS

3.1 In accordance with Section 66.0901(3), each bidder shall pre-qualify by submitting proof of responsibility on forms furnished by the Director of Public Works. Such forms shall be filed with the Director of Public Works as stated in the advertisement for Bids. Prospective bidders who have previously submitted such forms after January 1st of this year will not be required to separately submit such form for this project.

ARTICLE 4 – EXAMINATION OF BIDDING DOCUMENTS, OTHER RELATED DATA AND SITE

- 4.1 Provisions concerning responsibilities for the adequacy of data furnished to prospective Bidders with Underground Facilities, and possible changes in the Bidding Documents due to differing or unanticipated conditions appear in the General Conditions.
- 4.2 Underground Facilities
 - A. Information and data shown or indicated in the Bidding Documents with respect to existing Underground Facilities at or contiguous to the Site is based upon information and data furnished to Owner and Engineer by owners of such Underground Facilities, including Owner, or others.

4.3 Subsurface and Physical Conditions

A. The technical data includes:

- 1. Those reports known to Owner of explorations and tests of subsurface conditions at or contiguous to the Site; and
- 2. Those drawings known to Owner of physical conditions relating to existing surface or subsurface structures at the Site (except underground Facilities).
- 3. No reports of explorations or tests of subsurface conditions at or contiguous to the Site, or drawings of physical conditions relating to existing surface or subsurface structures at the Site, are known to Owner.
- B. Limited Reliance by Contractor on Technical Data Authorized: Contractor may rely upon the accuracy of the "technical data" contained in such reports and drawings, but such reports and drawings are not Contract Documents. Contractor may not rely upon or make any claim against Owner, or any of their officers, directors, members, partners, employees, agents, consultants, or subcontractors with respect to:
 - 1. the completeness of such reports and drawings for Contractor's purposes, including but not limited to, any aspects of the means, methods, techniques, sequences, and procedures of construction to be employed by Contractor, and safety precautions and programs incident thereto; or
 - 2. Other data, interpretations, opinions, and information contained in such reports or shown or indicated in such drawings; or
 - 3. Any Contractor interpretation of or conclusion drawn from any "technical data" or any such other data, interpretations, opinions, or information.
- 4.4 On request, Owner will provide Bidder access to the Site to conduct such examinations, investigations, explorations, tests, and studies as Bidder deems necessary for submission of a Bid. Bidder shall fill all holes and clean up and restore the Site to its former condition upon completion of such explorations, investigations, tests, and studies. Bidder shall comply with all applicable Laws and Regulations relative to excavation and utility locates.
- 4.5 Reference is made to Section 01 10 00: Summary of Work, for work that will be completed and for the identification of the general nature of other work that is to be performed at the Site by Owner or others (such as utilities and other prime contractors) that relates to the Work contemplated by these Bidding Documents. On request, Owner will provide to each Bidder for examination access to or copies of Contract Documents (other portions thereof related to price) for such other work.
- 4.6 It is the responsibility of each Bidder before submitted a Bid to:
 - A. Examine and carefully study the Bidding Documents, the other related data identified in the Bidding Documents, and any Addenda;
 - B. Visit the Site and become familiar with and satisfy Bidder as to the general, local, and Site conditions that may affect cost, progress, and performance of the Work;
 - C. Become familiar with and satisfy Bidder as to all federal, state, and local Laws and Regulations that may affect cost, progress, and performance of the Work;

- D. Obtain and carefully study (or accept consequences of not doing so) all examinations, investigations, explorations, tests, studies, and data concerning conditions (surface, subsurface, and Underground Facilities) at or contiguous to the Site which may affect cost, progress, or performance of the Work or which relate to any aspect of the means, methods, techniques, sequences, and procedures of construction to be employed by Bidder, including applying any specific means, methods, techniques, sequences, and procedures of construction expressly required by the Bidding Documents, and safety precautions and programs incident thereto;
- E. Agree at the time of submitting its Bid that no further examinations, investigations, explorations, tests, studies, or data are necessary for the determination of its Bid for performance of the Work at the price(s) bid and within the times and in accordance with the other terms and conditions of the Bidding Documents;
- F. Become aware of the general nature of the work to be performed by Owner and others at the Site that relates to the Work as indicated in the Bidding Documents;
- G. Correlate the information known to Bidder, information and observations obtained from visits to the Site, reports and drawing identified in the Bidding Documents, and all additional examinations, investigations, explorations, tests, studies, and data with the Bidding Documents;
- H. Promptly give Engineer written notice of all conflicts, errors, ambiguities, or discrepancies, that bidder discovers in the Bidding Documents and confirm that the written resolution thereof by Engineer is acceptable to Bidder; and
- I. Determine that the Bidding Documents are generally sufficient to indicate and convey understanding of all terms and conditions for the performance of the Work.
- 4.7 The submission of a Bid will constitute an incontrovertible representation by Bidder that Bidder has complied with every requirement of this Article 4, that without exception the Bid is premised upon performing and furnishing the Work required by the Bidding Documents and applying any specific means, methods, techniques, sequences, and, procedures of construction that may be shown or indicated or expressly required by the Bidding Documents, that Bidder has given Engineer written notice of all conflicts, errors, ambiguities, and discrepancies that Bidder has discovered in the Bidding Documents and the written resolutions thereof by Engineer are acceptable to Bidder, and that the Bidding Documents are generally sufficient to indicate and convey understanding of all terms and conditions for performing and furnishing the Work.

ARTICLE 5 – SITE AND OTHER AREAS

5.1 The Site is identified in the Bidding Documents. Easements for permanent structures or permanent changes in existing facilities are to be obtained and paid for by Owner unless otherwise provided in the Bidding Documents. All additional lands and access thereto

required for temporary construction facilities, construction equipment, or storage of materials and equipment to be incorporated in the Work are to be obtained and paid for by Contractor.

ARTICLE 6 – INTERPRETATIONS AND ADDENDA

- 6.1 All questions about the meaning or intent of the Bidding Documents are to be submitted to Engineer in writing. Interpretations or clarifications considered necessary by Engineer in response to such questions will be issued by Addenda mailed or delivered to all parties recorded by Engineer as having received the Bidding Documents. Questions received less than ten days prior to the date for opening of Bids may not be answered. Only questions answered by Addenda will be binding. Oral and other interpretations or clarifications will be without legal effect.
- 6.2 Addenda may be issued to clarify, correct, or change the Bidding Documents as deemed advisable by Owner and Engineer.

ARTICLE 7 – BID SECURITY

- 7.1 A Bid shall be accompanied by Bid security made payable to Owner in an amount of 5 percent of Bidder's maximum Bid price and in the form of a certified check or bank money order or Bid bond (on the form attached) issued by a surety meeting the requirements of the General Conditions. Submittal of a Bid Bond on a form other than the Bid Bond form included in the Bidding Documents may be cause for rejection of Bid.
- 7.2 The Bid security of the Successful Bidder will be retained until such Bidder has executed the Contract documents, furnished the required contract security and met the other conditions of the Notice of Award, whereupon the Bid security will be returned. If the Successful Bidder fails to execute and deliver the Contract Documents and furnish the required contract security within 15 days after the Notice of Award, Owner may annul the Notice of Award and the Bid security of that Bidder will be forfeited. The Bid security of other Bidders whom Owner believes to have a reasonable chance of receiving the award may be retained by Owner per the General Conditions.
- 7.3 Bid security of other Bidders whom Owner believes do not have a reasonable chance of receiving the award will be returned within seven days after the Bid opening.

ARTICLE 8 – CONTRACT TIMES

8.1 The number of days within which, or the dates by which, Milestones are to be achieved and the Work is to be substantially completed and ready for final payment are set forth in the Bid Form and Summary of Work.

ARTICLE 9 - LIQUIDATED DAMAGES

9.1 Provisions for liquidated damages are set forth in the General Conditions.

ARTICLE 10 - SUBSTITUTE AND "OR-EQUAL" ITEMS

10.1 The Contract, if awarded, will be on the basis of materials and equipment specified or described in the Bidding Documents without consideration of possible substitute or "or-equal" items. Whenever it is specified or described in the Bidding Documents that a substitute or "or-equal" item of material or equipment may be furnished or used by Contractor if acceptable to Engineer, application for such acceptance will not be considered by Engineer until after the Effective Date of the Bid Form and Summary of Work.

ARTICLE 11 - SUBCONTRACTORS, SUPPLIERS, AND OTHERS

- 11.1 The Bidder shall submit with the Bid to Owner a list of all such Subcontractors, Suppliers, individuals, or entities proposed for those portions of the Work for which such identification is required. Such list shall be accompanied by an experience statement with pertinent information regarding similar projects and other evidence of qualification for each such Subcontractor, Supplier, individual, or entity, Owner may, before the Notice of Award is given, request apparent Successful Bidder to submit a substitute, in which case apparent Successful Bidder shall submit an acceptable substitute, Bidder's Bid price will be increased (or decreased) by the difference in cost occasioned by such substitution, and Owner may consider such price adjustment in evaluating Bids and making the Contract award.
- 11.2 If apparent Successful Bidder declines to make any such substitution, Owner may award the Contract to the next lowest Bidder that proposed to use acceptable Subcontractors, Suppliers, individuals, or entities. Declining to make requested substitutions will not constitute grounds for forfeiture of the Bid security of any Bidder. Any Subcontractor, Supplier, individual, or entity so listed and against which Owner makes no written objection prior to the giving of the Notice of Award will be deemed acceptable to Owner subject to revocation of such acceptance after the Effective Date of the Agreement.
- 11.3 Contractor shall not be required to employ any Subcontractor, Supplier, individual, or entity against whom Contractor has reasonable objection.

ARTICLE 12 – PREPARATION OF BID

- 12.1 The Bid form is included with the Bidding documents.
- 12.2 All blanks on the Bid Form shall be completed by printing in ink or by typewrite and the Bid signed in ink. Erasures or alterations shall be initialed in ink by the person signing the Bid Form. A Bid price shall be indicated for each alternative, and unit price item listed therein, or the words "No Bid," "No Change," or "Not Applicable" entered.
- 12.3 A Bid by a corporation shall be executed in the corporate name by the president or a vicepresident or other corporate office accompanied by evidence of authority to sign. The corporate seal shall be affixed and attested by the secretary or an assistant secretary. The corporate address and state of incorporations shall be shown below the seal.

- 12.4 A Bid by a partnership shall be executed in the partnership name and signed by a partner (whose title must appear under the signature), accompanied by evidence of authority to sign. The official address of the partnership shall be shown below the signature.
- 12.5 A Bid by a limited liability company shall be executed in the name of the firm by a member and accompanied by evidence of authority to sign. The state of formation of the firm and the official address of the firm shall be shown below the signature.
- 12.6 A Bid by an individual shall show the Bidder's name and official address.
- 12.7 A Bid by a joint venture shall be executed by each joint venture in the manner indicated on the Bid Form. The official address of the joint venture shall be shown below the signature.
- 12.8 All names shall be typed or printed in ink below the signatures.
- 12.9 The Bid shall contain an acknowledgement of receipt of all Addenda, the numbers of which shall be filled in on the Bid Form.
- 12.10 The address and telephone number for communications regarding the Bid shall be shown.
- 12.11 The Bid shall contain evidence of Bidder's authority and qualification to do business in the state where the Project is located or covenant to obtain such qualification prior to award of the Contract. Bidder's state contractor license number, if any, shall also be shown on the Bid Form.

ARTICLE 13 - BASIS OF BID; COMPARISON OF BIDS

13.1 Unit Price

- A. Bidders shall submit a Bid on a unit price basis for each item of Work listed in the Bid Schedule.
- B. The total of all estimated prices will be the sum of the products of the estimated quantity of each item and the corresponding unit price. The final quantities and Contract Price will be determined in accord with the General Conditions.
- C. Discrepancies between the multiplication of units of Work and unit prices will be resolved in favor of the unit prices. Discrepancies between the indicated sum of any column of figures and the correct sum thereof will be resolved in favor of the correct sum. Discrepancies between words and figures will be resolved in favor of the words.

ARTICLE 14 – SUBMITTAL OF BID

14.1 A Bid shall be submitted no later than date and time prescribed and at place indicated in Advertisement for Bids and shall be enclosed in a plainly marked package with the Project

title (and, if applicable, designated portion of the Project for which the Bid is submitted), name and address of Bidder, and shall be accompanied by the Bid security and other required documents. If a Bid is sent by mail or other delivery system, sealed envelope containing the Bid shall be enclosed in a separate package plainly marked on outside with the notation "BID ENCLOSED." A mailed Bid shall be addressed to City of De Pere, Municipal Service Center, 925 S. Sixth Street, De Pere, WI 54115. Electronically transmitted Bids will not be accepted.

14.2 See Bid Form for a list of documents typically required to be submitted with the Bid.

ARTICLE 15 - MODIFICATION AND WITHDRAWAL OF BID

- 15.1 A Bid may be modified or withdrawn by an appropriate document duly executed in the manner that a Bid must be executed and delivered to the place where Bids are to be submitted prior to the date and time for the opening of Bids.
- 15.2 If within 24 hours after Bids are opened, any Bidder files a duly signed written notice with Owner and promptly thereafter demonstrates to the reasonable satisfaction of Owner that there was a material and substantial mistake in the preparation of its Bid, that Bidder may withdraw its Bid, and the Bid security will be returned. Thereafter, if the Work is rebid, that Bidder will be disqualified from further bidding on the Work.

ARTICLE 16 – OPENING BIDS

16.1 Bids will be opened at the time and place indicated in the Advertisement or Invitation to Bid and, unless obviously non-responsive, read aloud publicly. An abstract of the amounts of the base bids and major alternates, if any, will be made available to Bidders after the opening of Bids.

ARTICLE 17 – BIDS REMAIN SUBJECT TO ACCEPTANCE

17.1 All bids will remain subject to acceptance for the period of time stated in the General Conditions, but Owner may, in its sole discretion, release any Bid and return the Bid security prior to the end of this period.

ARTICLE 18 – EVALUATION OF BIDS AND AWARD OF CONTRACT

- 18.1 Owner reserves the right to reject any or all Bids, including without limitation, nonconforming, nonresponsive, unbalanced, or conditional Bids. Owner further reserves the right to reject the Bid of any Bidder whom it finds, after reasonable inquiry and evaluation, to not be responsible. Owner may also reject the Bid of any Bidder if Owner believes that it would not be in the best interest of the Project to make an award to that Bidder. Owner also reserves the right to waive all informalities not involving price, time, or changes in the Work and to negotiate contract terms with the Successful Bidder.
- 18.2 More than one Bid for the same Work from an individual or entity under the same or different names will not be considered. Reasonable grounds for believing that any Bidder

has an interest in more than one Bid for the Work may be cause for disqualification of that Bidder and the rejection of all Bids in which that Bidder has an interest.

- 18.3 In evaluating Bids, Owner will consider whether or not the Bids comply with the prescribed requirements, and such alternates, unit prices and other data, as may be requested in the Bid Form or prior to the Notice of Award.
- 18.4 In evaluating Bidders, Owner will consider the qualifications of Bidders and may consider the qualifications and experience of Subcontractors, Supplier, and other individuals or entities proposed for those portions of the Work for which the identify of Subcontractors, Suppliers, and other individuals or entities must be submitted as provided in the Supplementary Conditions.
- 18.5 Owner may conduct such investigations as Owner deems necessary to establish the responsibility, qualifications, and financial ability of Bidders, proposed Subcontractors, Suppliers, individuals, or entities to perform the Work in accordance with the Contract Documents.
- 18.6 Bidder agrees to waive any claim it has or may have against the Owner and the respective employees arising out of or in connection with the administration, evaluation or recommendation of any Bid.
- 18.7 If the Contract is to be awarded, Owner will award the Contract to the lowest responsible responsive Bidder whose Bid is in the best interests of the Project.

ARTICLE 19 - CONTRACT SECURITY AND INSURANCE

19.1 The General Conditions set forth Owner's requirements as to performance and payment bonds and insurance. When the Successful Bidder delivers the executed Agreement to Owner, it shall be accompanied by such bonds and a certificate of insurance.

ARTICLE 20 – SIGNING OF AGREEMENT

20.1 When Owner gives a Notice of Award to the Successful Bidder, it shall be accompanied by the required number of unsigned counterparts of the Agreement with the other Contract Documents which are identified in the Agreement as attached thereto. Within 10 days thereafter, Successful Bidder shall sign and deliver the required number of counterparts of the Agreement and attached documents to Owner. Within ten days thereafter, Owner shall deliver one fully signed counterpart to Successful Bidder with a complete set of Drawings with appropriate identification.

END OF SECTION

SECTION 00 41 13

CITY OF DE PERE

BID FORM

PROJECT 19-06B

This bid, submitted by the undersigned Bidder to the City of De Pere, in accordance with the Advertisement or Invitation to Bid, which will be received until 1:00 PM. Thursday May 30, 2019 is to furnish and deliver all materials, and to perform and do all work on the project designated, in July 1, 2020.

Bidder has examined and carefully prepared the bid from the plans and specifications and has checked the same in detail before submitting said proposal or bid; and that said bidder or bidder's agents, officer or employees have not, either directly or indirectly, entered into any agreement, participated in any collusion, or otherwise taken any action in restraint of free competitive bidding in connection with this proposal or bid.

Bidder has examined and carefully studied the Bidding Documents, other related data identified in the Bidding Documents, and the following Addenda, receipt of which is hereby acknowledged:

Addendum No.

Addendum Date

BASIS OF BID:

Bidder will complete the Work in accordance with the Contract documents for the following prices (s):

As stated in the attached Unit Price Bid Schedule.

Unit Prices have been computed in accordance with the General Conditions.

Bidder acknowledges that estimated quantities are not guaranteed, and are solely for the purpose of comparison of Bids, and final payment for all Unit Price Bid items will be based on actual quantities, determined as provided in the Contract Documents.

TOTAL BID PRICE: \$_____

ATTACHME	ENTS TO THIS BID		
The fo	ollowing documents are submitted with	and made a condition of this Bid:	
А.	Required Bid Security		
B.	Unit Price Bid Schedule	(Section 00 41 43)	
<i>С</i> .	Proposed Products Form	(Section 00 43 33)	
В.	Tabulation of Subcontractors	(Section 00 43 36)	
D.	rabulation of Subcontractors	(Section 00 45 50)	
BID SUBMI	ΓΤΑL		
This Bid is su	bmitted by	of,	
The Bidder, b	being duly sworn, does dispose that they	v are an authorized representative of	
Bidder, if Bid	lder is:		
An Individual			
An Individua	<u>L</u>		
	or printed):		
Bv	(Individual's signature		
Dy	(Individual's signature)	
	(individual 5 signature)	
Doing busine	ss as:		
Doing busine	55 dS.		
A Partnership			
<u>A l'artifetsinp</u>	<u>-</u>		
Partnership N	lame:		
r ar mersnip iv			
Dave			
Бу	(Circulations of some and partners, otto ab	avidance of outbouity to sign)	
	(Signature of general partner – attach	evidence of authority to sign)	
Name (typed	or printed):		
A Corporation	<u>n</u>		
~	_		
Corporation N	Name:		
~ ~-			
State of Incor	poration:		
m (c			
Type (Genera	ll Business, Professional, Service, Limit	ed Liability):	
D			
Ву:	(Signature – attach evidence o		
	(Signature – attach evidence o	t authority to sign)	

Name (typed or printed):	
Title:	
(CORPORATE SE	AL)
Attest	
Date of Qualification to do business in Wisconsin is	′ <u> </u>
Joint Venture	
Name of Joint Venture:	
First Joint Venturer Name:	(SEAL)
By: (Signature of first joint venture partner – a	attach evidence of authority to sign)
Name (typed or printed):	
Title:	
Second Joint Venturer Name:	(SEAL)
By:(Signature of second joint venture partner	– attach evidence of authority to sign)
Name (typed or printed):	
Title:	
(Each joint venture must sign. Manner of signing corporation that is a party to joint venture should be in m Bidder's Business Address	for each individual, partnership, and anner indicated above.)
Phone No.	Fax No.
E-mail	
SUBMITTED on, 20_	
State Contractor License No.	(if applicable).

SECTION 00 41 43

CITY OF DE PERE

PROJECT 19-06B

BID SCHEDULE – UNIT PRICE

ITEM	ITEM DESCRIPTION	UNIT	QUANTITY	UNIT PRICE	AMOUNT BID
STORM SEWER					
ST-01	Provide 15" PVC or RCP (Class III) Storm Sewer (Granular Backfill)	LF	10	\$	\$
ST-02	Provide 12" PVC or RCP (Class III) Storm Sewer (Granular Backfill)	LF	35	\$	\$
ST-03	Provide 12" PVC or RCP (Class III) Storm Sewer (Natural Backfill)	LF	80	\$	\$
ST-04	Provide 8" PVC or RCP (Class III) Storm Sewer (Granular Backfill)	LF	110	\$	\$
ST-05	Provide 8" PVC or RCP (Class III) Storm Sewer (Natural Backfill)	LF	290	\$	\$
ST-06	Provide 12" Nyloplast Yard Drain	EA	10	\$	\$
ST-07	Remove, Relocate and/or Replace Existing Storm Structure	EA	4	\$	\$
ST-08	Provide Storm Clean Out Casting	EA	1	\$	\$
ST-09	Connect to Existing Structure and/or Storm Pipe	EA	3	\$	\$
ST-10	Core Drilling Existing Structure and/or Existing Storm Pipe	EA	8	\$	\$
ST-11	Provide 12" RCP Endwall	EA	6	\$	\$
ST-12	Abandon/Remove Storm Sewer and Appurtenances	LS	1	\$	\$

ITEM	ITEM DESCRIPTION	UNIT	QUANTITY	UNIT PRICE	AMOUNT BID
WATEI	R MAIN				
W-01	Provide 6" Hydrant Lead (Natural Backfill)	LF	45	\$	\$
W-02	Provide 6" Hydrant Lead (Granular Backfill)	LF	15	\$	\$
W-03	Provide 1" HDPE Water Service Open Cut	LF	30	\$	\$
W-04	Provide 1" Corporation and Curb Stop	EA	1	\$	\$
W-05	Provide 6" Gate Valve	EA	6	\$	\$
W-06	Provide Hydrant (6.5' Bury)	EA	6	\$	\$
W-07	Provide Connection to Existing Water Main	EA	6	\$	\$
STREE'	T AND DRAINAGE				
SD-01	Unclassified Excavation	СҮ	1,530	\$	\$
SD-02	Finished Lawn Ditching	LF	585	\$	\$
SD-03	Provide 3/4" Crushed Aggregate Base Course	TON	750	\$	\$
SD-04	Remove and Replace 18" and/or 24" Concrete Curb and Gutter	LF	20	\$	\$
SD-05	Provide 9" Concrete Sidewalk, Ramp, and Driveway	SY	130	\$	\$
SD-06	Provide 4" Concrete Sidewalk, Ramp, and Driveway	SY	2,300	\$	\$
SD-07	Provide #4 Reinforcement Bars for Curb and Sidewalk	LF	300	\$	\$
SD-08	Drilling Tie Bars (Existing Sidewalk, Driveways, and Curb and Gutter)	EA	82	\$	\$
SD-09	Provide Detectable Warning Field (Natural)	EA	8	\$	\$

ITEM	ITEM DESCRIPTION	UNIT	QUANTITY	UNIT PRICE	AMOUNT BID
STREE	T AND DRAINAGE CONTI	NUED			
SD-10	Salvage and Replace Landscape Stone and Fabric	LS	1	\$	\$
SD-11	Salvage and Relocate Existing Stop Sign/ Remove Pavement Marking	LS	1	\$	\$
SD-12	Landscaping - Topsoil, Seed, Fertilize	SY	6,400	\$	\$
SD-13	Erosion Mat Urban Class 1, Type A	SY	6,400	\$	\$
SPECL	AL CONSTRUCTION				
SC-01	Provide Medium Rip Rap w/Geotextile Fabric, Type HR	SY	90	\$	\$
SC-02	Provide Silt Fence	LF	465	\$	\$
SC-03	Inlet Protection Type D	EA	16	\$	\$
SC-04	Inlet Protection Type A	EA	13	\$	\$
SC-05	Rock Filled Filter Bags	EA	20	\$	\$
SC-06	Sediment Log Erosion Control (8")	LF	500	\$	\$
SC-07	Saw Cut Exist Concrete Curb Head	LF	64	\$	\$
SC-08	Provide 12" PVC Slip Line Storm Sewer	EA	1	\$	\$
SC-09	Adjust Manhole Provide New Low Profile Casting	EA	2	\$	\$
SC-10	Adjust Manhole Provide New (6") Casting (HS20 Rated)	EA	6	\$	\$
SC-11	Adjust Manhole Plus 1 Foot Provide New Casting	EA	2	\$	\$
SC-12	Adjust Manhole Provide New Casting	EA	3	\$	\$

ITEM	ITEM DESCRIPTION	UNIT	QUANTITY	UNIT PRICE	AMOUNT BID
SPECIAL CONSTRUCTION CONTINUED					
SC-13	Adjust Manhole Remove Cone Section Install Flat Top Provide New Casting	EA	1	\$	\$
SC-14	Traffic Control Signage	LS	1	\$	\$
SC-15	Pavement Marking Epoxy 18-inch White Stop Line	LF	50	\$	\$
SC-16	Provide Split Block Retaining Wall	SF	180	\$	\$
SC-17	Polystyrene Insulation Board Existing	SF	64	\$	\$
SC-18	Saw Cut Existing Concrete and Remove	LS	1	\$	\$
SC-19	Polystyrene Insulation Board	SF	24	\$	\$
TOTAL BID AMOUNT					

SECTION 00 43 13

CITY OF DE PERE

BID BOND

KNOW ALL MEN BY THESE PRESENTS: That ______,

as Principal, hereinafter called Principal, and _____,

as Surety, hereinafter called Surety, are held and firmly bound unto the City of De Pere, a municipal corporation of the State of Wisconsin, as Obligee, hereinafter called City, in the amount of

dollars (\$_____) for the payment whereof Principal and Surety bind themselves, their heirs, executors, administrators, successors and assigns, jointly and severally, firmly by these presence.

WHEREAS, Principal has made a proposal to the City for furnishing all materials, labor, tools, equipment and incidentals necessary to complete the work of Project 19-06B in accordance with drawings and specifications prepared by the Director of Public Works of said City, which proposal is by reference made a part hereof, and is hereinafter referred to as the BID.

NOW, THEREFORE, THE CONDITION OF THIS OBLIGATION is such that, if Principal shall be awarded the contract for said project and Principal shall enter into a contract in accordance with the BID, then this obligation shall be null and void; otherwise it shall remain in full force and effect, provided that:

- 1. The liability of Surety shall in no event exceed the penalty of this bond.
- 2. Any suits at law or proceedings, in equity brought or to be brought against Surety to recover any claim hereunder shall be executed within six (6) months from the date of this instrument.

Signed and sealed this ______ day of ______, 20____.

In the presence of:

WITNESS

PRINCIPAL (SEAL)

WITNESS

SURETY (SEAL)

SECTION 00 43 33

PROPOSED PRODUCTS FORM

The following is a list of material, type or model numbers and manufacturers used in the preparation of this proposal and to be used on this project:

<u>ITEM</u>	MATERIAL	<u>SUPPLIER</u>
Storm Sewer (PVC/RCP)		
Storm Sewer (Nyloplast)		
Water Main (PVC)		
Valves		
Hydrants		
Concrete		
Base Aggregate		

SECTION 00 43 36

TABULATION OF SUBCONTRACTORS

The following information is submitted which gives the name, business address, and portion of work for each subcontractor that will be used in the work if the bidder is awarded the contract, and no subcontractor doing work in excess of one-half of one percent of the total amount of the bid and who is not listed will be used without the written approval of the Engineer. Additional numbered pages outlining this portion of the proposal may be attached to this page.

PORTION OF WORK	BUSINESS NAME	BUSINESS ADDRESS
Concrete Driveway and		
Sidewalk		
Utility Work		
Restoration Work		

SECTION 00 51 00

NOTICE OF AWARD

(Contractor) (Contractor Name) (Address) (Address)

Project Description: 19-06B Lawrence Drive Sidewalk Scheuring Road to Grant Street

The City has considered the proposal submitted by you dated (BID DATE) for the above-described project in response to its Advertisement for Bids dated May 9, 2019 and May 16, 2019.

You are hereby notified that the Common Council of the City of De Pere has accepted your bid of (Contract Amount <u>_____</u>.00).

You are required to execute the Contract and furnish the required Performance Bond, Payment Bond and Certificates of Insurance within ten (10) calendar days from the date of this notice to you.

If you fail to execute said Agreement and to furnish said bonds within ten (10) days from the date of this notice, said City will be entitled to consider all your rights arising out of the City's acceptance of your bid as abandoned and as a forfeiture of your Bid Bond. The City will be entitled to such other rights as may be granted by law.

You are required to return an acknowledged copy of this NOTICE OF AWARD to the City.

Dated this __th day of _____2019.

DEPARTMENT OF PUBLIC WORKS

BY: Eric P. Rakers, P.E. City Engineer

ACCEPTANCE OF NOTICE

Receipt of the above NOTICE OF AWARD is hereby acknowledged by:

_____, this the _____ day of _____, 20____

By:_____

Title:_____

SECTION 00 52 13

CONTRACT

This Contract, made and entered into this day ______ (date to be affixed by City), by and between (Contractor Name), hereinafter called Contractor, and the City of De Pere, a municipal corporation of the State of Wisconsin, hereinafter called City.

WITNESSETH: That, in consideration of the covenants and agreements herein contained, to be performed by the parties hereto, and of the payments hereinafter agreed to be made, it is mutually agreed as follows:

ARTICLE I - SCOPE OF WORK

The Contractor shall furnish all materials and all equipment and labor necessary, and perform all work shown on the drawings and described in the specifications for the project entitled 19-06B Lawrence Drive Sidewalk Scheuring Road to Grant Street, all in accordance with the requirements and provisions of the following documents, which are hereby made a part of this Contract:

- (a) Advertisement for Bids, dated $(1^{st} Advertising Date)$ and $(2^{nd} Advertising Date)$.
- (b) Drawings designated for Project Number and Name dated (1st Advertising Date).
- (c) City of De Pere 2019 Construction Specifications.
- (d) Special Provisions dated (1st Advertising Date)
- (e) Proposal submitted by (Contractor Name) dated Bid Date.
- (f) Addenda No. dated

ARTICLE II - TIME OF COMPLETION

- (a) The work to be performed under the Contract shall be commenced within (number spelled out)
 (__) calendar days after receipt of written notice to proceed. The work shall be completed within (Number spelled out) (__) calendar days) or (specific calendar dates) after receipt of Notice to Proceed.
- (b) Time is of the essence with respect to the date of completion herein above stated. Failure to complete the work within the number of calendar days stated in this Article, or interim dates included in the work sequence in Section 01 10 00, Summary of Work, including any extensions granted thereto, shall entitle the City to deduct from the monies due the Contractor an amount equal to Update based on 00 70 00 General Conditions (Page 22)(\$) per day for each calendar day of delay in the completion of the work. Such amount shall be considered and treated not as a penalty but as liquidated damages, which the City will sustain, by failure of the Contractor to complete the work within the time stated.

ARTICLE III - PAYMENT

(a) The Contract Sum. The City shall pay to the Contractor for the performance of the Contract the amounts determined for the total number of each of the following units of work completed at the unit price stated thereafter. The number of units contained in this schedule is approximate only,

and the final payment shall be made for the actual number of units that are incorporated in or made necessary by the work covered by the Contract.

- (b) Progress Payments. The City shall make payments on account of the Contract as follows:
 - 1. On not later than the fourth Friday day of every month the Contractor shall present to the City an invoice covering an estimate of the amount and proportionate value of the work done as verified by the City under each item of work that has been completed from the start of the job up to and including the fourth Friday of the preceding month, and the value of the work so completed determined in accordance with the schedule of unit prices for such items, together with such supporting evidence as may be required. This invoice shall also include an allowance for the cost of such materials and equipment required in the permanent work as have been delivered to the site but not as yet incorporated in the work.
 - 2. On not later than the third week of the following month, the City shall, after deducting previous payments made, pay to the Contractor 95% of the amount of the approved invoice, retaining 5% of the estimate of work done until 50% of the work has been completed. At 50% completion of the work, the previous retainage shall not yet be paid, but further partial payments shall be made in full to the contractor without additional retainage being taken unless the engineer certifies that the work is not proceeding satisfactorily. If the work is not proceeding satisfactorily, additional amounts may be retained. After substantial completion, an amount retained may be paid to the contractor, keeping retained only such amount as is needed for the remaining work.
 - 3. The Contractor shall notify the City in writing when all work under this Contract has been completed. Upon receipt of such notice the City shall, within a reasonable time, make the final inspection and issue a final certificate stating that the work provided for in this Contract has been completed and is accepted under the terms and conditions thereof, and that the entire balance due the Contractor as noted in said final certificate is due and payable. Before issuance of the final certificate the Contractor shall submit evidence satisfactory to the City that payrolls, material bills, and other indebtedness connected with the work under this Contract have been paid.

The City shall make final payment as soon after issuance of the final certificate as practicable.

ARTICLE IV – CONTRACT DOCUMENTS

- (a) Contents
 - 1. The Contract documents consist of the following:
 - a. This Contract (pages 00 52 13-1 to 0052-13-2, inclusive).
 - b. Payment bond (pages 00 61 13-1 to 00 61 13-2, inclusive).
 - c. Performance bond (page 00 61 16-1).
 - d. General Conditions (pages 00 70 00-1 to 00 70 00-27, inclusive).
 - e. Specifications as listed in the table of contents of the Project Manual.
 - f. Drawings consisting of ____ sheets with each sheet bearing the following general title: ____[or] the Drawings listed on attached sheet index.
 - g. Addenda (numbers ____ to ____ inclusive), dated____
 - h. Exhibits to this Agreement (enumerated as follows):
 - 1) Contractor's Bid (pages 00 41 13-1 to 00 41 13-3, inclusive).
 - 2) Bid Schedule Unit Prices (Pages 00 41 43-1).
 - 3) Proposed Products Form (Page 00 43 33-1)
 - 4) Tabulation of Subcontractors (page 00 43 36-1).
 - 5) Documentation submitted by Contractor prior to Notice of Award (00 51 00-1)

- i. The following which may be delivered or issued on or after the Effective Date of the Agreement and are not attached hereto:
 - 1) Notice to Proceed (Page 00 55 00-1).
 - 2) Change Orders.
- 2. The documents listed in Paragraph (a) Contents, are attached to this Agreement (except as expressly noted otherwise above).
- 3. There are no Contract Documents other than those listed above in this Article IV.

IN WITNESS WHEREOF, the parties hereto have executed this Contract, the day and year first written above.

(WITNESS)	(CONTRACTOR) (SEAL)
(WITNESS)	BY:
	(TITLE)
	BY:
	(TITLE)
	CITY OF DE PERE (SEAL)
Approved as to Form By:	

(COMPTROLLER)

BY:_____(MAYOR)

BY:___

(CLERK-TREASURER)

SECTION 00 55 00

NOTICE TO PROCEED

Date:

(CONTRACTOR NAME) (ADDRESS) (ADDRESS)

PROJECT: (PROJECT NUMBER AND NAME)

You are hereby notified to commence work in accordance with the CONTRACT dated ______, within ten (10) days of this Notice. All work under this contract shall be completed within _____(NUMBER IN WORDS) (__#) consecutive days from the start of construction or _____(DATE) whichever comes first.

Department of Public Works

By: Eric P. Rakers, P.E. Title: City Engineer

ACCEPTANCE OF NOTICE

Receipt of the above NOTICE TO PROCEED is hereby acknowledged by

_____, this _____ day of _____, 20___.

Company Name

Signature

BY:_____

Printed Name

TITLE: _____

SECTION 00 61 13

CITY OF DE PERE

PAYMENT BOND

KNOW ALL MEN BY THESE PRESENTS: That (CONTRACTOR NAME), as Principal, hereinafter called Contractor, and

_______, as Surety, hereinafter called Surety, are held and firmly bound unto the City of De Pere, a municipal corporation of the State of Wisconsin, as Obligee, hereinafter called the owner, for the use and benefit of claimants as herein below defined in the amount _______ (CONTRACT AMT. SPELLED OUT) (\$______) for the payment whereof Contractor and Surety bind themselves, their heirs, executors, administrators, successors and assigns, jointly and severally, firmly by these presents.

WHEREAS, Contractor has by written agreement dated ______ (date to be affixed by City) entered into a contract with City for Project 19-06B, in accordance with drawings and specifications prepared by the Director of Public Works of said City, which contract is by reference made a part hereof, and is hereinafter referred to as the CONTRACT.

NOW, THEREFORE, THE CONDITION OF THIS OBLIGATION is such that, if Contractor shall promptly make payments to all claimants as hereinafter defined, for all labor and material used or reasonably required for use in the performance of the CONTRACT, then this obligation shall be null and void; otherwise it shall remain in full force and effect, subject, however, to the following conditions.

- 1. A claimant is defined as one having a direct contract with Contractor or with a subcontractor of Contractor for labor, material, or both, used or reasonably required for use in the performance of the contract, labor and material being construed to include that part of water, gas, power, lights, heat, oil, gasoline, telephone service, or rental of equipment directly applicable to the contract.
- 2. The above named Contractor and Surety hereby jointly and severally agree with the City that every claimant as herein defined, who has not been paid in full before the expiration of a period of ninety (90) days after the date on which the last of such claimant's work or labor was done or performed, or materials were furnished by such claimant may sue on this bond for the use of such claimant in the name of the City, prosecute the suit to final judgment for such sum or sums as may be justly due claimant, and have execution thereon, provided, however, that the City shall not be liable for the payment of any costs or expenses of any such suit.
- 3. No suit or action shall be commenced hereunder by any claimant:
 - a. Unless claimant shall have given written notice to any two of the following: The Contractor, the City, or the Surety above named, within ninety (90) days after such claimant did or performed the last of the work or labor, or furnished the last of the materials for which said claim is made, stating with substantial accuracy the amount claimed and the name of the party to whom the materials were furnished, or for whom the work or labor was done or performed. Such notice shall be served by mailing the same by registered mail, postage prepaid, in an envelope addressed to the Contractor, City, or Surety, at any place where an office is

regularly maintained for the transaction of business, or served in any manner in which legal process may be served in the State of Wisconsin, save that such service need not be made by a public officer.

- b. After the expiration of one (1) year following the date on which Contractor ceased work on said CONTRACT.
- c. Other than in a state court of competent jurisdiction in and for the County or other political subdivision of the state in which the project, or any part thereof, is situated, or in the United States District Court for the district in which the project, or any part thereof, is situated, and not elsewhere.
- 4. The amount of this bond shall be reduced by and to the extent of any payment or payments made in good faith hereunder, inclusive of the payment by Surety of mechanics' liens, which may be filed or recorded against said improvement, whether or not claim for the amount of such lien be presented under and against this bond.

SIGNED AND SEALED THIS ______ DAY OF _____, 20___.

In Presence of:

(WITNESS)

(CONTRACTOR)

(WITNESS)

(SURETY)

SECTION 00 61 16

CITY OF DE PERE

PERFORMANCE BOND

KNOW ALL MEN BY THESE PRESENTS: That (CONTRACTOR'S NAME), as Principal, hereinafter called Contractor, and ______, as Surety, hereinafter called Surety, are held and firmly bound unto the City of De Pere, a municipal corporation of the State of Wisconsin, as Obligee, hereinafter called City, in the amount of ______(AMOUNT WRITTEN OUT) (\$_____) for the payment whereof Contractor and Surety bind themselves, their heirs, executors, administrators, successors and assign, jointly and severally, firmly by these presents.

WHEREAS, Contractor has by written agreement dated ______ (date to be affixed by City), entered into a contract with the City for Project 19-06B, in accordance with drawings and specifications prepared by the Director of Public Works of said City, which contract is by reference made a part hereof, and is hereinafter referred to as the CONTRACT.

NOW THEREFORE, THE CONDITION OF THIS OBLIGATION is such that, if the Contractor shall promptly and faithfully perform said CONTRACT, then this obligation shall be null and void; otherwise it shall remain in full force and effect.

Whenever Contractor shall be, and declared by the City to be in default under the CONTRACT, the City having performed City's obligations there under, the Surety may promptly remedy the default, or shall promptly

- 1. Complete the CONTRACT in accordance with its terms and conditions or
- 2. Obtain a bid or bids for submission to City for completing the CONTRACT in accordance with its terms and conditions, and upon determination by the City and Surety of the lowest responsible bidder, arrange for a contract between such bidder and City make available as work progresses (even though there should be a default or succession of defaults under the contract or contracts of completion arranged under this paragraph) sufficient funds to pay the cost of completion less the balance of the contract price; but not exceeding, including other costs and damages for which the Surety may be liable hereunder, the amount set forth in the first paragraph hereof. The term "balance of the contract price" as used in this paragraph shall mean the total amount payable by City to Contractor under the CONTRACT and any amendments thereto, less the amount properly paid by City to Contractor.

Any suit under this bond must be instituted before the expiration of two (2) years from the date on which final payment under the CONTRACT falls due. No right of action shall accrue on this bond to or for the use of any person or corporation other than the owner named herein or the heirs, executors, administrators or successors of City.

SIGNED AND SEALED THIS _____ DAY OF _____, 20___.

In the Presence of:

(WITNESS)

(CONTRACTOR) (SEAL)

(WITNESS)

(SURETY)

(SEAL)

Project 19-06B Lawrence Drive Sidewalk Scheuring Road to Grant Street Contractor's Application for Payment No.

Application Period:	Application Date:
Owner: City of De Pere	Contractor:
	Contractor's Project No.:

APPLICATION FOR PAYMENT

Change Order Summary Approved Change Orders 1. ORIGINAL CONTRACT PRICE Net change by Change Orders and Written Amendments (+ or -):...... Number Additions Deductions \$0.00 3. CURRENT CONTRACT PRICE (Line 1 plus Line 2) \$0.00 Total completed and stored to date Column H on Progress Estimate: \$0.00 Retainage (per Agreement): a. Work Completed - Column H (5% up to 50% of Contract or 2.5% of \$0.00 100% of Contract Total \$0.00 \$0.00 6. AMOUNT ELIGIBLE TO DATE (Line 4 minus 5)..... \$0.00 \$0.00 LESS PREVIOUS PAYMENTS (Line 6 from prior Application). \$0.00 8. AMOUNT DUE THIS APPLICATION (Line 6 minus Line 7)..... \$0.00 NET CHANGE BY CHANGE ORDERS CONTRACTOR'S CERTIFICATION Payment of: (Line 8 or other - attach explanation of other amount) The undersigned Contractor certifies that:(1) all previous progress payments received from Owner on account of Work done under Contract have been applied on account to discharge Contractor's legitimate obligations incurred in connection with Work covered by prior Applications for Payment; (2) title of its recommended by: all Work, materials and equipment incorporated in said Work or otherwise (Contractor) (Date) listed in or covered by this Application for Payment will pass to Owner at time of payment free and clear of all Liens, security interests and encumbrances (except such as are covere d by a Bond acceptable to Owner Payment of: indemnifying Owner against any such Liens, security interest or (Line 8 or other - attach explanation of other amount) encumbrances); and (3) all Work covered by the Applicaton for Payment is in accordance with the Contract Documents and is not defective. is recommended by: By: Date: (Owner) (Date)

SECTION 00 65 16

CERTIFICATE OF SUBSTANTIAL COMPLETION

Project:	
Owner:	Owner's Contract No.:
Contractor:	
This [tentative] [definitive] Certificate of Subs	tantial Completion applies to:
\Box All Work under the Contract Documents:	\Box The following specified portions of the Work:

Date of Substantial Completion

The Work to which this Certificate applies has been inspected by authorized representatives of Contractor and Engineer, and found to be substantially complete. The Date of Substantial completion of the Project or portion thereof designated above is hereby declared and is also the date of commencement of applicable warranties required by the Contract Documents, except as stated below.

A [tentative] [definitive] list of items to be completed or corrected is attached hereto. This list may not be all-inclusive, and the failure to include any items on such list does not alter the responsibility of the Contractor to complete all Work in accordance with the Contract Documents.

The responsibilities between Owner and Contractor for security, operation, safety, maintenance, heat, utilities, insurance and warranties shall be as provided in the Contract Documents except as amended as follows:

 \Box Not Amended

Owner's Amended Responsibilities:

Contractor's Amended Responsibilities:

The following documents are attached to and made part of this Certificate:

This Certificate does not constitute an acceptance of Work not in accordance with the Contract Documents nor is it a release of Contractor's obligation to complete the Work in accordance with the Contract Documents.

Executed by Engineer

Date

Accepted by Contractor

Date

SECTION 01 10 00

SUMMARY OF WORK

PART 1 – GENERAL

1.1 SUMMARY

- A. Section Includes
 - 1. References
 - 2. Work Covered by the Contract Documents
 - 3. Work Sequence
 - 4. Use of Premises
 - 5. Warranty
 - 6. Work By Others
 - 7. Project Utility Sources
 - 8. Miscellaneous Provisions

1.2 **REFERENCES**

- A. General Specifications The work under this contract shall be in accordance with the City of De Pere, 2019 Construction Specifications and these Special Provisions and plans, and the latest edition of the Wisconsin Department of Transportation Standards Specifications for Highway and Structure Construction, where referenced in the City Specifications.
- B. Definitions. Any reference to the "state" or the "department" in said standard Specifications shall mean the "City of De Pere" for the purposes of this contract.

C. Industry Standards

- 1. Unless the Contract Documents include more stringent requirements, applicable construction industry standards have the same force and effect as if bound or copied directly into the Contract Documents to the extent referenced. Such standards are made a part of the Contract Documents by reference.
- 2. Comply with standards in effect as of date of the Contract Documents, unless otherwise indicated.
- 3. If compliance with two or more standards is specified and the standards establish different or conflicting requirements for minimum quantities or quality levels, comply with the most stringent requirement.
- 4. The quantity or quality level shown or specified shall be the minimum provided or performed. The actual installation may comply exactly with the minimum quantity or quality specified, or it may exceed the minimum within reasonable limits. To comply with these requirements, indicated numeric values are minimum or maximum, as appropriate, for the context of requirements.
- 5. Each section of the specifications generally includes a list of reference standards normally referred to in that respective section. The purpose of this list is to furnish the Contractor with a list of standards normally used for outlining the quality control

desired on the project. The lists are not intended to be complete or all inclusive, but only a general reference of standards that are regularly referred to.

6. Each entity engaged in construction on the Project shall be familiar with industry standards applicable to it construction activity. Copies of applicable standards are not bound with the Contract Documents. Where copies of standards are needed to perform a required construction activity, obtain copies directly from the publication source and make them available on request.

1.3 WORK COVERED BY THE CONTRACT DOCUMENTS

- A. Project Identification
 - 1. Project Location
 - a. Lawrence Drive from Scheuring Road to Grant Street.
 - 2. Work will be performed under the following prime contract:
 - a. 19-06B Lawrence Drive Sidewalk Scheuring Road to Grant Street.
- B. The Work includes:
 - 1. Unclassified Excavation.
 - 2. Crushed aggregate base course.
 - 3. New sidewalk construction.
 - 4. Storm sewer and associated appurtenances.
 - 5. Concrete removal and replacement.
 - 6. Manhole adjustment
 - 7. Water system adjustments for sidewalk.
 - 8. Terrace restoration.
 - 9. Traffic control.
 - 10. Erosion control.

1.4 WORK SEQUENCE

- A. Conduct construction activities to maintain access to businesses and residences throughout construction.
- B. All work associated with the water system, water service, hydrant leads, and valves must be performed during overnight hours or on the weekend. Existing water main hydrant and tees are push on fittings.

1.5 USE OF PREMISES

- A. Contractor shall have full use of the premises for construction operations, including use of the Project Site, as allowed by law, ordinances, permits, easement agreements and the Contract documents.
- B. Contractor's use of premises is limited only by Owner's right to perform work or to retain other contractors on portions of the Project.

- C. The Project Site is limited to property boundaries, rights-of-way, easements, and other areas designated in the Contract Documents.
- D. Provide protection and safekeeping of material and products stored on or off the premises.
- E. Move any stored material or products which interfere with operations of Owner or other Contractors.

1.6 WARRANTY

- A. The Contractor warrants and guarantees to the City that all work shall be in accordance with the Contract Documents and will not be defective. Prompt notice of all defects will be given to the Contractor. All defective work, whether or not in place, may be rejected, corrected or accepted as provided in this proposal.
- B. If within one (1) year after the date of contract work completion or such longer period of time as may be prescribed by law or by the terms of any applicable special guarantee required by the Contract Documents or by a special provision of the Contract Documents, any work is found to be defective, the Contractor shall comply in accordance with the City's written instructions. These written instructions will include either correcting such defective work or, if it has been rejected by the City, removing it from the site and replacing it with non-defective work. If the Contractor does not promptly comply with the terms of such instructions, or in an emergency where delay would cause serious risk or loss or damage, the City may have the defective work corrected or the rejected work removed and replaced. All direct and indirect costs of correction or removal and replacement of defective work, including compensation for additional professional services, shall be paid by the Contractor.

1.7 WORK BY OTHERS

- A. Utility relocation will occur during construction. Cooperate with utility companies and schedule activities to maintain the project schedule.
- B. Cooperate fully with separate contractors and/or Owner so work by others may be carried out smoothly, without interfering with or delaying work under this Contract.

1.8 PROJECT UTILITY SOURCES

- A. Green Bay Metropolitan Sewer District (NEW Water), Lisa Sarau, (<u>lsarau@newwater.us</u>) (920-438-1039)
- B. AT&T, Shea Gorzelanczyk, (<u>sg2528@att.com</u>) (920-433-4250)
- C. Wisconsin Public Service, Bob Laskowski, (<u>rtlaskowski@wisconsinpublicservice.com</u>) (920-617-2775)
- D. Charter, Vince Albin, (vince.albin@charter.com) (920-378-0444)

- E. Nsight, Rick Vincent, (rick.vincent@nsight.com) (920-617-7316)
- F. TDS Metrocom, Steve Jakubiec, (steve.jakubiec@tdstelecom.com) (920-882-4166)
- G. Net-Lec (Mi-Tech Services), Dennis Lafave, (<u>dlafave@mi-tech.us</u>) (920-619-9774)
- H. Level3 (Mi-Tech Services), Chris Kraus, (ckraus@mi-tech.us) (414-550-6201)
- I. Central Brown County Water Authority, Rob Michaelson, (<u>rmichaelson@mpu.org</u>) (920-686-4354)
- 1.9 MISCELLANEOUS PROVISIONS
 - A. Notification to Residents The Contractor shall individually notify all residents and businesses 2-weeks prior to the start of operations, giving an estimated time that vehicle movement will be limited or prohibited. Property owners shall be notified 24-hours prior to closing a drive.
 - B. Install traffic control in areas where work is occurring. The work zone may be closed to traffic on the east side of Lawrence Drive per the plans. Maintain two (2) way traffic at all times.
 - C. Prior to work start, make sure all erosion control is in place and in good working condition per plans.
 - D. Gaps may be required in the sidewalk installation at existing utility structures and poles to allow for utility relocation. Allow sufficient space for this work to be performed.
 - E. Once sidewalk construction is started along a parcel or in front of a business, it shall be completed at that location prior to leaving the site. Continuous construction is not required once the project starts.
 - F. All areas of fill outside of the sidewalk construction limits shall confirm to Class II Compaction.
 - G. Areas of fill over existing finished lawns shall be filled and compacted to grade with approved topsoil.
 - H. Restoration shall be done in a timely fashion. Restoration seeding and mulching installed after soil temperature is below 53° will be dormant seeding.
 - I. Residents will have until August 1, 2019 to complete installment of sidewalk. Sidewalk installed by the resident will be removed from contract 19-06B. This deadline may be extended based on the actual start date on this contract.
 - J. Maintain mail service throughout construction.

K. The anticipated earthwork cut from the site is 1530 cubic yards. The estimated fill for the site is 570 cubic yards. All fill areas not under paved surfaces shall be compacted to 90% modified proctor density.

PART 2 – PRODUCTS

PART 3 – EXECUTION

SECTION 01 22 02

MEASUREMENT AND PAYMENT STORM SEWER

PART 1 – GENERAL

1.1 SUMMARY

А.	Section includes:		Bid Item No.
	1.	Storm Sewer Mains (Granular Backfill)	ST-01, ST-02, ST-04
	2.	Storm Sewer Mains (Natural Backfill)	ST-03, ST-05
	3.	Provide 12" Nyloplast Yard Drain	ST-06
	4.	Remove, Relocate and / or Replace	
		Existing Storm Structure	ST-07
	5.	Provide Storm Clean Out Casting	ST-08
	6.	Connect to Existing Structure and/or	
		Storm Pipe	ST-09
	7.	Core Drilling Existing Structure and/or	
		Existing Storm Pipe	ST-10
	8.	Provide 12" RCP Endwall	ST-11
	9.	Abandon/Remove Storm Sewer and	
		Appurtenances	ST-12

B. Unit Prices include:

- 1. Defined work for each Unit Price Item which will provide a functionally complete Project when combined with all unit price items. If there are specific work items which the Contractor believes are not identified in any Unit Price Item, but is required to provide a functionally complete Project, then the identified specific work items shall be included in the appropriate Unit Price Item.
- 2. The method of measurement for payment.
- 3. The price per unit for payment.

1.2 GENERAL WORK ITEMS

- A. Include with the appropriate Unit Price Item the following work items which are common to the Unit Price Items for storm sewer systems.
- B. If there is a specific Unit Price Item for any of the following items, then the work item shall be included with that specific unit price item.
 - 1. Traffic Control.
 - 2. Sawcutting asphalt and/or concrete.
 - 3. Removal, hauling and disposal of surface materials including road pavement, curb and gutter, sidewalk, driveways and other pavement surfaces in the trench area and as shown on the drawings.
 - 4. Dewatering.
 - 5. Excavation.
 - 6. Open trench installation method (unless bid item specifies other method).

- 7. Pipe bedding.
- 8. Backfilling and compacting native obtained from the excavation.
- 9. Supplying, hauling, backfilling and compacting granular material.
- 10. Loading, hauling and disposing of surplus excavated material.
- 11. Landscaping turf establishment surface restoration and trees and bushes damaged during construction.
- 12. Maintenance, protection, replacement and/or repair of facilities not designated for alteration on the Site beyond the limits identified.
- 13. Site access requirements including temporary aggregate material as required for local traffic access.
- 14. Bulkhead and abandoned existing storm sewer with flowable fill as shown on Drawings.
- 15. If crossing or undermining of existing public or private utility, then include:
 - a. Maintaining the utility in service.
 - b. Replacing of existing utilities, if damaged.
 - c. Providing support and bedding material.
- 16. Dust control.
- 17. Remove and replace existing mailboxes and traffic signs.
- 18. Restroom facilities
- 19. Easement and right-of-way requirements.
- 20. Construction staking and other survey work not provide by the Engineer.
- 21. Regulatory requirements.
- 22. Preconstruction videotaping and video equipment.
- 23. Quality assurance and quality control testing and inspections.
- 24. Shop drawings and other submittals.

1.3 STORM SEWER MAINS (GRANULAR BACKFILL)

- A. The unit price for Storm Sewer Main (Granular Backfill) work includes:
 - 1. General Work Items of Article 1.2.
 - 2. Storm sewer pipe and fittings of material stated in the Unit Price Bid Schedule and installed using the open trench method.
 - 3. Excavation, breakdown and removal of abandoned piping inside the trench area, including plugging of existing connections.
 - 4. Excavation, breakdown and removal of abandoned pipeline structures inside the trench area, including plugging of existing connections.
- B. Measurement of payment will be the actual horizontal length along the centerline of the installed sewer from centerline of the manhole to centerline of manhole with no deductions for manholes, sewer services branches and other fittings.
- C. The unit of measurement for payment is linear feet.

1.4 STORM SEWER MAINS (NATURAL BACKFILL)

- A. The unit price for Storm Sewer Main (Natural Backfill) work includes:
 - 1. General Work Items of Article 1.2.

- 2. Storm sewer pipe and fittings of material stated in the Unit Price Bid Schedule and installed using the open trench method.
- 3. Excavation, breakdown and removal of abandoned piping inside the trench area, including plugging of existing connections.
- 4. Excavation, breakdown and removal of abandoned pipeline structures inside the trench area, including plugging of existing connections.
- B. Measurement of payment will be the actual horizontal length along the centerline of the installed sewer from centerline of the manhole to centerline of manhole with no deductions for manholes, sewer services branches and other fittings.
- C. The unit of measurement for payment is linear feet.

1.5 NYLOPLAST YARD DRAIN

- A. The unit price for Nyloplast Yard Drain work includes:
 - 1. General Work Items of Article 1.2.
 - 2. Precast components.
 - 3. Joint flexible gasket material.
 - 4. Casting frame and grate.
 - 5. Bedding material.
 - 6. Final casting adjustment.
- B. Measurement for payment will be the actual number installed.
- C. The unit of measurement for payment is each.

1.6 REMOVE, RELOCATE AND / OR REPLACE EXISTING STORM STRUCTURE

- A. The unit price for Remove and / or Replace Existing Storm Structure work includes:
 - 1. General Work Items of Article 1.2.
 - 2. Removal and relocate existing storm structure or provide 15" Nyloplast Yard Drain.
 - 3. Joint flexible gasket material.
 - 4. Grout seal between the catch basin/inlet structure and the sewer pipe.
 - 5. Adjusting rings grouted in place.
 - 6. New casting frame and grate.
 - 7. Bedding material.
 - 8. Sand fill and Class "B" concrete floor and flow line.
 - 9. Final casting adjustment.
- B. Measurement for payment will be the actual number installed.
- C. The unit of measurement for payment is each.
- 1.7 PROVIDE STORM CLEAN OUT CASTING
- A. The unit price for Nyloplast Yard Drain work includes:

- 1. General Work Items of Article 1.2.
- 2. Provide casting frame and grate NF-1976 380 (or equal).
- 3. Expose existing PVC Storm Clean Out and adjust existing pipe height.
- 4. Install new casting.
- 5. Bedding material.
- 6. Final casting adjustment.
- B. Measurement for payment will be the actual number installed.
- C. The unit of measurement for payment is each.

1.8 CONNECT TO STRUCTURE AND/OR EXISTING PIPE

- A. The unit price for connecting to structure and/or existing pipe includes:
 - 1. General Work Items of Article 1.2.
 - 2. Sawing existing storm sewer
 - 3. Connection to existing storm pipe or manhole.
- B. Measurement for payment will be the actual number complete.
- C. The unit of measurement for payment is each.

1.9 CORE DRILLING EXISTING STRUCTURE AND/OR EXISTING STORM PIPE

- A. The unit price for core drilling existing storm structure and/or existing storm pipe includes:
 - 1. General Work Items of Article 1.2.
 - 2. Core drilling into existing storm sewer manhole or pipe (where required).
 - 3. Connection with mortar or the installation of boot.
 - 4. Reform flow line (manhole) or concrete collar (pipe).
- B. Measurement for payment will be the actual number complete.
- C. The unit of measurement for payment is each.

1.10 FLARED END SECTION

- A. The unit price for Reinforced Concrete Apron Endwall includes:
 - 1. General Work Items of Article 1.2.
 - 2. Precast concrete components.
 - 3. Anchors to storm sewer pipe.
- B. Measurement for payment will be the actual number installed.
- C. The unit of measurement for payment is each.

1.11 ABANDON STORM SEWER AND APPURTENANCES

- A. The unit price for Abandon Existing Storm Sewer, and Appurtenances work includes:
 - 1. General Work Items of Article 1.2.
 - 2. Bulkhead and abandon existing storm sewer with flowable fill for entire project where stated on the plans and located outside of the trench area.
 - 3. Remove and dispose of manholes and inlets.
- B. Measurement for payment will not be made. This includes all of the project area.
- C. The unit of measurement for payment is lump sum.

SECTION 01 22 03

MEASUREMENT AND PAYMENT WATER SYSTEM

PART 1 – GENERAL

1.1 SUMMARY

A.	Section includes:		Bid Item No.
	1.	Hydrant Lead(Granular Backfill)	W-02
	2.	Hydrant Lead (Natural Backfill)	W-01
	3.	1" HDPE Water Service Open Cut	W-03
	4.	Corporation and Curb Stop	W-04
	5.	Valves	W-05
	6.	Fire Hydrants	W-06
	7.	Connection to Existing Water Mains	W-07

B. Unit Prices include:

- 1. Defined work for each Unit Price Item which will provide a functionally complete Project when combined with all unit price items. If there are specific work items which the Contractor believes are not identified in any Unit Price Item, but is required to provide a functionally complete Project, then the identified specific work items shall be included in the appropriate Unit Price Item.
- 2. The method of measurement for payment.
- 3. The price per unit for payment.

1.2 GENERAL WORK ITEMS

- A. Include with the appropriate Unit Price Item the following work items which are common to the Unit Price Items for water systems.
- B. If there is a specific Unit Price Item for any of the following items, then the work item shall be included with that specific unit price item.
 - 1. Traffic Control.
 - 2. Sawcutting asphalt and/or concrete.
 - 3. Removal, hauling and disposal of surface materials including road pavement, curb and gutter, sidewalk, driveways and other pavement surfaces in the trench area and as shown on the drawings.
 - 4. Dewatering.
 - 5. Excavation.
 - 6. Open Trench installation method (unless bid item specifies other method).
 - 7. Pipe Bedding.
 - 8. Backfilling and compacting native obtained from the excavation.
 - 9. Supplying, hauling, backfilling and compacting granular material.
 - 10. Loading, hauling and disposing of surplus excavated material.
 - 11. Landscaping turf establishment surface restoration and trees and bushes damaged during construction.

Lawrence Drive Sidewalk Scheuring Road to Grant Street

- 12. Maintenance, protection, replacement and/or repair of facilities not designated for alteration on the Site beyond the limits identified.
- 13. Site access requirements including temporary aggregate material as required for local traffic access.
- 14. Bulkhead and abandoned existing water main with flowable fill as shown on Drawings.
- 15. If crossing or undermining of existing public or private utility, then include:
 - a. Maintaining the utility in service.
 - b. Replacing of existing utilities, if damaged.
 - c. Providing support and bedding material.
- 16. Dust control.
- 17. Remove and replace existing mailboxes and traffic signs.
- 18. Restroom facilities
- 19. Easement and right-of-way requirements.
- 20. Construction staking and other survey work not provide by the Engineer.
- 21. Regulatory requirements.
- 22. Preconstruction videotaping and video equipment.
- 23. Quality assurance and quality control testing and inspections.
- 24. Shop drawings and other submittals.

1.3 HYDRANTS LEADS (GRANULAR BACKFILL)

- A. The unit price for Hydrants Leads work includes:
 - 1. 1. General Work Items of Article 1.2.
 - 2. Pipe and fittings of material stated in the Unit Price Bid Schedule.
 - 3. Blocking and joint restraints.
 - 4. Installation of new gaskets at fittings, fittings are short body push on.
 - 5. Tracer wire and access box.
 - 6. Disinfection of pipeline.
- B. Measurement for payment will be the actual horizontal length along the centerline of the installed from the centerline of the water main to the centerline of the hydrant with no deductions for fittings and valves.
- C. The unit of measurement for payment is linear feet.

1.4 HYDRANTS LEADS (NATURAL BACKFILL)

- A. The unit price for Hydrants Leads work includes:
 - 1. General Work Items of Article 1.2.
 - 2. Pipe and fittings of material stated in the Unit Price Bid Schedule.
 - 3. Blocking and joint restraints.
 - 4. Installation of new gaskets at fittings, fittings are short body push on.
 - 5. Tracer wire and access box.
 - 6. Disinfection of pipeline.

- B. Measurement for payment will be the actual horizontal length along the centerline of the installed from the centerline of the water main to the centerline of the hydrant with no deductions for fittings and valves.
- C. The unit of measurement for payment is linear feet.

1.5 WATER SERVICES

- A. The unit price for Water Services work includes:
 - 1. General Work Items of Article 1.2.
 - 2. Pipe and fittings of material stated in the Unit Price Bid Schedule.
 - 3. Tracer wire.
 - 4. Disinfection of pipelines.
 - 5. Connection to existing water service.
- B. Measurement of payment will be the actual horizontal length along the centerline of the installed water service with no deductions for fittings and curb stops.
- C. The unit of measurement for payment is linear feet.

1.6 CORPORATION AND CURB STOPS

- A. The unit price for Corporation and Curb Stops work includes:
 - 1. General Work Items of Article 1.2.
 - 2. Supply curb stops and curb boxes.
 - 3. Connection to existing water service (new saddle and corp).
 - 4. Installation of curb stops and curb boxes.
 - 5. Tracer wire.
- B. Measurement for payment will be the actual number installed.
- C. The unit of measurement for payment is each.

1.7 VALVES

- A. The unit price for Valves work includes:
 - 1. General Work Items of Article 1.2.
 - 2. Valve.
 - 3. Valve box.
 - 4. Polyethylene encasement.
 - 5. Stem.
 - 6. Bedding material.
- B. Measurement for payment will be the actual number installed.
- C. The unit of measurement for payment is each.

1.8 FIRE HYDRANTS

- A. The unit price for Fire Hydrants work includes:
 - 1. General Work Items of Article 1.2.
 - 2. Fire hydrant complete of the specified bury depth.
 - 3. Blocking and joint restraints.
 - 4. Hydrant wrenches.
 - 5. Hydrant markers.
 - 6. Polyethylene encasement.
 - 7. Drainage pit.
 - 8. Disinfection of hydrant.
 - 9. Tracer wire.
 - 10. Tracer wire access box.
 - 11. Rodon 5" multi-color hydrant marker with flat bracket. Marker to be fully wrapped
- B. Measurement for payment will be the actual number installed.
- C. The unit of measurement for payment is each.

1.9 CONNECTIONS TO EXISTING WATER MAINS

- A. The unit price for Connection to Existing Water Mains work includes:
 - 1. General Work Items of Article 1.2.
 - 2. Locating existing water main and hydrant lead.
 - 3. Connection to the existing pipe.
 - a. Cutting and removing existing pipe.
 - b. Protection of existing pipe and water system.
 - c. Direct connection to end of existing pipe.
 - d. Transition fittings, as required.
- B. Measurement for payment will be the actual number installed.
- C. The unit of measurement for payment is each.

SECTION 01 22 04

MEASUREMENT AND PAYMENT STREET AND DRAINAGE CONSTRUCTION

PART 1 – GENERAL

1.1 SUMMARY

A. Section includes:	Bid Item No.
1. Unclassified Excavation	SD-01
2. Finished Lawn Ditching	SD-02
3. Crushed Aggregate Base and Surface Course	SD-03
4. Remove and Replace Portland Cement Concrete	
Curb and Gutter	SD-04
5. Portland Cement Concrete Driveway and Sidewalk	SD-05, SD-06
6. Deformed Reinforcement Bars	SD-07
7. Drilling Tie Bars	SD-08
8. Detectable Warning Field Natural	SD-09
9. Salvage Landscape Stone and Fabric	SD-10
10. Salvage and Relocate Existing Stop Sign and	
Remove Pavement Marking	SD-11
11. Landscaping – Topsoil, Seed, Fertilize	SD-12
12. Erosion Mat Urban Class 1, Type A	SD-13

B. Unit Prices include:

- 1. Defined work for each Unit Price Item which will provide a functionally complete Project when combined with all unit price items. If there are specific work items which the Contractor believes are not identified in any Unit Price Item, but is required to provide a functionally complete Project, then the identified specific work items shall be included in the appropriate Unit Price Item.
- 2. The method of measurement for payment.
- 3. The price per unit for payment.

1.2 GENERAL WORK ITEMS

- A. Include with the appropriate Unit Price Item the following work items which are common to the Unit Price Items for street and drainage systems.
- B. If there is a specific Unit Price Item for any of the following items, then the work item shall be included with that specific unit price item.
 - 1. Traffic Control.
 - 2. Sawcutting asphalt and/or concrete.
 - 3. Removal, hauling and disposal of surface materials including road pavement, curb and gutter, sidewalk, driveways and other pavement surfaces in the trench area and as shown on the drawings.
 - 4. Maintenance, protection, replacement and/or repair of facilities not designated for alteration on the Site.

- 5. Site access requirements including temporary aggregate material as required for local traffic access.
- 6. Dust control.
- 7. Remove and replace existing mailboxes and traffic signs.
- 8. Restroom facilities.
- 9. Construction staking and other survey work not provide by the Owner.
- 10. Regulatory requirements.
- 11. Quality assurance and quality control testing and inspections.
- 12. Final casting and valve box adjustment.
- 13. Shop drawings and other submittals.

1.3 UNCLASSIFIED EXCAVATION

- A. The unit price for Unclassified Excavation work includes:
 - 1. General Work Items of Article 1.2.
 - 2. Excavation to subgrades shown on the Drawings.
 - 3. Hauling of unclassified material.
 - 4. Placing unclassified material in fill areas to subgrades shown on the Drawings and the subgrade required for placement of topsoil.
 - 5. Compaction of subgrade and fill areas.
 - 6. Test rolling subgrade.
 - 7. Excavation of undercut areas for placing topsoil.
 - 8. Respreading topsoil to final grades shown on the Drawings.
 - 9. Disposal of surplus topsoil, unclassified material and unsuitable material.
 - 10. Preparation of disposal site and transportation of material over an Engineer approved haul route from the site including all loading and dumping of material
 - 11. Finish grading.
- B. Measurement of payment will not be made unless there is a change in project scope. The estimated quantity represents the computed volume based off the City survey and will be the basis for payment.
- C. The unit of measurement for payment is cubic yard

1.4 FINISHED LAWN DITCHING

- A. The unit price for Finished Lawn Ditching work includes:
 - 1. General Work Items of Article 1.2.
 - 2. Removal of topsoil to depth available.
 - 3. Hauling and stockpiling topsoil on site within easement if allowable or off site.
 - 4. Excavation to subgrades shown on the drawings.
 - 5. Hauling of unclassified material.
 - 6. Placing unclassified material in fill areas to subgrades shown on the Drawings and the subgrade required for placement of topsoil.
 - 7. Compaction of subgrade and fill areas.
 - 8. Excavation of undercut areas for placing topsoil.
 - 9. Respreading topsoil to final grades shown on the Drawings.

- 10. Disposal of surplus topsoil, unclassified material and unsuitable material.
- 11. Finish grading.
- B. Measurement of payment will be the length of ditching.
- C. The unit of measurement for payment is linear foot.

1.5 CRUSHED AGGREGATE BASE COURSE

- A. The unit price for Crushed Aggregate Base Course work includes:
 - 1. General Work Items of Article 1.2.
 - 2. Aggregate material.
 - 3. Preparation of foundation.
 - 4. Placing and compacting to thickness and width shown on the Drawings or specified elsewhere.
 - 5. Maintenance until sidewalk is constructed.
 - 6. Preparation of crushed aggregate base for concrete.
 - 7. Adjustment of manholes and valve boxes to proposed finish sidewalk grade.
- B. Measurement of payment will be the actual amount of material required and incorporated in the work verified by submitting to the Engineer delivery tickets provide with each load showing the weight measured on a certified scale, type of material, the date delivered and the project name. Aggregates in excess of seven (7) percent total moisture determined based on the dry mass of the aggregates will have moisture content in excess of seven (7) percent deducted from the measured weight.
- C. The unit of measurement for payment is tons.

1.6 REMOVE AND REPLACE 18" AND/OR 24" PORTLAND CEMENT CONCRETE CURB AND GUTTER

- A. The unit price for Removal and Replacement 18" and / or 24" Portland Cement Concrete Curb and Gutter work includes:
 - 1. General Work Items of Article 1.2.
 - 2. Providing Portland cement concrete mixture of size shown in the drawings or specified elsewhere.
 - 3. Providing expansion joints.
 - 4. Providing curing.
 - 5. Existing curb and gutter removal.
 - 6. Subgrade preparation.
 - 7. Provide crushed aggregate base.
 - 8. Fine grading of subgrade.
 - 9. Providing contraction joints.
 - 10. Driveway entrances and handicap ramp entrances.
 - 11. Adjustment of catch basin/inlets.
 - 12. Finishing.

- 13. Protection.
- 14. Restoration behind the curb.
- B. Measurement for payment will be along the flow line of the gutter and through inlets/catch basins.
- C. The unit of measurement for payment is linear feet.
- 1.7 REMOVE AND REPLACE 9" PORTLAND CEMENT CONCRETE SIDEWALK
 - A. The unit price for Remove and Replace 9" Portland Cement Concrete Pavement work includes:
 - 1. General Work Items of Article 1.2.
 - 2. Furnish all labor, tools, equipment and services.
 - 3. Providing Portland cement concrete mixture of thickness shown in the drawings or specified elsewhere.
 - 4. Surface preparation.
 - 5. Providing reinforcement including tie bars and dowel bars.
 - 6. Existing sidewalk removal.
 - 7. Drilling tie bars and dowel bars into existing pavement.
 - 8. Providing curing.
 - 9. Fine grading of subgrade.
 - 10. Providing expansion joints and contraction joints.
 - 11. Finishing.
 - 12. Protection.
 - B. Measurement for payment will be average horizontal length and width of the concrete placed.
 - C. The unit of measurement for payment is square yard.

1.8 PORTLAND CEMENT CONCRETE DRIVEWAY AND SIDEWALK

- A. The unit price for Portland Cement Concrete Sidewalk and Driveway work includes:
 - 1. General Work Items of Article 1.2.
 - 2. Providing Portland cement concrete mixture of thickness shown in the drawings or specified elsewhere.
 - 3. Providing reinforcement.
 - 4. Providing expansion joint.
 - 5. Providing curing.
 - 6. Existing pavement removal.
 - 7. Subgrade preparation.
 - 8. Providing contraction joints.
 - 9. Handicap ramps.
 - 10. Sidewalk steps.
 - 11. Saw cutting adjacent surfaces.
 - 12. Finishing.

- 13. Protection.
- 14. Restoration.
- B. Measurement for payment will be the average horizontal length and width of the concrete placed.
- C. The unit of measurement for payment is square yards.

1.9 DEFORMED REINFORCEMENT BARS

- A. The unit price for Deformed Reinforcement Bars work includes:
 - 1. General Work Items of Article 1.2.
 - 2. Supply and install 2 number 4 deformed reinforcement bars over all trenches that fall under any portion of the concrete curb and gutter, sidewalk, and driveway being constructed.
- B. Measurement for payment will be the horizontal length of each bar installed.
 - 1. This item applies to concrete curb and gutter, sidewalk, and driveway.
 - 2. This item does not apply to concrete pavement and patches.
- C. The unit of measurement for payment is linear feet.

1.10 DRILLING TIE BARS

- A. The unit price for Drilling Tie Bars work includes:
 - 1. General Work Items of Article 1.2.
 - 2. Providing and installing tie bars, including coating.
 - 3. For drilling holes in concrete not placed under the contract.
 - 4. For epoxying or driving.
- B. Measurement for payment will be the actual number of bars installed.
 - 1. This item applies to concrete curb and gutter, sidewalk, and driveway.
- C. The unit of measurement for payment is each.

1.11 DETECTABLE WARNING FIELD NATURAL

- A. The unit price for Detectable Warning Field Natural work includes:
 - 1. General Work Items of Article 1.2.
 - 2. Providing and installing Detectable Warning Field per ADA requirements.
 - 3. Each detectable warning field shall be 2 feet by 4 feet.
- B. Measurement for payment will be the actual number of detectable warning field installed.
- C. The unit of measurement for payment is each.

- 1.12 LANDSCAPING STONE AND FABRIC
 - A. The unit price for Landscaping Stone and Fabric work includes:
 - 1. General Work Items of Article 1.2.
 - 2. Removal of existing landscape stone and fabric.
 - 3. Storing of existing salvaged materials.
 - 4. Placement of existing landscape stone and fabric.
 - B. Measurement for payment will not be made.
 - C. The unit of measurement for payment is lump sum.
- 1.13 SALVAGE AND RELOCATE EXISTING STOP SIGN/REMOVE PAVEMENT MARKING
 - A. The unit price for Salvage and Relocate Existing Stop Sign/Remove Pavement Marking work includes:
 - 1 General Work Items of Article 1.2.
 - 2. Removal of existing stop sign and relocation of existing stop sign.
 - 3. Removal of existing pavement marking without damage to asphalt pavement.
 - B. Measurement for payment will not be made.
 - C. The unit of measurement for payment is lump sum.
- 1.14 LANDSCAPING- TOPSOIL, SEED, FERTILIZE
 - A. The unit price for Landscaping- Topsoil, Seed, Fertilize work includes:
 - 1. General Work Items of Article 1.2.
 - 2. Provide 4" topsoil or salvaged topsoil.
 - 3. Provide seed mix #40.
 - 4. Provide fertilizer.
 - 5. Provide mulch.
 - 6. Provide maintenance.
 - B. Measurement for payment will be the width and length not greater than the road right of way, not greater than the easement and not greater than 15 feet beyond the top of either side of ditches outside the right of way.
 - C. The unit of measurement for payment is square yard.
- 1.15 EROSION CONTROL MAT URBAN CLASS 1, TYPE A
 - A. The unit price for Erosion Control Mat Urban Class 1, Type A work includes:
 - 1. General Work Items of Article 1.2.
 - 2. Provide and erosion mat material as stated in the Drawings or specified elsewhere.
 - 3. Place erosion mat material.

- B. Measurement for payment will be the actual area installed.
- C. The unit of measurement for payment is square yards.

SECTION 01 22 05

MEASUREMENT AND PAYMENT SPECIAL CONSTRUCTION

PART 1 – GENERAL

1.1 SUMMARY

A.	Section includes:	Bid Item No.
	1. Medium Rip Rap w/Geotextile Fabric Type HR	SC-01
	2. Provide Silt Fence	SC-02
	3. Rock Filled Filter Bags	SC-05
	4. Inlet Protection	SC-03, SC-04
	5. Sediment Log Erosion Control	SC-06
	6. Saw Cut Existing Concrete Curb Head	SC-07
	7. 12" Slip Line Storm Sewer	SC-08
	8. Adjust Manhole Provide New Casting	SC-09, SC-10,
		SC-12
	9. Adjust Manhole Plus 1 Foot Provide New Casting	SC-11
	10. Adjust Manhole Remove Cone Section Install Flat Top	
	Provide New Casting	SC-13
	11. Traffic Control Signage	SC-14
	12. Pavement Marking Epoxy 18-inch White Stop Line	SC-15
	13. Provide Split Block Retaining Wall	SC-16
	14. Polystyrene Insulation Board Existing	SC-17
	15. Saw Cut Existing Concrete and Remove	SC-18
	16. Polystyrene Insulation Board	SC-19

- B. Unit Prices include:
 - 1. Defined work for each Unit Price Item which will provide a functionally complete Project when combined with all unit price items. If there are specific work items which the Contractor believes are not identified in any Unit Price Item, but is required to provide a functionally complete Project, then the identified specific work items shall be included in the appropriate Unit Price Item.
 - 2. The method of measurement for payment.
 - 3. The price per unit for payment.

1.2 GENERAL WORK ITEMS

- A. Include with the appropriate Unit Price Item the following work items which are common to the Unit Price Items for special construction.
- B. If there is a specific Unit Price Item for any of the following items, then the work item shall be included with that specific unit price item.
 - 1. Traffic Control.
 - 2. Loading, hauling and disposing of surplus material.

- 3. Maintenance, protection, replacement and/or repair of facilities not designated for alteration on the Site beyond the limits identified.
- 4. Dust control.
- 5. Restroom facilities.
- 6. Construction staking and other survey work not provide by the Engineer.
- 7. Regulatory requirements.
- 8. Quality assurance and quality control testing and inspections.
- 9. Shop drawings and other submittals.

1.3 PROVIDE MEDIUM RIP RAP w/GEOTEXTILE FABRIC, TYPE HR

- A. The unit price for Provide Medium Rip Rap w/Geotextile Fabric, Type HR:
 - 1. General Work Items of Article 1.2.
 - 2. Provide rip rap material and geotextile fabric.
 - 3. Excavate and place rip rap material.
- B. Measurement for payment will be the actual area installed.
- C. The unit of measurement for payment is square yards.

1.4 PROVIDE SILT FENCE

- A. The unit price for Provide Silt Fence work includes:
 - 1. General Work Items of Article 1.2.
 - 2. Provide fabric and post.
 - 3. Excavate to anchor fabric and compact soil or provide soil class C-3 to anchor the fabric.
 - 4. Inspection and maintenance of the installed silt fence.
 - 5. Removal of the silt fence.
 - 6. Finish grading
 - 7. Topsoil, seeding, fertilizing, and mulching area in the vicinity of the removed silt fence which does not have established turf.
- B. Measurement of payment will be the actual horizontal length installed.
- C. The unit of measurement for payment is linear feet.

1.5 ROCK FILLED FILTER BAGS

- A. The unit price for Rock Filled Filter Bags work includes:
 - 1. General Work Items of Article 1.2.
 - 2. Provide rock filled filter bags.
 - 3. Place Bags.
 - 4. Inspection and maintenance of bags.
 - 5. Removal bags.
 - 6. Finish grading.

- 7. Topsoil, seeding, fertilizing, and mulching area in the vicinity of the removed erosion bales which does not have established turf.
- B. Measurement for payment will be the actual number of bags installed.
- C. The unit of measurement for payment is each.

1.6 INLET PROTECTION

- A. The unit price for Inlet Protection work includes:
 - 1. General Work Items of Article 1.2.
 - 2. Provide geotextile and wood materials for type shown on the Drawings.
 - 3. Placing inlet protection system.
 - 4. Inspection and maintenance of the installed inlet protection.
 - 5. Removal of the inlet protection.
 - 6. Cleaning debris buildup around inlet.
- B. Measurement for payment will be actual number of inlet protection installed.
- C. The unit of measurement for payment is each.

1.7 SEDIMENT LOG EROSION CONTROL

- A The unit price for Sediment Log Erosion Control work includes:
 - 1. General Work Items of Article 1.2.
 - 2. Provide sediment log.
 - 3. Installation.
 - 4. Inspection and maintenance of the installed sediment logs.
 - 5. Removal of the sediment logs.
 - 6. Finish grading
 - 7. Topsoil, seeding, fertilizing, and mulching area in the vicinity of the removed sediment log which does not have established turf.
- B. Measurement of payment will be the actual horizontal length installed.
- C. The unit of measurement for payment is linear feet.

1.8 SAW CUTTING EXISTING CONCRETE CURB HEAD

- A. The unit price for Concrete Curb & Gutter Cutting includes:
 - 1. General Work Items of Article 1.2.
 - 2. Excavation behind curb and gutter head for cutting (where required)
 - 3. Saw cutting of existing concrete curb head to the profile and width with qualifying equipment.
 - 4. Removal of all concrete and concrete slurry as a result of sawing.
 - 5. Dust control from the sawing operation.
 - 6. Barricading and protection of the sawing area and traffic control.
 - 7. Coordinate sawing with concrete replacement

- B. Measurement for payment will be the actual length of curb head cutting completed.
- C. The unit of measurement for payment is lineal foot.

1.9 SLIP LINE STORM SEWER

- A. The unit price for Slip Line Storm Sewer work includes:
 - 1. General Work Items of Article 1.2.
 - 2. Storm sewer pipe and fittings of material stated in the Unit Price Bid Schedule.
 - 3. Excavate to each end of the existing pipe to be slip lined.
 - 4. Provide blocking/spacers between new pipe and host pipe.
 - 5. Provide material between host and carrier pipe when directed by the Engineer.
 - 6. Provide mortar between the host and carrier pipe at the upstream and downstream ends.
- B. Measurement of payment will not be made.
- C. The unit of measurement for payment is each.

1.10 ADJUST EXISTING STRUCTURE FRAME CASTING

- A. The unit price for Adjusting Existing Structure Frame Casting work includes:
 - 1. General Work Items of Article 1.2.
 - 2. Removal of the casting and existing adjusting rings from the structure as required.
 - 3. Providing concrete adjusting rings and a 2 inch rubber riser ring from the WisDOT approved product list, for castings within the concrete sidewalk limits.
 - 4. Provide new casting.
 - 5. Bituminous plastic cement sealing the exterior of the adjusting rings and casting.
 - 6. The ring will be secured to the precast section with a $3\frac{1}{2}$ wide Kent Seal or equal.
 - 7. Above the concrete ring attach ¹/₄ inch thru 3 inch thick ring using two 5/16 inch bead above and below the ring of sealant type as recommended by the rubber manufacturer.
 - 8. Initial and final adjustment.
 - 9. Backfilling and compacting.
- B. Measurement for payment will be the actual number of structure frame casting adjusted.
- C. The unit of measurement for payment is each.

1.11 ADJUST MANHOLE PLUS 1 FOOT PROVIDE NEW CASTING

- A. The unit price for Adjust Manhole Plus 1 Foot Provide new Casting work includes:
 - 1. General Work Items of Article 1.2.
 - 2. Removal of the casting, existing adjusting rings and sections of structure.
 - 3. Providing concrete adjusting rings and a 2 inch rubber riser ring from the WisDOT approved product list, for castings within the concrete sidewalk limits.
 - 4. Provide new casting.
 - 5. Bituminous plastic cement sealing the exterior of the adjusting rings and casting.

- 6. The ring will be secured to the precast section with a $3\frac{1}{2}$ wide Kent Seal or equal.
- 7. Above the concrete ring attach $\frac{1}{4}$ inch thru 3 inch thick ring using two 5/16 inch bead above and below the ring of sealant type as recommended by the rubber manufacturer.
- 8. Initial and final adjustment.
- 9. Backfilling and compacting.
- B. Measurement for payment will be the actual number of manhole/inlet reconstruct.
- C. The unit of measurement for payment is each

1.12 ADJUST MANHOLE REMOVE CONE SECTION INSTALL FLAT TOP

- A. The unit price for Adjust Manhole Remove Cone Section Install Flat Top work includes:
 - 1. General Work Items of Article 1.2.
 - 2. Removal of the casting, existing adjusting rings and cone section of structure.
 - 3. Providing precast flat top for manholes.
 - 4. Providing concrete adjusting rings and a 2 inch rubber riser ring from the WisDOT approved product list, for castings within the concrete sidewalk limits.
 - 5. Provide new casting.
 - 6. Bituminous plastic cement sealing the exterior of the adjusting rings and casting.
 - 7. The ring will be secured to the precast section with a 3 ¹/₂" wide Kent Seal or equal.
 - 8. Above the concrete ring attach ¹/₄ inch thru 3 inch thick ring using two 5/16 inch bead above and below the ring of sealant type as recommended by the rubber manufacturer.
 - 9. Initial and final adjustment.
 - 10. Backfilling and compacting.
- B. Measurement for payment will be the actual number set.
- C. The unit of measurement for payment is each.

1.13 TRAFFIC CONTROL SIGNAGE

- A. The unit price for Traffic Control Signage work includes:
 - 1. General Work Items of Article 1.2.
 - 2. Providing, installing, maintain, and removing the Traffic Control signing and barricades as shown on the plans and per the MUTCD.
 - 3. Traffic signage, including covering signs when not in use.
 - 4. Flaggers per the MUTCD.
- B. Measurement for payment will not be made.
 - 1. This bid item applies to those traffic control items specifically listed on the bid schedule.
 - 2. All other traffic control is incidental to other items bid.
- C. The unit of measurement for payment is lump sum.

1.14 PAVEMENT MARKING EPOXY LINES

- A. The unit price for Pavement Marking Epoxy Lines work includes:
 - 1. General Work Items of Article 1.2.
 - 2. Providing and installing the Pavement Marking Epoxy Lines includes preparing the surface, including brush-off blasting of concrete, for providing all marking, including reflectorization with glass beads, for protecting marking until dry or cured, and for replacing marking improperly constructed or that fails during the warranty period.
 - 3. For remarking if initially applies at less than 90% of the specified rate.
- B. Measurement for payment will be by the linear foot, calculated as follows:
 - 1. For solid lines; by adding the linear feet of solid line measured end to end.
 - 2. For intermittent lines; by multiplying the specified length of the individual marking of the line by the number of marking in the intermittent line end to end.
- C. The unit of measurement for payment is linear feet.

1.15 PROVIDE SPLIT BLOCK RETAINING WALL

- A. The unit price for Provide Split Block Retaining Wall work includes:
 - 1. General Work Items of Article 1.2.
 - 2. All excavation and grading and materials at back of wall.
 - 3. Provide documentation that the split block retaining wall meets requirements for the wall height and dimension as designed by a qualified professional.
 - 4. Supply and install all materials, including Aggregate, Underdrain, Fabric, Connections, etc., per manufacturer's specifications and detail.
 - 5. Protection of existing utilities and trees.
 - 6. Finished grading and slope stabilization
- B. Measurement for payment will be the actual square foot of block retaining wall installed. Measurement shall be an average vertical height from the top of the cap to the top of the sidewalk by the length of the wall.
- C. The unit of measurement for payment is square foot.

1.16 POLYSTYRENE INSULATION BOARDS EXISTING

- A. The unit price for Polystyrene Insulation Boards work includes:
 - 1. General Work Items of Article 1.2.
 - 2. Supply and install a 2-inch thick insulation board per the Standard Specifications atop the water service 3' below sidewalk subgrade. Excavating down to grade. Install 2 layers (4" thick) and 4' wide by 8' long. Back fill and compact with granular backfill. Disposal of excess material.
- B. Measurement and payment will be actual installed.
- C. The unit of measurement for payment is square foot.

1.17 SAWCUT EXISTING CONCRETE AND REMOVE

- A. The unit price for Sawcut Existing Concrete and Remove work includes:
 - 1. General Work Items of Article 1.2.
 - 2. Sawcutting, breaking, and removal of existing concrete pavement as shown on the plans.
 - 3. Sawcutting to protect adjacent roadway surfaces.
- B. Measurement of payment will not be made.
- C. The unit of measurement for payment is lump sum.

1.18 POLYSTYRENE INSULATION BOARDS

- A. The unit price for Polystyrene Insulation Boards work includes:
 - 1. General Work Items of Article 1.2.
 - 2. Supply and install a 2-inch thick insulation board per the Standard Specifications along the top of the water main and/or service and 6-inch above the water main and/or service with pipe bedding in between the polystyrene board and pipe.
- B. Measurement and payment will be the horizontal length installed.
- C. The unit of measurement for payment is square feet.

SECTION 01 29 00

PAYMENT PROCEDURES

PART 1 – GENERAL

1.1 SUMMARY

- A. This section includes:
 - 1. Administrative and procedural requirements necessary to prepare and process Applications for Payment

1.2 SCHEDULE OF VALUES

A. Unit Price work will be the Schedule of Values used as the basis for reviewing Applications for Payment.

1.3 APPLICATIONS FOR PAYMENT

- A. Each Application for Payment shall be consistent with previous applications and payments as recommended by the Engineer and approved by Owner.
- B. The date for each progress payment should be the 3rd Tuesday of each month. The period covered by each Application for Payment starts on the day following the end of the preceding period and ends the 4th Friday of the Month.
- C. Use forms provided by Engineer for Applications for Payment. Sample copy of the Application for Payment and Continuation Sheet is included in Section 00 62 76.
- D. Application Preparation Procedures
 - 1. When requested by the Contractor, the Engineer will determine the actual quantities and classifications of Unit Price Work performed.
 - a. Preliminary determinations will be reviewed with the Contractor before completing Application for Payment.
 - b. Engineer will complete the Application for Payment based on Engineer's decision on actual quantities and classifications.
 - c. Engineer will submit three original copies of Application for Payment to Contractor for certification of all three original copies.
 - d. Contractor shall submit signed Application for payment to Owner for approval within time frame agreed to at the Preconstruction Conference.
 - 2. If payment is requested for materials and equipment not incorporated in the Work, then the following shall be submitted with the Application for Payment:
 - a. Evidence that materials and equipment are suitably stored at the site or at another location agreed to in writing.
 - b. A bill of sale, invoice, or other documentation warranting that the materials and equipment are free and clear of all liens.
 - c. Evidence that the materials and equipment are covered by property insurance.

- 3. Complete every entry on form. Execute by a person authorized to sign legal documents on behalf of Contractor.
- E. With each Application for Payment, submit waivers of liens from subcontractors and suppliers for the construction period covered by the previous application.
 - 1. Submit partial waivers on each item for amount requested before deduction for retainage on each item.
 - 2. When an application shows completion for an item, submit final or full waivers.
 - 3. Owner reserves the right to designate which entities involved in the Work shall submit waivers.
 - 4. Submit final Application for Payment with or preceded by final waivers from every entity involved with performance of the Work covered by the application.
 - 5. Submit waivers of lien on forms executed in a manner acceptable to Owner.
- F. The following administrative actions and submittals shall precede or coincide with submittal of first Application for Payment:
 - 1. List of subcontractors.
 - 2. Schedule of Values (For Lump Sum Work).
 - 3. Contractor's construction schedule.
- G. Submit final Application for Payment with releases and supporting documentation not previously submitted and accepted including, but not limited, to the following:
 - 1. Evidence of completion of Project closeout requirements.
 - 2. Insurance certificates for products and completed operations where required and proof that taxes, fees, and similar obligations were paid.
 - 3. Updated final statement, accounting for final changes to the Contract Sum.
 - 4. Consent of Surety to Final Payment.
 - 5. Final lien waivers as evidence that claims have been settled.
 - 6. Final liquidated damages settlement statement.

PART 2 – PRODUCTS

PART 3 – EXECUTION

SECTION 01 32 33

CONSTRUCTION PHOTOGRAPHS

PART 1 – GENERAL

1.1 SUMMARY

A. Section Includes:1. Photographs for utility construction sites.

1.2 SUBMITTALS

- A. Submit electronic files of each photographic view within seven (7) days of taking photographs.
- 1.3 QUALITY ASSURANCE
 - A. Photographs are to be submitted to the Engineer for approval prior to the start of construction.

PART 2 – PRODUCTS

PART 3 – EXECUTION

3.1 UTILITY AND STREET CONSTRUCTION SITES

- A. Prior to start of construction provide sufficient photographs to adequately show the existing facilities and conditions within and adjacent to the construction Site to serve as a guide for final restoration including:
 - 1. Roads including shoulders and/or curb and gutter.
 - 2. Sidewalks, parking areas, and driveways.
 - 3. Utility structures.
 - 4. Landscaping including signs, plantings, walls, fences, trees, shrubbery, etc.
 - 5. Mail boxes.
 - 6. Drainage facilities including culverts, inlets, ditches.
 - 7. Building structures.
- B. During construction provide sufficient photographs (a minimum of one per 100 feet of installed utility) to adequately show construction means, methods, and Site conditions including:
 - 1. Crossings of other utilities.
 - 2. Exposure of existing structures.
 - 3. Soil conditions.

SECTION 01 33 00

SUBMITTALS

PART 1 – GENERAL

1.1 SUMMARY

- A. Section includes administrative and procedural requirements for submittals:
 - 1. Progress Schedule
 - 2. Schedule of Shop Drawings and Sample Submittals
 - 3. Shop Drawings
- B. Failure to meet Submittal requirements to the satisfaction of the Engineer will constitute unsatisfactory performance of the work in accordance with the Contract Documents, therefore, the Engineer may recommend to the Owner that all or a portion of payments requested during the corresponding pay period be withheld until these requirements are met.

1.2 SUBMITTAL PROCEDURES

A. Coordination

Transmit each submittal sufficiently in advance of performance of related construction activities to avoid delay.

- 1. Coordinate each submittal with fabrication, purchasing, testing, delivery, other submittals, and related activities that require sequential activity.
- 2. Coordinate transmittal of different types of submittals for related elements of the work so processing will not be delayed by the need to review submittals concurrently for coordination.

a. The Engineer reserves the right to withhold action on a submittal requiring coordination with other submittals until all related submittals are received.

- 3. To avoid the need to delay installation as a result of the time required to process submittals, allow sufficient time for submittal review, including time for re-submittals.
 - a. Allow two weeks for initial submittal.
 - b. Allow two weeks for reprocessing each submittal.
 - c. No extension of Contract Time will be authorized because of failure to transmit submittals to the Engineer sufficiently in advance of the work to permit processing.
- B. Submittal Preparation

Place a permanent label or title block on each submittal for identification. Indicate the name of the entity that prepared each submittal on the label or title block.

- 1. Assign a reference number to each submittal and re-submittal.
- 2. Provide a space approximately 4 by 5 inches (100 by 125 mm) on the label or beside the title block on Shop Drawings to record the Contractor's review and approval markings and the action taken.
- 3. Include the following information on the label for processing and recording action taken.

- a. Project name.
- b. Date.
- c. Name and address of the Engineer.
- d. Name and address of the Contractor.
- e. Name and address of the subcontractor.
- f. Name and address of the supplier.
- g. Name of the manufacturer.
- h. Number and title of appropriate Specification Section.
- i. Drawing number and detail references, as appropriate.
- 4. Each submittal shall be stamped by the Contractor indicating that submittal was reviewed for conformance with the Contract Documents. The Engineer will not accept unstamped submittals.
- C. Submittal Transmittal

Package each submittal appropriately for transmittal and handling. Transmit each submittal to the Engineer. The Engineer will not accept submittals received from sources other than the Contractor.

1. On the transmittal, record relevant information and requests for Engineer action. On a form, or separate sheet, record deviations from Contract Document requirements, including variations, limitations, and justifications. Include Contractor's certification that information complies with Contract Document requirements.

1.3 CONTRACTOR'S PROGRESS SCHEDULE

- A. Prepare and submit to the Engineer within 10 days after the Effective Date of the Agreement, four copies of a preliminary progress schedule of the work activities from Notice to Proceed until Substantial Completion.
 - 1. Provide sufficient detail of the work activities comprising the schedule to assure adequate planning and execution of the work, such that in the judgment of the Engineer, it provides an appropriate basis for monitoring and evaluation of the progress of the work. A work activity is defined as an activity which requires substantial time and resources (manpower, equipment, and/or material) to complete and must be performed before the contract is considered complete.
 - 2. The schedule shall indicate the sequence of work activities. Identify each activity with a description, start date, completion date and duration. Include, but do not limit to the following items, as appropriate to this contract:
 - a. Shop drawing review by the Engineer.
 - b. Excavation and grading.
 - c. Asphalt and concrete placement sequence.
 - d. Restoration.
 - e. Construction of various segments of utilities.
 - f. Subcontractor's items of work.
 - g. Allowance for inclement weather.
 - h. Contract interfaces, date of Substantial Completion.
 - i. Interfacing and sequencing with existing facilities and utilities.
 - j. Sequencing of major construction activities.
 - k. Milestones and completion dates.

B. Distribution

Following response to the initial submittal, print and distribute copies of the revised construction schedule to the Engineer, Subcontractors, and other parties required to comply with scheduled dates. When revisions are made, distribute to the same parties. Delete parties from distribution when they have completed their assigned portion of the work and are no longer involved in construction activities.

C. Schedule Updating

Revise the schedule after each meeting, event, or activity where revisions have been recognized or made. Issue the updated schedule concurrently with the report of each meeting.

D. Punch List

Prepare and submit to the Engineer within 10 days after substantial completion a detailed progress schedule for outstanding work and punch list items.

1.4 SCHEDULE OF SHOP DRAWINGS AND SAMPLE SUBMITTALS

- A. Submit four (4) hard copies or electronic copies of preliminary submittal schedule in accordance with the General Conditions of the Contract and as follows:
 - 1. Coordinate submittal schedule with the subcontractors, Schedule of Values, and of products as well as the Contractor's Progress Schedule.
 - 2. Prepare the schedule in chronological order. Provide the following information:
 - a. Scheduled date for the first submittal.
 - b. Related Section number.
 - c. Submittal category (Shop Drawings, Product Data, or Samples).
 - d. Name of the subcontractor.
 - e. Description of the part of the work covered.
 - f. Scheduled date for the Engineer's final release or approval.
- B. Distribution

Following response to the preliminary submittal schedule, print and distribute copies of the revised submittal schedule to the Engineer, Owner, subcontractors, and other parties required to comply with submittal dates indicated. Post copies in the field office.

- 1. When revisions are made, distribute to the same parties and post in the same locations. Delete parties from distribution when they have completed their assigned portion of the work and are no longer involved in construction activities.
- C. Schedule Updating

Revise the schedule after each meeting or activity where revisions have been recognized or made. Issue the updated schedule concurrently with the report of each meeting.

1.5 SHOP DRAWINGS

A. Submit newly prepared information drawn accurately to scale. Highlight, encircle, or otherwise indicate deviations from the Contract Documents. Do not reproduce Contract

Documents or copy standard information as the basis of Shop Drawings. Standard information prepared without specific reference to the Project is not a Shop Drawing.

- B. Collect product data into a single submittal for each element of construction of system. Product data includes printed information, such as manufacturer's installation instructions, catalog cuts, standard color charts, roughing-in diagrams and templates, standard wiring diagrams, and performance curves.
 - 1. Mark each copy to show actual product to be provided. Where printed Product Data includes information on several products that are not required, mark copies to indicate the applicable information. Include the following information:
 - a. Manufacturer's printed recommendations.
 - b. Compliance with trade association standards.
 - c. Compliance with recognized testing agency standards.
 - d. Application of testing agency labels and seals.
 - e. Notation of dimensions verified by field measurement.
 - f. Notation of coordination requirements.
- C. Do not use shop drawings without an appropriate final stamp indicating action taken.
- D. Submittals

Submit four (4) copies of each required submittal. The Engineer will retain two copies, and return the others to the Contractor marked with action taken and corrections or modifications required.

E. Distribution

Furnish copies of reviewed submittal to installers, subcontractors, suppliers, manufacturers, fabricators, and others required for performance of construction activities. Show distribution on transmittal forms. Maintain one copy at the project site for reference.

- 1. Do not proceed with installation until a copy of the Shop drawing is in the Installer's possession.
- 2. Do not permit use of unmarked copies of the Shop Drawing in connection with construction.

1.6 ENGINEER'S ACTION

- A. Except for submittals for the record or information, where action and return is required, the Engineer will review each submittal, mark to indicate action taken, and return promptly. The Engineer will stamp each submittal with a uniform action stamp. The Engineer will mark the stamp appropriately to indicate the action taken, as follows:
 - 1. "No Exceptions Taken": The work covered by the submittal may proceed provided it complies with notations or corrections on the submittal and requirements of the Contract Documents.
 - 2. "Make Corrections Noted": The work covered by the submittal may proceed provided it complies with notations or corrections on the submittal and requirements of the Contract Documents.

- "Amend and Resubmit": Do not proceed with work covered by the submittal. Resubmit without delay. Do not use, or allow others to use, submittals marked "Amend and Resubmit" at the Project Site or elsewhere where work is in progress.
- 4. "Rejected See Remarks": Do not proceed with work covered by the submittal. Resubmit without delay. Do not use, or allow others to use, submittals marked "Rejected and Resubmit" at the Project Site or elsewhere where work is in progress.
- B. Unsolicited Submittals

The Engineer/Architect will return unsolicited submittals to the sender without action.

PART 2 – PRODUCTS

PART 3 – EXECUTION

SECTION 01 41 00

REGULATORY REQUIREMENTS

PART 1 – GENERAL

1.1 SUMMARY

- A. Section Includes
 - 1. Underground Utilities
 - 2. Property Monuments
 - 3. Traffic Control
 - 4. Permits for Project

1.2 UNDERGROUND UTILITIES

A. Under the provisions of Wisconsin Statutes, Section 182.0175, all contractors, subcontractors, and any firm or individual intending to do work on this contract shall contact all utility firms in the affected area of construction a minimum of three (3)working days prior to beginning construction so that affected utilities will be located and marked.

1.3 **PROPERTY MONUMENTS**

- A. Protect iron pipe monuments from movement.
- B. The cost of replacement of any monuments moved or destroyed during construction shall be the Contractor's responsibility.
- C. Perpetuation of destroyed or moved monuments shall be performed in accordance with state statutes by a registered land surveyor.

1.4 TRAFFIC CONTROL

- A. Provide traffic control facilities including barricades, signs, lights, warning devices, pavement markings, flaggers, etc.
- B. Construct and use traffic control facilities in accordance with the U.S. D. O. T. Federal Highway Administration's Manual on Uniform Traffic Control Devices for Streets and Highways.
- C. Maintain traffic control devices as required to properly safeguard the public travel through final completion, including during periods of suspension of work.

1.5 PERMITS FOR PROJECT

- A. The following permits are being obtained by the Owner:
 - 1. WDNR

- B. Any costs associated with violations pertaining to the NOI permit will be the responsibility of the Contractor.
- PART 2 PRODUCTS (Not used)
- PART 3 EXECUTION (Not used)

SECTION 01 71 23

FIELD ENGINEERING

PART 1 – GENERAL

1.1 SUMMARY

- A. Section Includes
 - 1. Engineering Surveys Provided by the Engineer
 - 2. Engineering Surveys Provided by the Contractor

1.2 SUBMITTALS

- A. None
- PART 2 PRODUCTS (Not Used)

PART 3 – EXECUTION

3.1 PREPARATION

- A. Investigate and verify the existence and location of site improvements, utilities, and other existing facilities.
- B. Before construction, verity the location of invert elevations at points of connection of sanitary sewer, storm sewer, water piping and underground electrical services.
- C. Furnish information to the Engineer and the appropriate utility regarding conflicts that are necessary to adjust, move, or relocate existing utility structures, utility poles, lines, services, or other utility appurtenances located in or affected by construction.
- D. Provide the Engineer two working days advance notification when ready for engineering surveys for construction to be provided by the Engineer.

3.2 ENGINEERING SURVEYS TO BE PROVIDE BY THE ENGINEER

A. General

- 1. Establish benchmarks for construction as shown on the drawings.
- 2. Establish control points as shown on the drawings.
- B. Gravity Sewer Systems and Water Distribution Systems.
 - 1. Provide construction reference stakes set for pipe construction location at critical changes in horizontal and vertical alignment.
 - 2. Provide construction stakes for location of pipe at connections.

C. New Sidewalk Construction

- 1. Provide construction slope intercept stakes for horizontal and vertical alignment on each side of the road base on each cross section in the cross section sheets for requests received at least 72 hours before the related work begins.
- 2. Provide construction reference stakes for subgrade at a minimum of 50 foot intervals and maximum of 100 foot intervals on tangents. Provide construction reference stakes for subgrade at 25 foot intervals within vertical and horizontal curves. Provide a reference line stake at each location.
- 3. Provide construction reference stakes for top of crushed aggregate at a minimum of 50 foot intervals and maximum of 100 foot intervals on tangents. Provide construction reference stakes for top of crushed aggregate at 25 foot intervals within vertical and horizontal curves. Provide a reference or centerline stake.

3.3 ENGINEERING SURVEYS TO BE PROVIDED BY THE CONTRACTOR

- A. General
 - 1. Locate, preserve and protect established construction reference stakes, benchmarks and control points.
 - 2. Locate, preserve and protect property corners and section corner monuments. If moved or destroyed due to Contractor negligence, then replace in accordance with state requirements; some of which are referenced in the "Regulatory Requirements".
 - 3. Provide additional construction staking as necessary to complete construction based on the construction reference stakes provided by the Engineer and the Drawings.
 - 4. Before beginning with necessary construction staking, verify the information shown on the Drawings, in relation to the established construction reference stakes, bench marks, control points and property corners. Notify the Engineer of any discrepancies.
 - 5. Remove construction reference stakes when directed by the Engineer.
- B. Gravity Sewer Systems and Water Distribution Systems.
 - 1. Provide any intermediate construction reference points as required to verify installation at the line and grade established and locate appurtenant structures.
 - 2. Check the line and grade with construction reference stakes at each pipe length.
- C. New Sidewalk Construction
 - 1. Provide additional construction reference stakes necessary to establish location and grade in accordance with the plans.

SECTION 31 23 00.1

EARTHWORK

PART 1 – GENERAL

1.1 SUMMARY

- A. Work in this section shall include but not be limited to the following:
 - 1. Excavation.
 - 2. Test rolling.
 - 3. Filling and compacting.
 - 4. Backfilling around structures.
 - 5. Disposal of surplus materials.
 - 6. Finish grading.

1.2 REFERENCE STANDARDS

- A. American Society for Testing and Materials (ASTM)
 - 1. D4318 Test Method for Liquid Limit, Plastic Limit, and Plasticity Index of Soils.
 - 2. D1140 Test for Amount of Material in Soils Finer than the No. 200 Sieve
 - 3. D1556 Test for Density of Soil in Place by the Sand-Cone Method
 - 4. D1557 Test Methods for Moisture-Density Relations of Soils and Soil-Aggregate Mixtures Using 10-Lb (4.54 kg) Rammer and 18 in. (457 mm) Drop
 - 5. D2216 Laboratory Determination of Water (Moisture) Content of Soil, Rock, and Soil-Aggregate Mixtures
 - 6. D2922 Test for Density of Soil and Soil-Aggregate in Place by Nuclear Methods (Shallow Depth)
 - 7. D3017 Test for Moisture Content of Soil and Soil-Aggregate by Nuclear Method (Shallow Depth)

1.3 SUBMITTALS

- A. Submit the following in accordance with Section 01 33 00, Submittals:
 - 1. Two (2) copies of testing data of laboratory tests to the owner's representative if material is brought from off site.

1.4 DENSITY TESTING

- A. The Engineer will provide an independent testing laboratory to provide testing services.
- B. Anticipated testing schedule as follows:

Project 19-06B Lawrence Drive Sidewalk Scheuring Road to Grant Street

<u>Fill Utilized For:</u>	Number of Acceptable Tests for Each Class or Fill:
Embankments, dikes or berms	1 test per 600 cubic yards
Structural or controlled fills	1 test per 1,500 square feet, minimum of 1 test per lift
Trench backfill under paved or	1 test per 100 feet of trench or any portion thereof, in the
surfaced areas greater than 15' depth	lower 1/4, each middle 1/4, and upper 1/4 of backfill
Trench backfill under paved or	1 test per 100 feet of trench or any portion thereof, in the
surfaced areas less than 15' depth	lower 1/3, middle 1/3, and upper 1/3 of backfill
Lateral trench backfill	1 test per 100 feet of trench with a minimum of 1 test
	location per trench in the lower 1/3, middle 1/3, and upper
	1/3.
Non-structural fills	1 test per 2,000 cubic yards

PART 2 – PRODUCTS

2.1 SOIL MATERIALS

- A. Soil used for borrow, fill, and backfilling shall meet the requirements of soil class as called for on plans or in specifications.
- B. As a minimum, all soil shall meet the requirements of Soil Class G-1.
- C. All soil classes shall be as per Section 31 05 10, Soils and Aggregates for Earthwork.

PART 3 – EXECUTION

3.1 EXCAVATION

- A. Excavation to Correct Grade
 - 1. Excavate site of structures and pavements as follows:
 - a. To elevation shown on the plans.
 - b. To such additional width as necessary for erection and removal of forms, shoring or sheeting, and finishing of walls.
 - 2. Excavation of unsuitable materials.
 - a. Excavate unsuitable soil materials under a proposed structure.
 - b. Excavation shall extend lateral a minimum of 5 feet beyond the building limits plus 1 foot for each foot of cut below the foundation.
 - c. Notify the Owner's project representative prior to proceeding with their removal of unsuitable material.
- B. Borrow Excavation
 - 1. Clear site in accordance with Section, 31 10 00, Site Clearing.
 - 2. Strip and stockpile topsoil.
 - 3. Excavate, haul, place, and compact borrow soil material.
 - 4. Regrade borrow areas as shown on the plans or in an acceptable manner to facilitate proper site drainage.
 - 5. Replace stockpiled topsoil.
 - 6. Surplus topsoil may be utilized in borrow area regarding.

- 7. Seed and mulch in accordance with Section 32 92 00, Turf and Grasses.
- C. Excavation Precautions
 - 1. Excavation slope stability.
 - a. Maintain excavation slope to ensure a stable excavation and prevent caving.
 - b. Provide and erect all timber work, shoring, sheeting, bracing, etc. necessary to prevent caving and displacement of adjacent property.
 - 1) Shoring shall be placed so as not to interfere with building work.
 - 2) Shoring shall be independent of footings.
 - 2. Underpinning existing structures.
 - a. Underpin as necessary to protect existing structures and foundations.
 - b. Furnish all material, labor, and equipment necessary to complete underpinning operations.
 - 3. Dewatering of excavations.
 - a. Contractor shall provide and maintain all equipment necessary to keep excavated areas free of all groundwater, surface water, or precipitation.
 - b. Soil which becomes soft, yielding, or loses support due to inadequate dewatering efforts shall be dealt with as follows:
 - 1) Excavate disturbed soil materials for their entire depth.
 - 2) Replace excavated materials with an approved fill material.
 - 4. Protect excavation from freezing.
 - a. Take precautions necessary to prevent frost from entering subgrade soils.
 - b. If subgrade becomes frozen, remove snow, ice, and frozen soil prior to placement of additional fill or finish surfacings.

3.2 FILLING AND COMPACTING

- A. Layer thickness for fill soil shall be as follows:
 - 1. Layer thickness shall be dependent on the soil classification type, weight, and soil contact pressure of compaction equipment being used.
 - 2. Layer thickness shall not exceed 8 inches.
- B. Compaction
 - 1. Compaction method for fill soils shall be appropriate for soil material being compacted and provide sufficient soil contact pressure to thoroughly compact entire lift thickness.
- C. Proper soil moisture contents for compaction shall be maintained in all soils.
 - 1. Optimum moisture content as determined by Modified (ASTM D1557) Proctor shall be used to determine acceptance moisture contents for soil compaction.
 - 2. Contractor shall scarify and compact existing ground prior to placing fill material.
- D. Compaction requirements for all fill soils unless specified elsewhere shall be as follows:
- <u>Class 1</u> -Fills supporting structures.
 - Subgrade under pavements or floors.
 - Backfill under piping and conduits.

Project 19-06B Lawrence Drive Sidewalk Scheuring Road to Grant Street

<u>Class 2</u>- Fills which do not support structures.

COMPACTION REQUIREMENTS FOR VARIOUS SOIL CLASSES

	Required Compaction (%) of						
	Modified Proctor Density						
Soil Class	Class 1	Class 2					
B-3 through B-4	95	90					
C-1 through C-6	95	90					
D-1 through D-3, and G-1 and G-2	95	90					
E-1	95	90					

3.3 TEST ROLLING

- A. The following testing services shall be provided:
 - 1. The subgrade condition and elevation shall be checked by the Engineer prior to placement of fill material. The subgrade will be proof rolled using a tandem axle dump truck fully loaded with fill material to the maximum legal weight limit. The fill condition and elevation shall be checked by the Engineer prior to placement of subsequent courses.
- B. Treat areas showing yielding or rutting under test rolling as follows:
 - 1. Replace and/or recompact as necessary to stabilize the area.
 - 2. Retest soil areas replaced or recompacted.

3.4 BACKFILLING AROUND STRUCTURES

- A. Do not backfill any foundation, wall, or structure prior to inspection by the Engineer.
- B. Backfilling under pipes or conduits in areas excavated due to construction.
 - 1. Contractor shall furnish and compact Soil Class A-7 under all piping or conduits.
 - a. Compact fill shall extend from undisturbed earth to grade.
 - b. Place and compact fill in all areas disturbed by construction.

3.5 DISPOSAL OF SURPLUS MATERIALS

A. The Owner shall have prior claim to all surplus excavated material. If such claim is exercised by the Owner, the material shall be deposited at such points as may be directed by the Engineer at the expense of the Contractor, the haul not to exceed two (2) miles. If Owner does not desire to claim surplus excavated material, the Contractor shall be totally responsible for obtaining a disposal site. No material shall be disposed of in a floodplain, wetland or waterway.

After delivery to any designated location, such material shall be leveled off by the Contractor.

Project 19-06B Lawrence Drive Sidewalk Scheuring Road to Grant Street

3.6 FINISH GRADING

- A. Grade, trim, and shape subgrade to required grade and section.
 - 1. Adjust slopes by grading so that transition is smooth and gradual.
 - 2. The crests of cut banks shall be rounded and shaped.
 - 3. Washouts and ruts shall be refilled, regarded, and properly compacted.
 - 4. Remove all stones 3 inches or larger from grading limits.
- B. Vertical Grading Tolerances
 - 1. Rough grading tolerance.
 - a. Areas to be topsoiled rough grade to within 0.2 foot of finish grades.
 - 2. Areas having paved surfaces (i.e., concrete, asphalt, etc.).
 - a. Maximum allowable variation from correct profile and section shall not be more than ¹/₄-inch in 10 feet.

SECTION 32 32 19

UNIT MASONRY RETAINING WALLS

PART 1 – GENERAL

1.1 SUMMARY

- A. Section includes:
 - 1. Precast concrete masonry block
 - 2. Placing and backfilling Concrete Block Retaining Wall

1.2 **REFERENCES**

- A. American Society for Testing Materials (ASTM) C 139 as revised in Section 519.2 of the WisDOT Standard Specification for Highway and Structure Construction, Latest Edition.
- B. WisDOT Standard Specification for Highway and Structure Construction, Latest Edition.

1.3 SUBMITTALS

- A. Provide producer's certificate for each product stating that the products were manufactured in accordance with the reference standards with test results and the date of tests.
- B. Certificates
 - 1. Provide producer's certification that the supplied materials meet the applicable specification requirements.

PART 2 – PRODUCTS

2.1 MATERIALS

- A. Block Masonry Units
 - 1. The exposed face of the precast blocks shall have a "split-face" texture as to look similar to natural split rock. Provide a minimum of three earth-tone color selections for approval by the City of De Pere. The precast units shall be a manufactured system suitable for applications shown in the plans.
 - Proprietary wall systems may be used for this work but must conform to the specifications and be pre-approved by the department's Bureau of Structures, Structures Development Section. WisDOT maintains a list of pre-approved systems of retaining walls. To be eligible to use on this project, a system must have been pre-approved and added to the list prior to the bid opening date.

PART 3 – EXECUTION

3.1 PLACING AND FINISHING RETAINING WALL

A. Construct and precast block retaining wall at the location, grade, and dimensions shown on the plan and in accordance with the manufacturer's specifications. Restore the surrounding area above and below the retaining wall to meet the finished detains on the plan after construction of the retaining wall.

SECTION 33 11 00.1 SP

WATER DISTRIBUTION SYSTEMS – SPECIAL

PART 1 – GENERAL

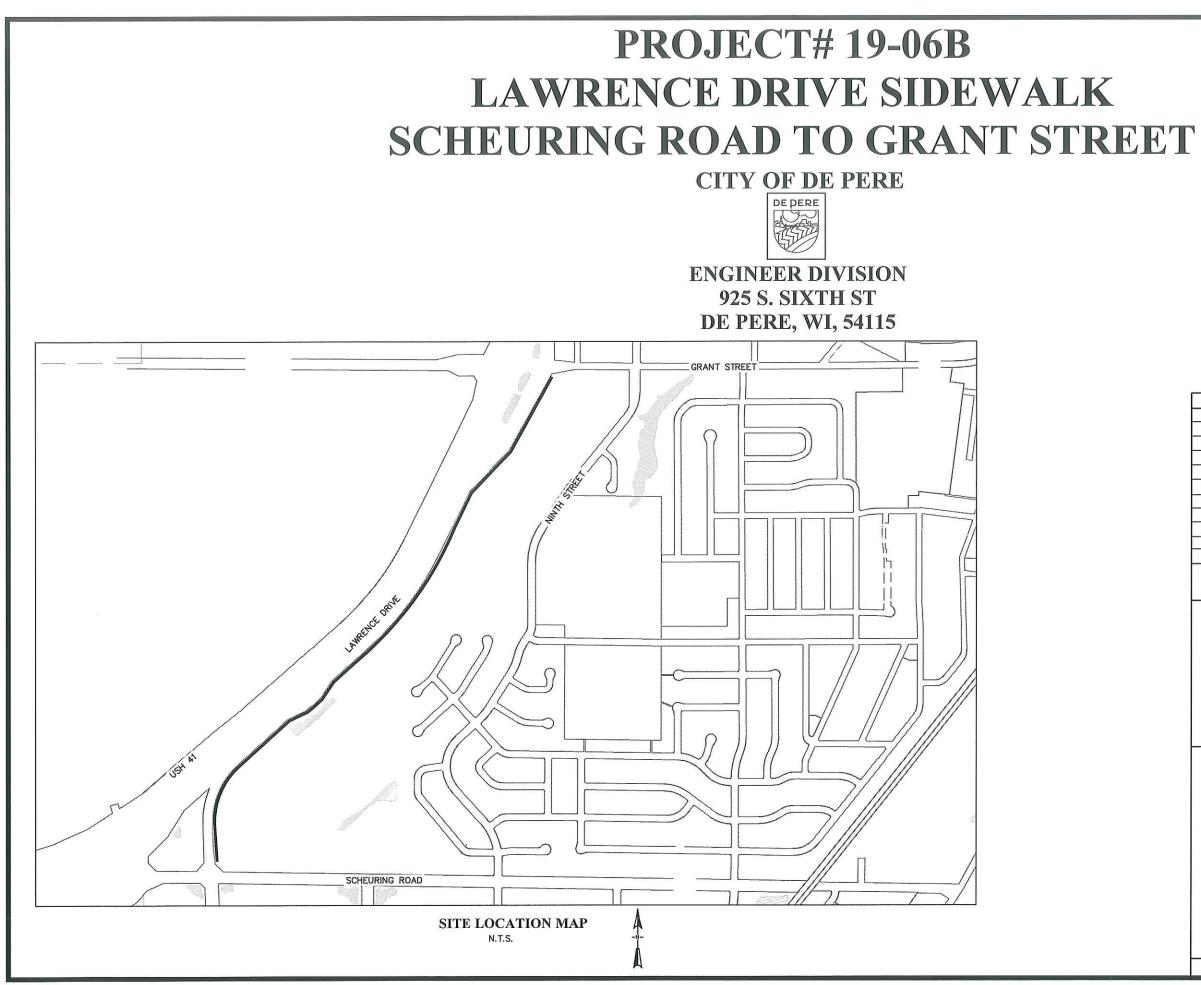
1.1 SUMMARY

- A. Section includes:
 - 1. Modifications to the City of De Pere 2019 Standard Specifications to update hydrant cap and marker colors.

PART 2 – PRODUCTS

2.1 FIRE HYDRANTS

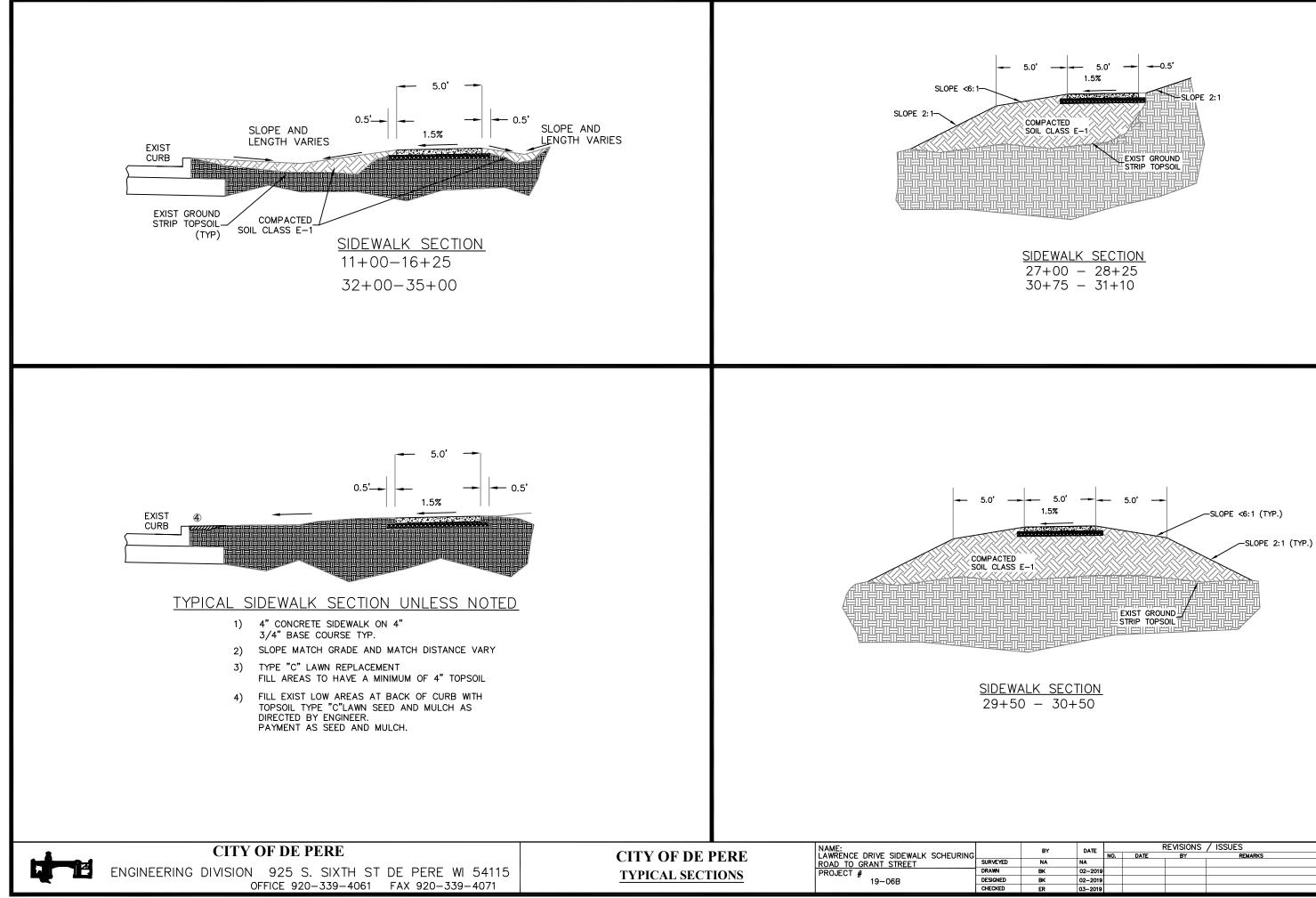
- A. The caps on the hydrant shall be painted per NFPA Standard 291, based on available fire flows as determined by the Engineer and shown on the plans.
 - 1. Class AA M4137 Hydrant National Blue Rated capacity of 1500 gpm or greater
 - 2. Class A Green Rated capacity of 1000-1499 gpm
 - 3. Class B Orange Rated capacity of 500-999 gpm
 - 4. Class C Red Rated capacity of less than 500 gpm
- B. Hydrant markers will consist of a five (5) foot long 3/8 inch diameter fiberglass shaft with chrome plated carbon steel spring mount for flexibility. The shaft will have alternating six (6) inch wide hydrant cap color and white reflective striping.



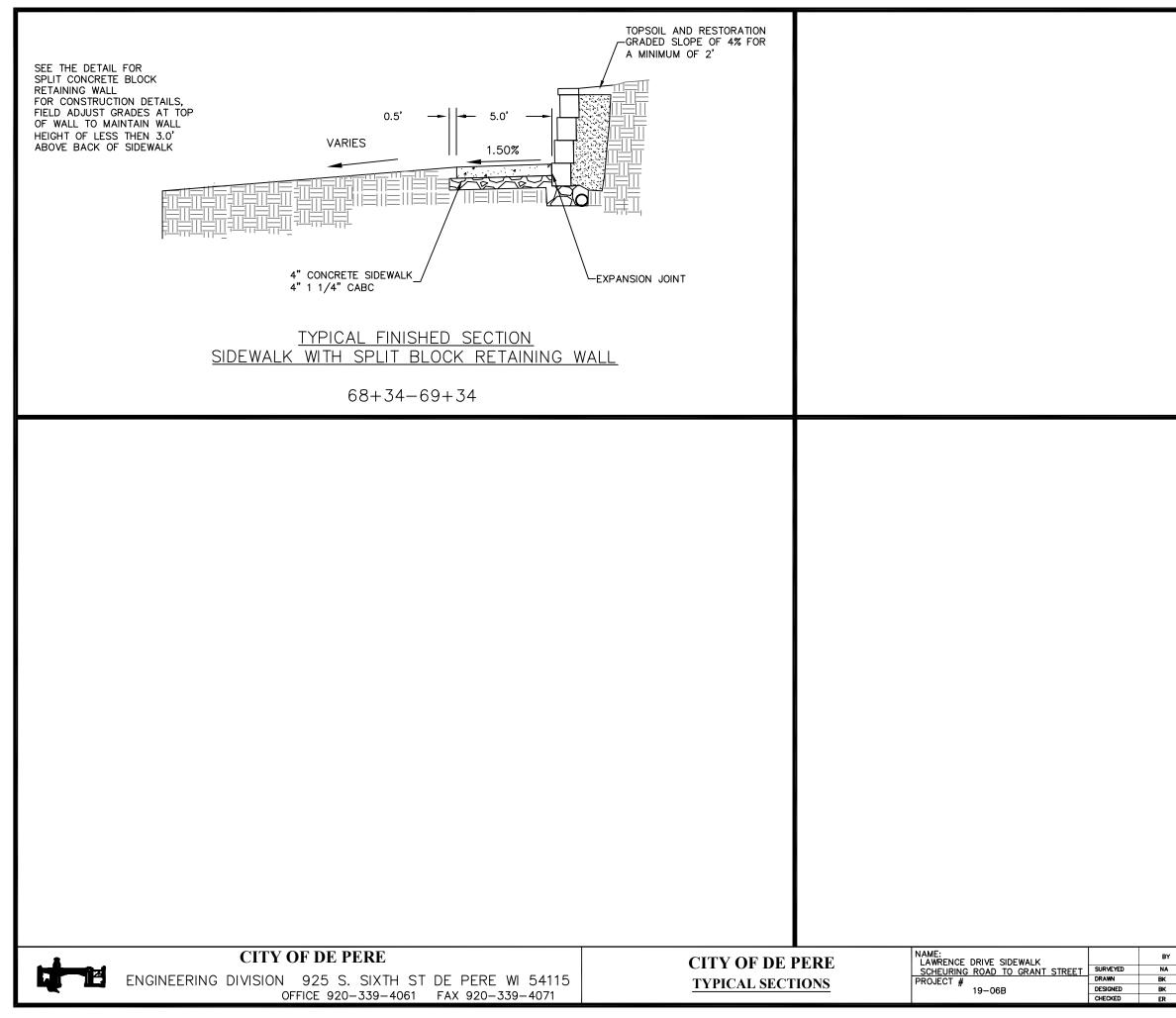
DESCRIPTION SHEET NO. G001 TITLE SHEET G002 STANDARD ABBREVIATION & SYMBOLS G003 TYPICAL SECTIONS C101 - C112 LAWRENCE DRIVE SIDEWALK PLAN AND PROFILE SHEETS C301 - C324 CROSS SECTIONS C401 - C406 SITE EROSION CONTROL PLAN C407- 408 TRAFFIC CONTROL PLAN C501 - 503 PROJECT DETAILS C504 EROSION CONTROL DETAILS C505-C508 TRAFFIC CONTROL DETAILS C509 CURB RAMPS DETAILS **CITY OF DE PERE BOARD OF PUBLIC WORKS** DATE CITY ENGINEER CITY ADMINISTRATOR STAMPS: SCONSIA ERIC P. RAKERS E-30929 SREEN BA PAGE GOO1

	LIST OF STANDARD	ABBRE	VIATIONS	MAPPING & TOP	POGRAPI	HY SYMBOL(OGY MAPPING & TOPO	GRAPHY SYMBOLOGY
ADT	AVERAGE DAILY TRAFFIC			DESCRIPTION	SY	YMBOL	DESCRIPTION	SYMBOL
AGGR	AGGREGATE AHEAD	N NB	NORTH NORTHBOUND	BENCHMARK	EXISTING	PROPOSED	PI	LAN
ASPH B/B	ASPHALT BACK TO BACK	NC NE	NORMAL CROWN NORTHEAST	BUSH	•			(SIZE AND MATERIAL)
BARR BC	BACK 10 BACK BARRICADE BACK OF CURB	NO NTS	NUMBER NOT TO SCALE	CATCH BASIN	⊞		EXISTING SANITARY SEWER LINE	San 100'-8" PVC SAN
BC BK BL	BACK OF CORB BACK BASELINE	NW	NORTHWEST OL	CABLE TV BOX	СТУ		PROPOSED SANITARY SEWER LINE	San
BLDG BM	BASELINE BUILDING BENCHMARK	O&C OBLIT	OIL AND CHIP OBLITERATE	CONTROL POINT	014	\triangle	EXISTING STORM SEWER LINE	(SIZE AND MATERIAL)
BOW BSMT	BACK OF SIDEWALK BASEMENT	OD PC	OUTSIDE DIAMETER POINT OF CURVATURE	ELECTRICAL BOX	E			100'-8" PVC STM
C C C&G	CUT CURB AND GUTTER	PCC PCC	POINT OF COMPOUND CURVE PORTLAND CEMENT CONCRETE	EROSION CONTROL - INELT		-	PROPOSED STORM SEWER LINE	ST
c/c	CENTER TO CENTER	PED PLE	PEDESTAL PERMANENT LIMITED EASEMENT	FIELD INLET	Ш		EXISTING WATER MAIN LINE	(SIZE AND MATERIAL)
CABC CB	CRUSHED AGGREGATE BASE COURSE CATCH BASIN	PVMT PE	PAVEMENT PRIVATE ENTRANCE	GAS VALVE	GV	Ψ	PROPOSED WATER MAIN LINE	100'-8" PVC WM (TEE-BEND)
CE CI	CONSTRUCTION ENTRANCE CAST IRON PIPE	PI PJF	POINT OF INTERSECTION PRE-FORMED JOINT FILLER	HEDGE	\boxtimes			
CL CMP	CENTERLINE CORRUGATED METAL PIPE	PL POC	PROPERTY LINE POINT OF CURVE	HYDRANT	1	~	EXISTING ELECTRICAL LINE	E
CNTY CO	COUNTY CLEANOUT	POC POT PP	POINT ON TANGENT	IRON PIPE	*		EXISTING GAS MAIN LINE	G
CONC CONSTR		PRC	POLYETHYLENE POINT OF REVERSE CURVATURE	LIGHTPOLE	0	0	EXISTING TELEPHONE LINE	т
CONSTR JT CP	CONSTRUCTION JOINT CONTROL POINT	PROJ PROP	PROJECT PROPOSED		¢			
CTH CTRL JT	COUNTY TRUNK HIGHWAY CONTROL JOINT	PSI PT	POUND PER SQUARE INCH POINT OF TANGENCY		MB		EXISTING CABLE TV LINE	TV
CTV CY	CABLE TV CUBIC YARD	PVC R	POLYVINYL CHLORIDE RANGE OR RADIUS		©	-	EXISTING SANITARY LATERAL	San
D DIA	DEPTH DIAMETER	RCP REBAR	REINFORCED CONCRETE PIPE REINFORCEMENT BAR	MANHOLE SANITARY	S	S	EXISTING WATER SERVICE	W
DI DISCH	DUCTILE IRON PIPE DISCHARGE	REL REM	RELOCATE REMAINING	MANHOLE STORM	T	S		
DW E	DRIVEWAY EAST (SEE ELEC BELOW)	REQD RL	REQUIRED REFERENCE LINE	MONTORING WELL	MW		RIGHT OF WAY	ROW
EA EB	EACH EASTBOUND	ROW RP	RIGHT OF WAY REFERENCE POINT	POWER POLE	J.		PROPERTY LINE	PL
EBS ECS	EXCAVATION BELOW SUBGRADE EXTERNAL CHIMNEY SEAL	RR RT	RAILROAD RIGHT	SIGN BASE	*		EASEMENT LINE	ESM
EL ELEC	ELEVATION ELECTRIC (E WHEN USED IN LINE STYLE)	RW S	RETAINING WALL SOUTH	SIGN	-			
EMB ENTR	EMBANKMENT ENTRANCE	SALV SAN	SALVAGE SANITARY	SIGNAL HEAD, TRAFFIC SIGNAL STANDARD, PEDESTAL BASE	€ -0	←	SILT FENCE EROSION CONTROL	
EP EW	EDGE OF PAVEMENT ENDWALL	SB SDWK	SOUTHBOUND SIDEWALK	SIGNAL HEAD, TRAFFIC SIGNAL	_ _O	(××) ▼	EXISTING FIBER OPTIC	615)
EXC EXIST	EXCAVATION EXISTING	SE SF	SOUTHEAST SQUARE FEET	POLE, TRANSFORMER BASE	~~		EXISTING MAJOR CONTOUR	<u> </u>
F	FILL	SHLDR SY	SHOULDER SQUARE YARD	STUMP	23		EXISTING MINOR CONTOUR	615
F/F FDN	FACE TO FACE FOUNDATION	SS SSD	STORM SEWER STOPPING SIGHT DISTANCE	TELEPHONE MANHOLE	0			
FE FERT	FIELD ENTRANCE FERTILIZER	STA STD	STATION STANDARD	TELEPHONE PEDESTAL	E		PROPOSED MAJOR CONTOUR	612
FIN GR FL	FINISHED GRADE FLOWLINE	STH STM	STATE HIGHWAY TRUNK STORM	TREE			PROPOSED MINOR CONTOUR	
FO FOW	FIBER OPTIC FRONT OF SIDEWALK	STP	SEWAGE TREATMENT PLANT STRUCTURE OR STRUCTURAL	WELL	0		PR	OFILE (SIZE AND MATERIAL)
FT FTG	FOOT FOOTING	SW TAN	SOUTHWEST TANGENT	WATER SERVICE VALVE	*	*	EXISTING SANITARY SEWER LINE	
G GV	GAS GAS VALVE	T	TOWN (T WHEN USED FOR TELEPHONE LINE) TELEPHONE	BUTTERFLY WATER VALVE	\odot	\sim		100'-8" PVC SAN @ 0.40%
GW HDPE	GUY WIRE HIGH DENSITY POLYETHYLENE	TEMP	TEMPORARY TEMPORARY LIMITED EASEMENT	WATER VALVE	\otimes	\otimes	PROPOSED SANITARY SEWER LINE	
HR HSE	HANDICAP RAMP HOUSE	TLE TOC TOW	TOP OF CURB					(SIZE AND MATERIAL)
HT HYD	HEIGHT HYDRANT	TOW TRANS	TOP OF WATER TRANSITION TVDICAL	GENERAL CONSTRUC	I ION NO	IES:	EXISTING STORM SEWER LINE	
I ICS	INTERSECTION ANGLE INTERNAL CHIMNEY SEAL		TYPICAL UNDERGROUND	1. ALL ELEVATIONS ARE REFERENCED TO NA	AVD 88.			100'-8" PVC STM @ 1.0%
ID IN	INSIDE DIAMETER INCH	USH VC VEBT	US HIGHWAY VERTICAL CURVE	2. THE WORK UNDER THIS CONTRACT SHALL THE CITY OF DE PERE, CURRENT CONSTR			PROPOSED STORM SEWER LINE	
INL INTERS	INLET INTERSECTION	VERT VOL	VERTICAL VOLUME VERTICAL ROINT OF CURVATURE	THESE SPECIAL PROVISIONS AND PLANS, OF THE WISCONSIN DEPARTMENT OF TRA	AND THE LATES	ST ADDITION		(SIZE AND MATERIAL)
INV	INVERT IRON PIPE OR PIN	VPC VPI	VERTICAL POINT OF CURVATURE VERTICAL POINT OF INTERSECTION	SPECIFICATIONS FOR HIGHWAY AND STRU SPECIFICATIONS, LATEST EDITION, WHERE	CTURE CONSTRU	JCTION	EXISTING WATER MAIN LINE	<u>.</u>
.; JCT	JUNCTION LENGTH (OF CURVE)	VPRC VPT	VERTICAL POINT OF REVERSE CURVE VERTICAL POINT OF TANGENCY	SPECIFICATIONS, LATEST EDITION, WHERE				PROPOSE 8" PVC WM
	LONG CHORD OF CURVE LIGHTPOLE	W WB	WEST WESTBOUND	3. ALL EROSION CONTROL MEASURES SHALL CONSTRUCTION AND SHALL CONFIRM TO	BE IN PLACE F		PROPOSED WATER MAIN LINE	
	LIFT STATION OR LUMP SUM	WM WSO	WATERMAIN WATER SHUTOFF VALVE	OF NATURAL RESOURCES CONSTRUCTION TECHNICAL STANDARDS.	SITE EROSION (CONTROL AND		
MAINT MATL	MAINTENANCE MATERIAL	WTP WV	WATER TREATMENT PLANT WATER VALVE	4. EXISTING UTILITIES SHOWN ON THE PLANS			PATCH SYMBOLS	
MB	MAILENAL MAILBOX MANHOLE	WWTP YD	WASTE WATER TREATMENT PLANT YARD	4. EXISTING OTILITIES SHOWN ON THE PLANS CONTRACTOR SHALL BE RESPONSIBLE FO LOCATIONS AND ELEVATIONS OF ALL UTIL	R OBTAINING EX		BASE COURSE	GATE COOCCEPT
MP	MARKER POST			NOT, FROM THE OWNERS OF THE RESPECT	TIVE UTILITIES.	ALL UTILITIES	PORTLAND CEMENT CONCRETE	
				OWNERS SHALL BE NOTIFIED BY THE CON TO EXCAVATION.	NIKACIUR 72 H	UUKS PKIUK		
DEPERE	CITY OF	F DE PF	CRE				DRIVE SIDEWALK BY DATE NO. DATE	REVISIONS / ISSUES
			SIXTH ST DE PERE WI 54115	STANDARD ABBRI			ROAD - GRANT STREET SURVEYED	BY REMARKS
WE WE			339–4060 FAX 920–339–4071	AND SYMB	OLS	PROJECT #	19–06B DESIGNED DESIGNED DESIGNED	
	or r						UTEXTED	

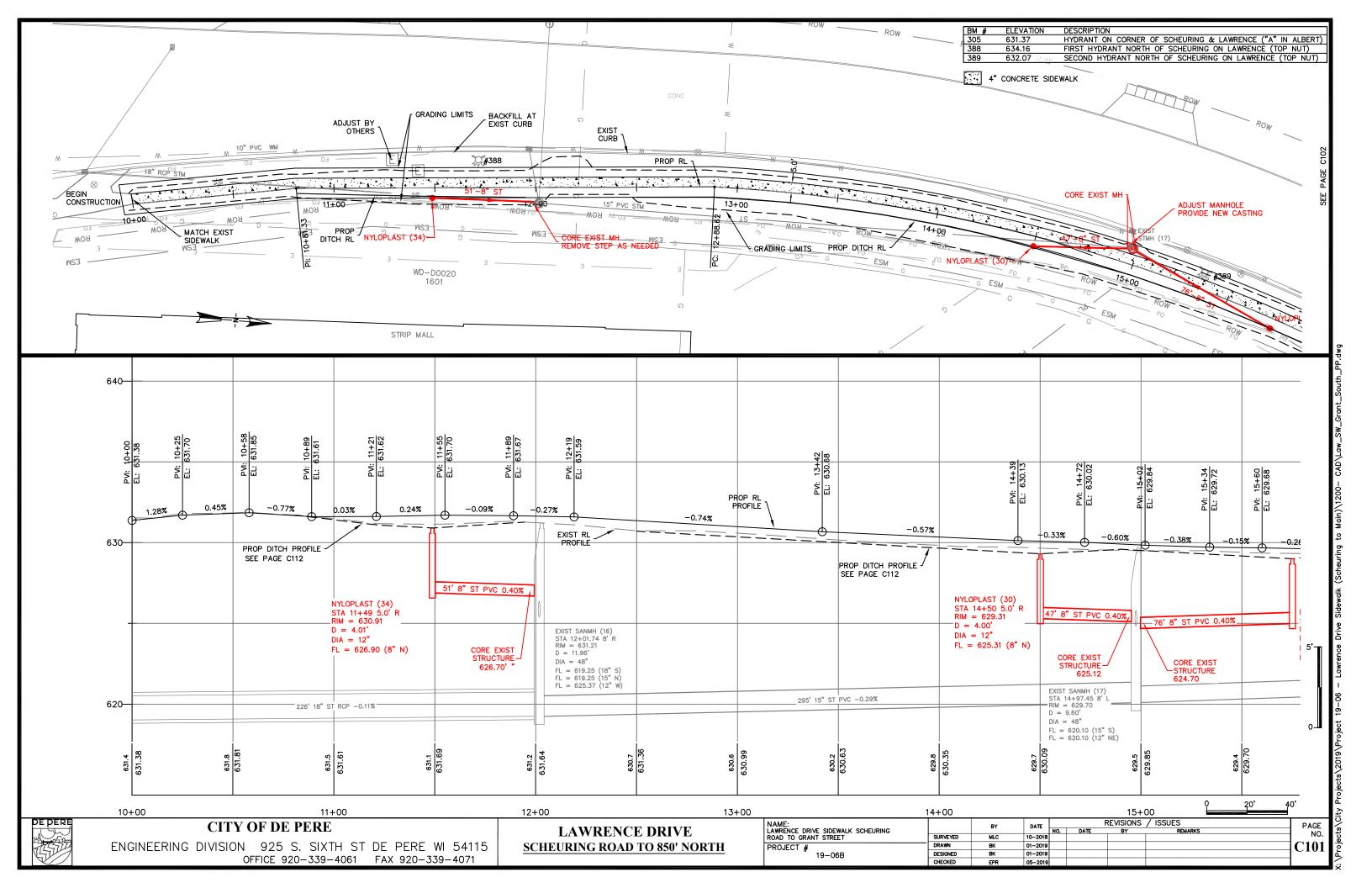
PAGE NO. G002

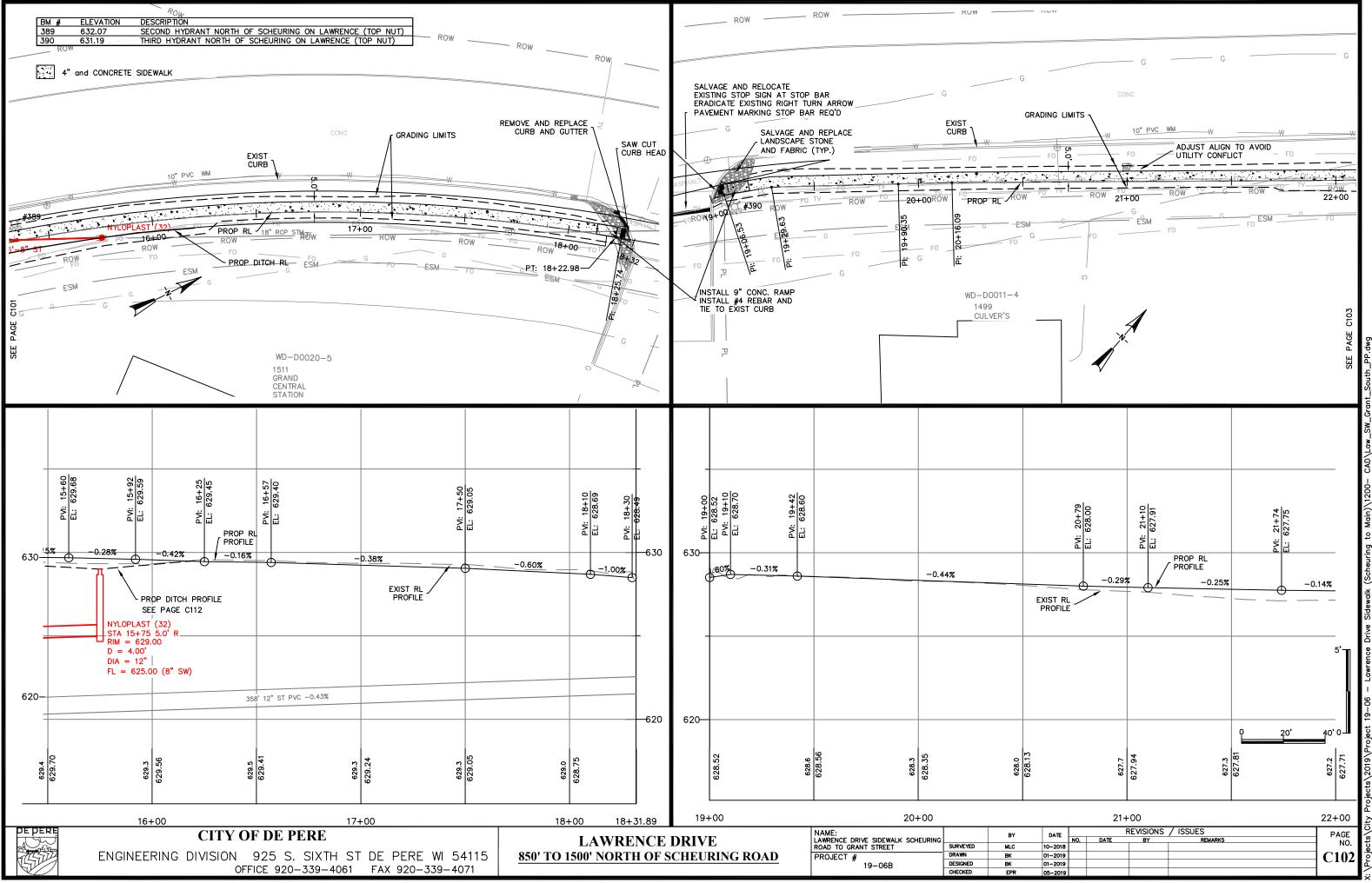


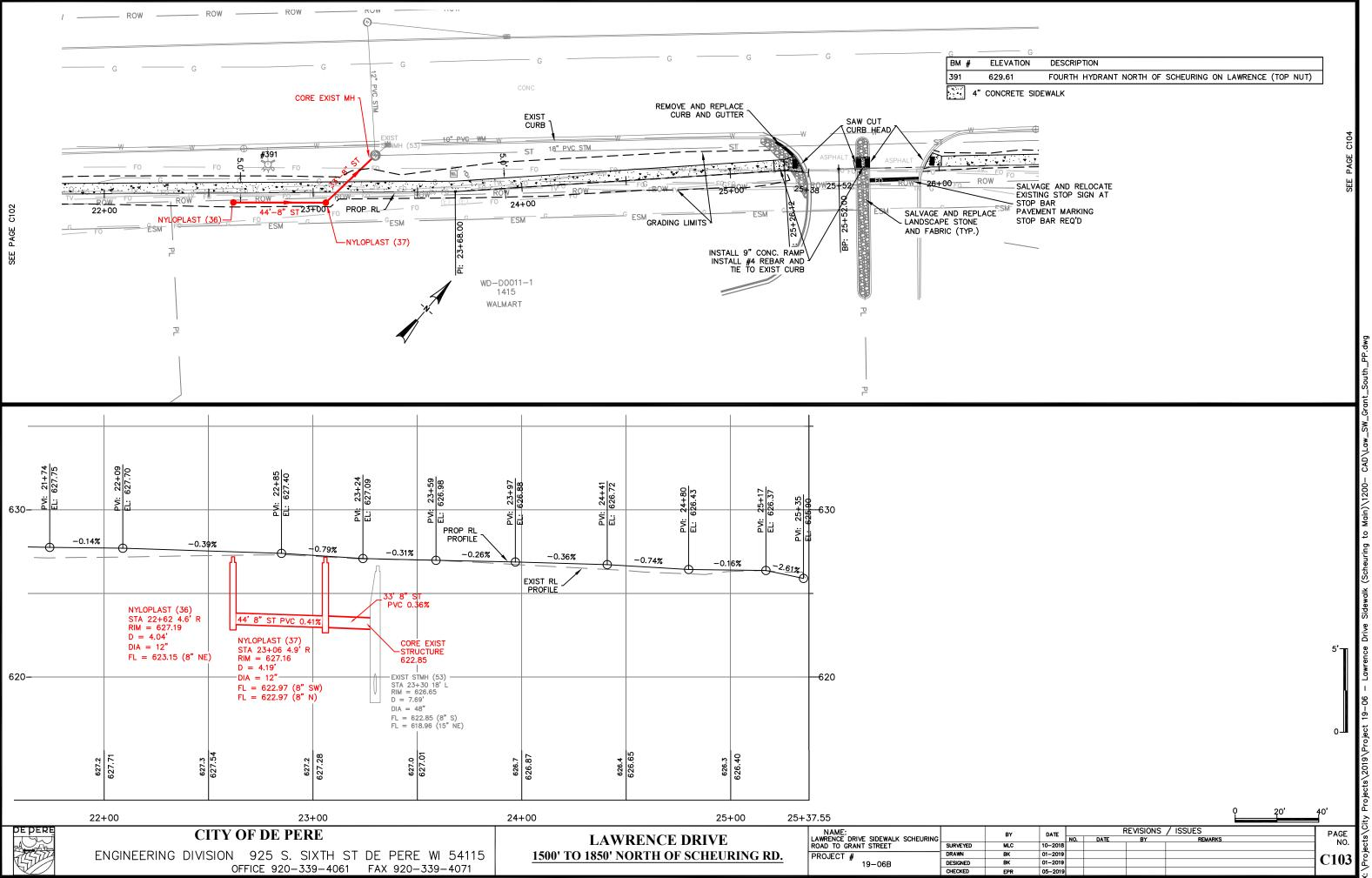
DATE		F	REVISIONS	/ ISSUES	PAGE
BALL	NO.	DATE	BY	REMARKS	
NA					NO.
02-2019					C 002
02-2019					G-003
03-2019					
	02-2019 02-2019	NO.	DATE NO. DATE NA 02-2019 02-2019 02-2019	NO. DATE BY NA 02-2019 02-2019 02-2019 02-2019 02-2019	DATE NO. DATE BY REMARKS NA



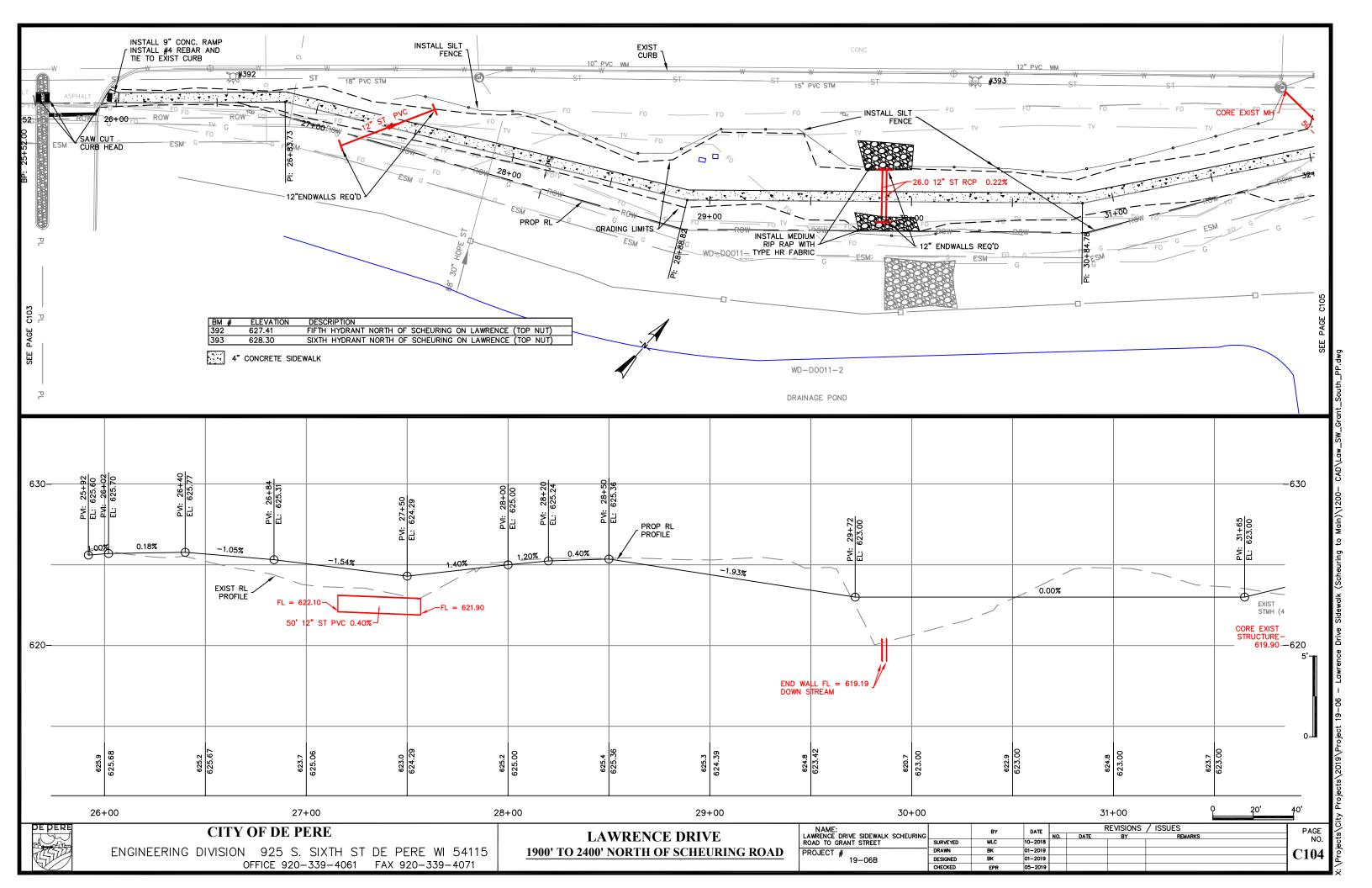
DATE			REVISIONS	/ ISSUES	PAGE
	NO.	DATE	BY	REMARKS	 NO.
NA					NO.
02-2019					C 004
02-2019					G-004
04-2019					

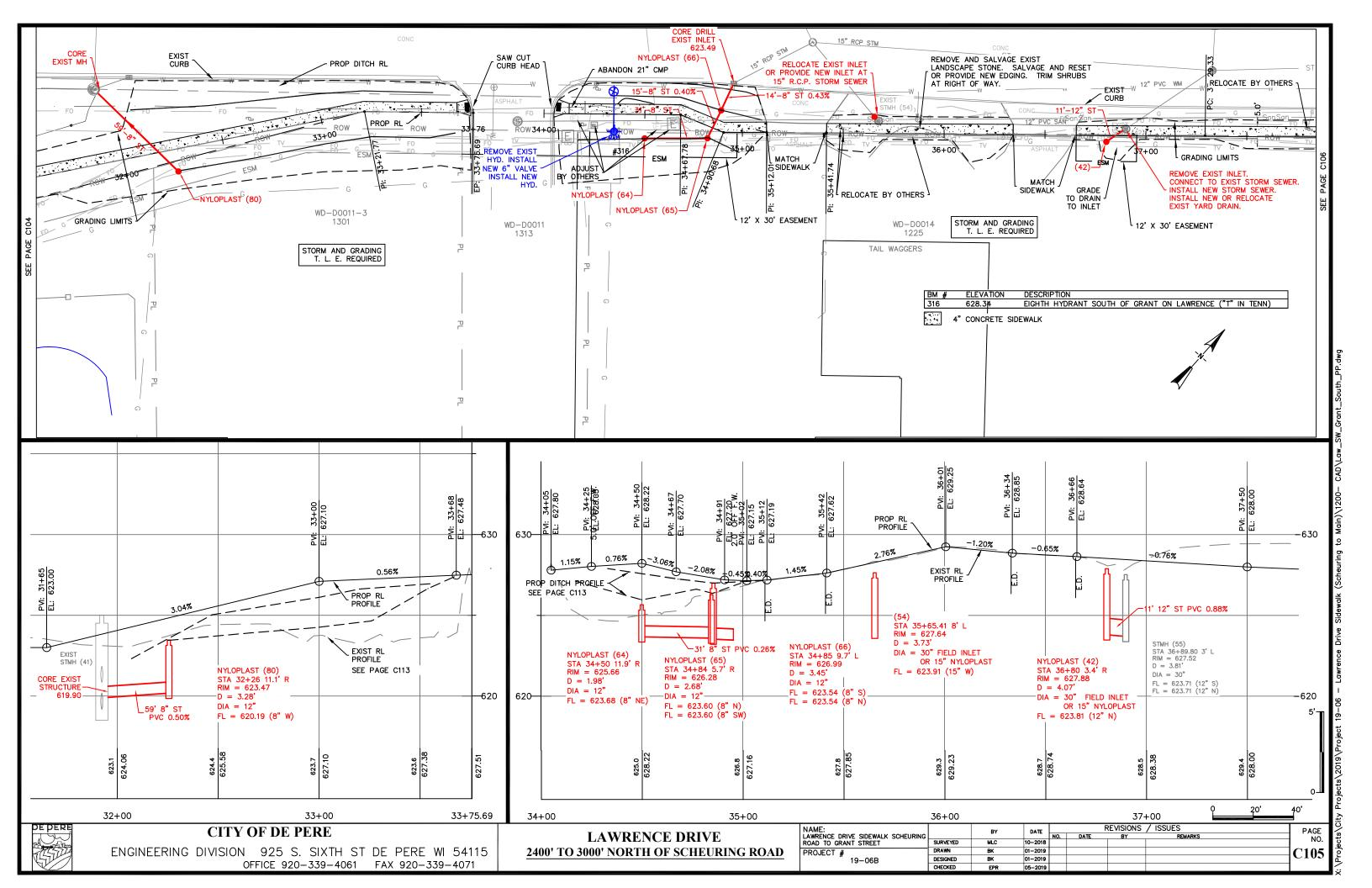


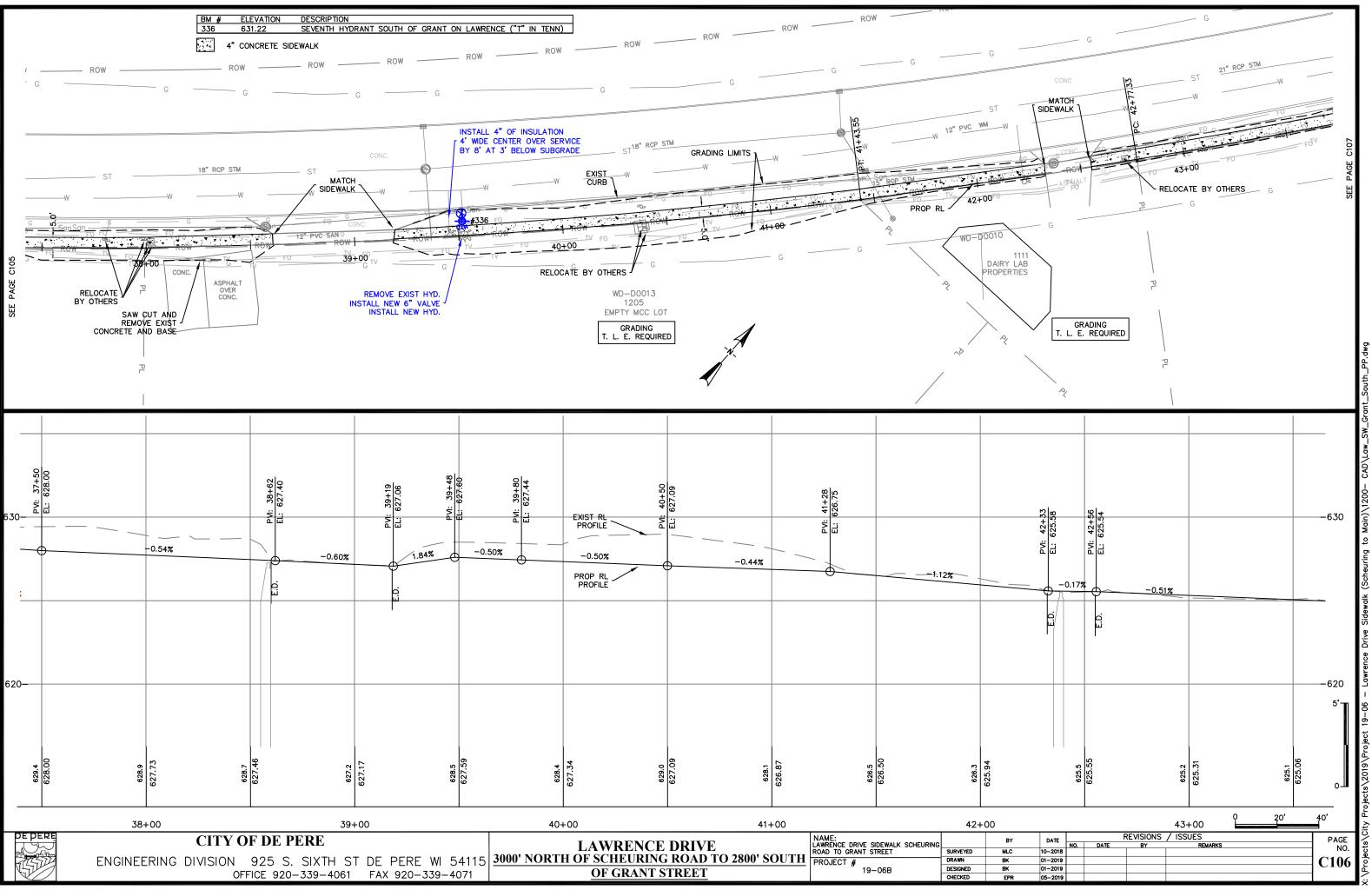


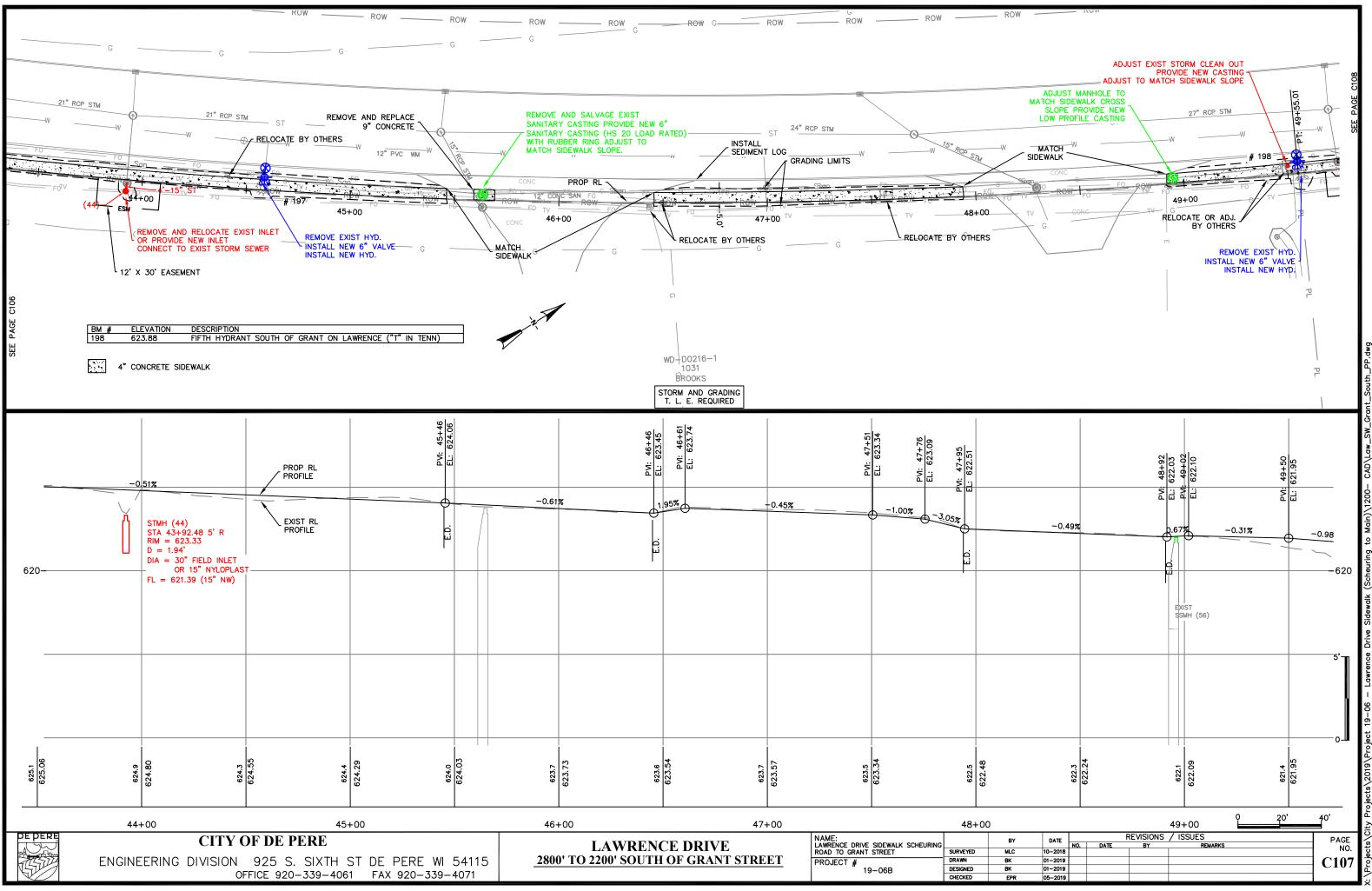


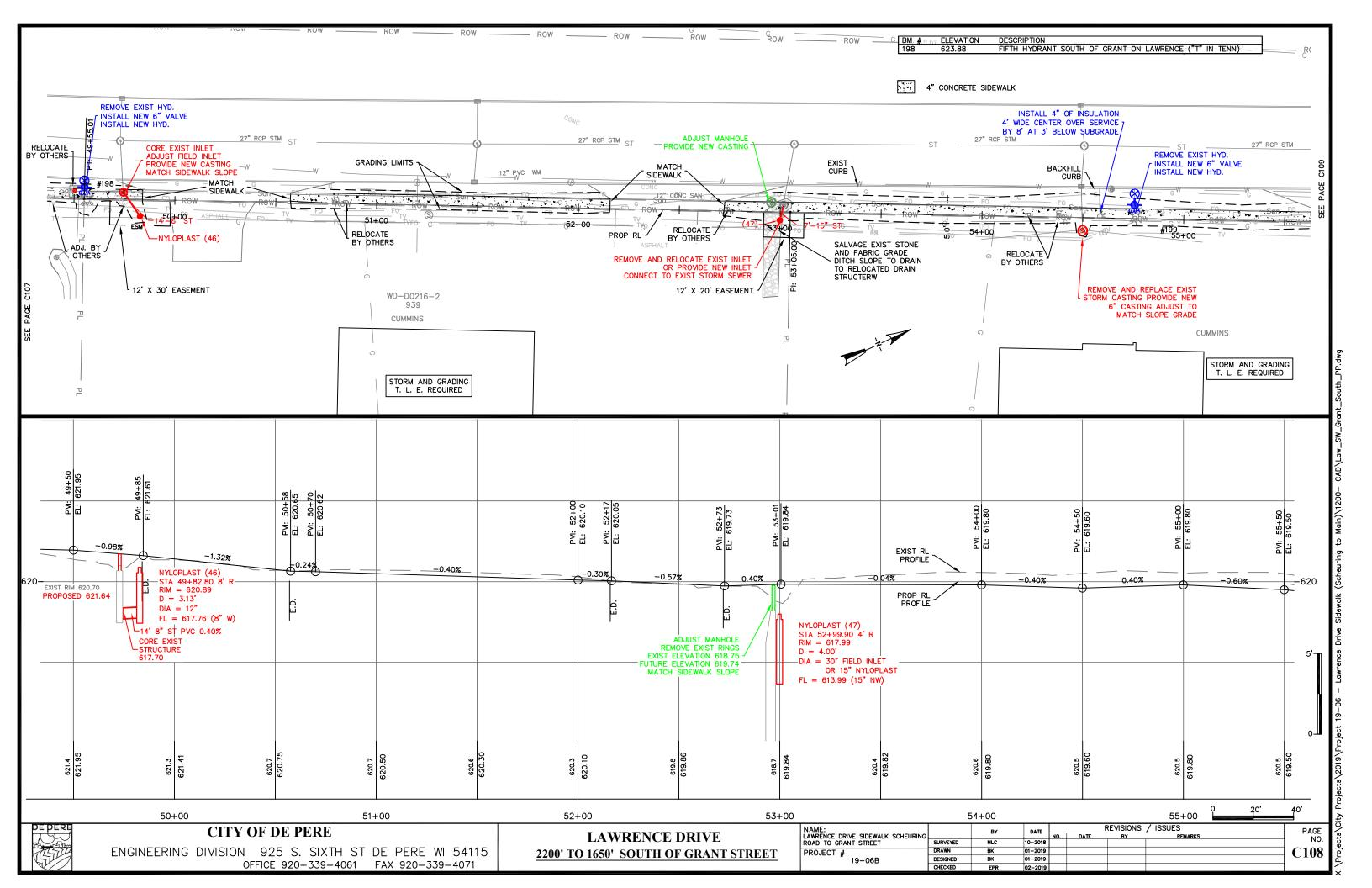
G									
ATION	DESCRIP	TION							
51	FOURTH	HYDRANT	NORTH	OF	SCHEURING	ON	LAWRENCE	(TOP	NUT)
RETE SIDE	WALK								
Ē									

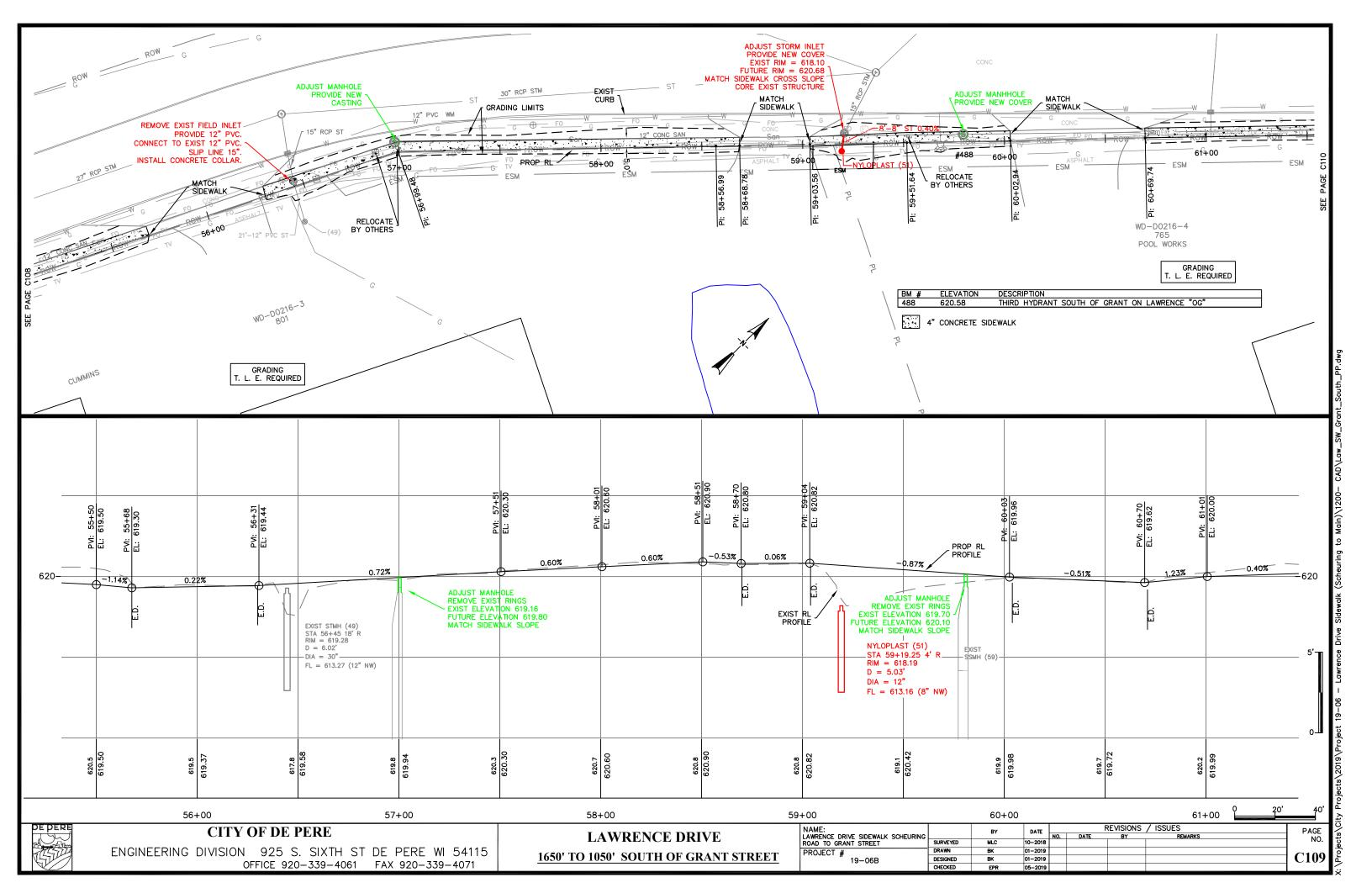


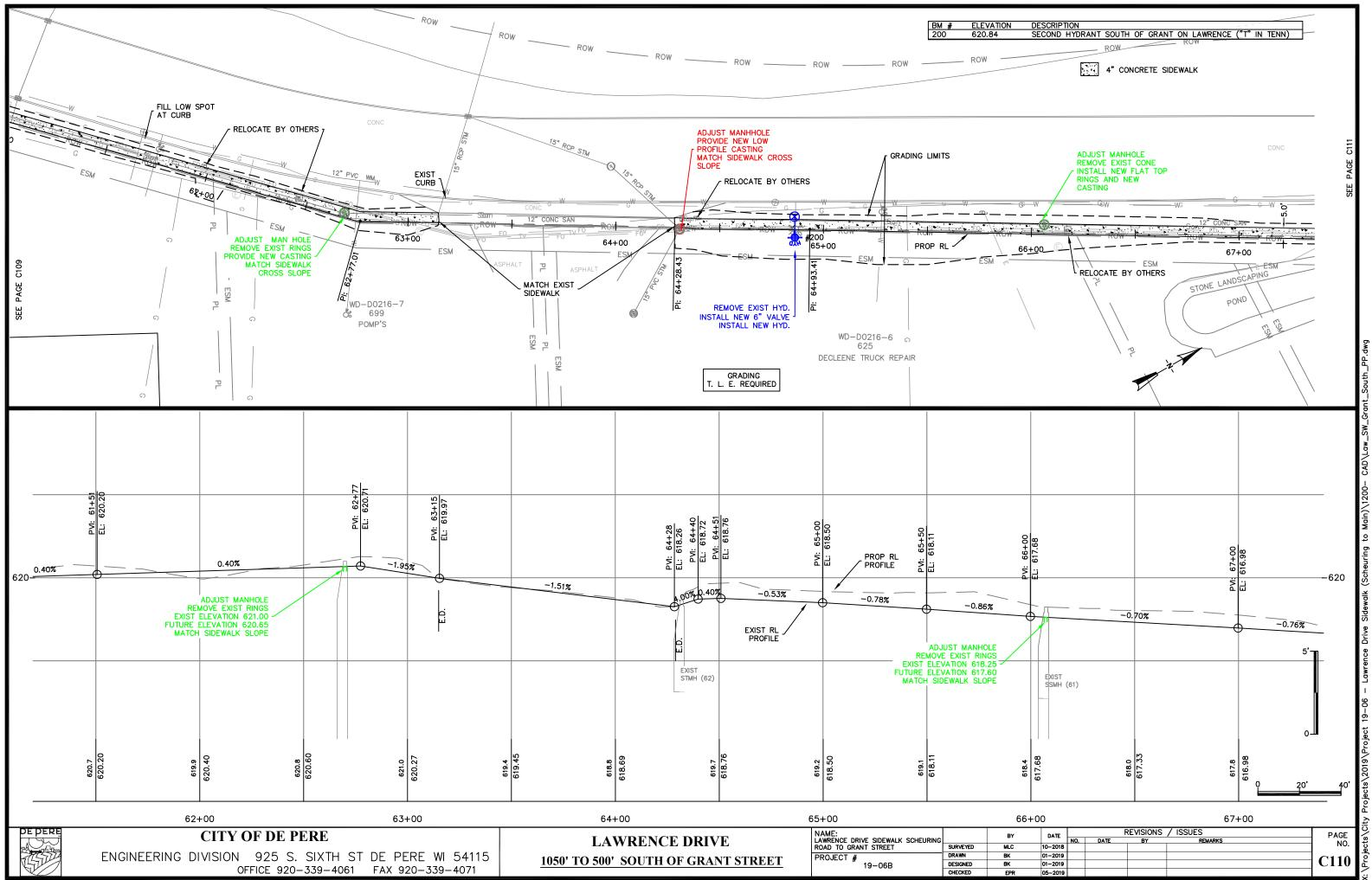


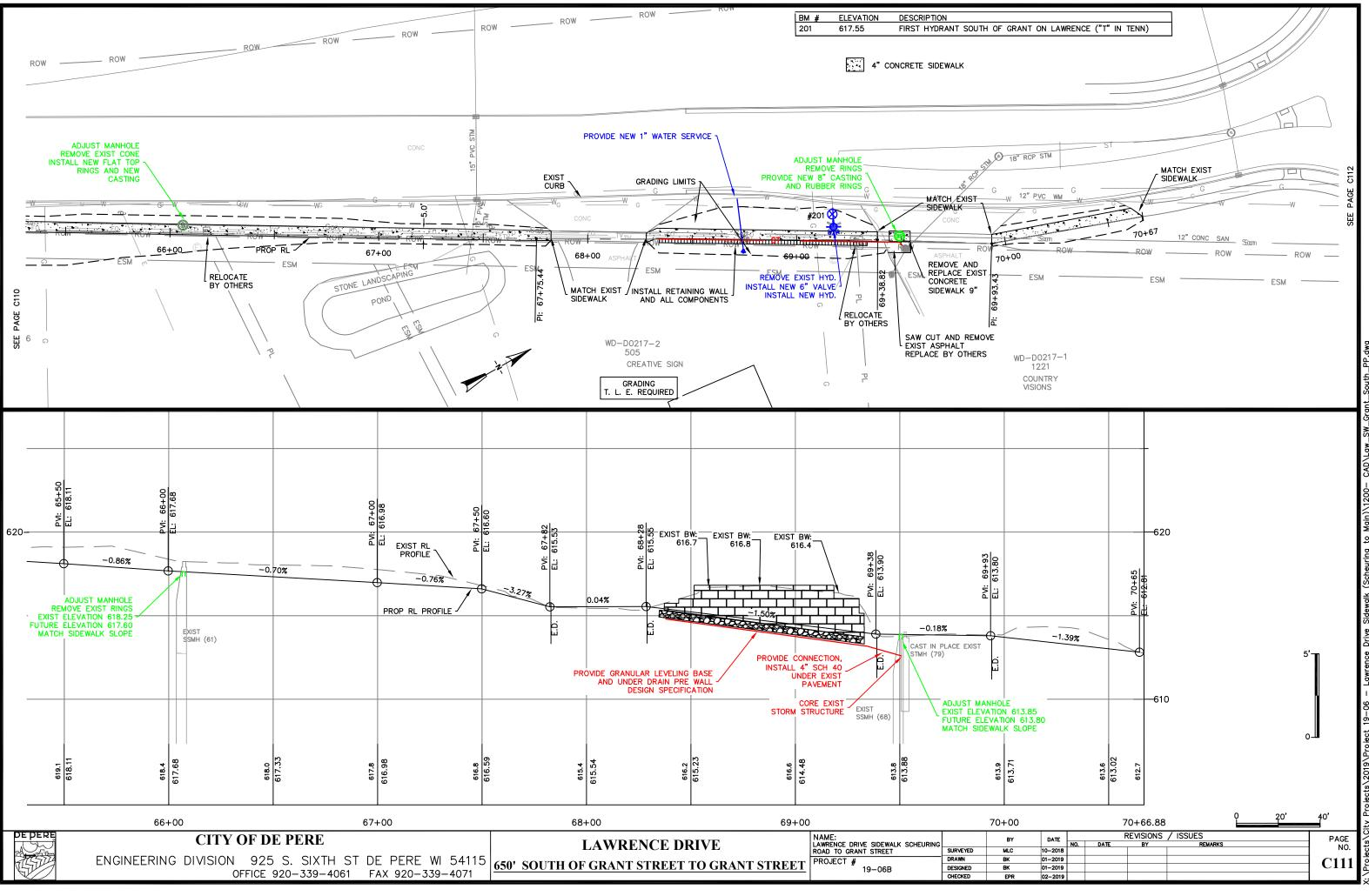


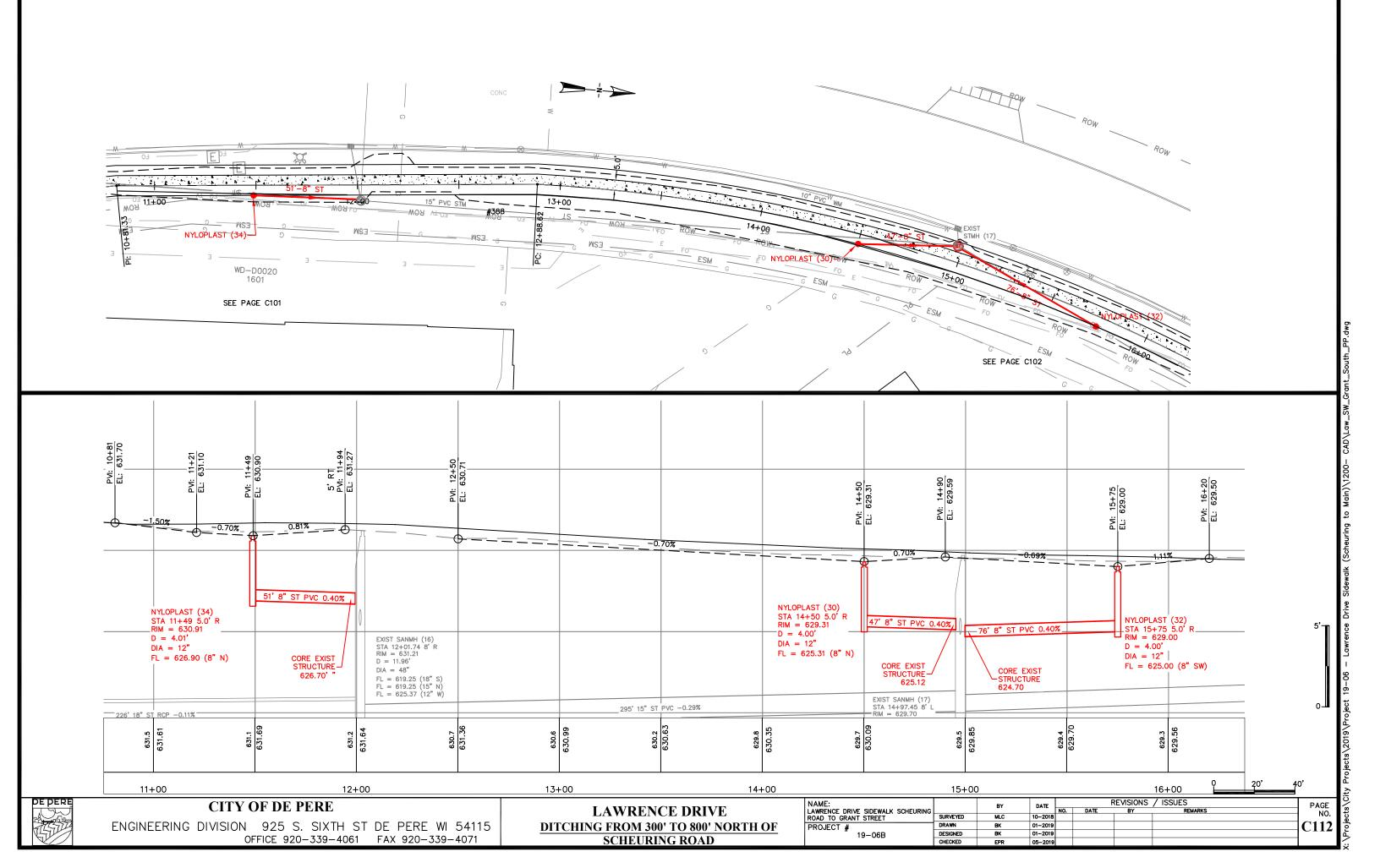


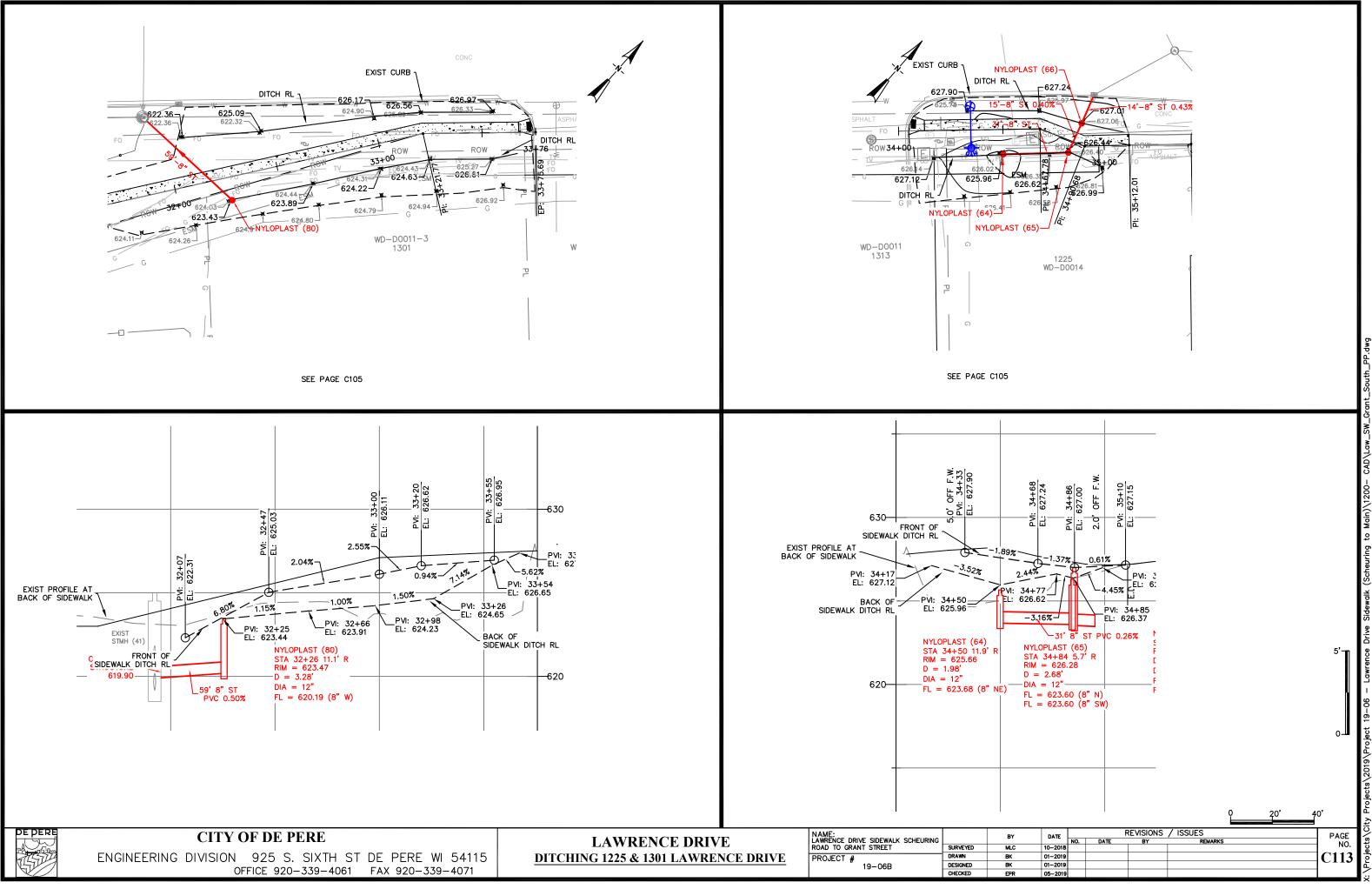


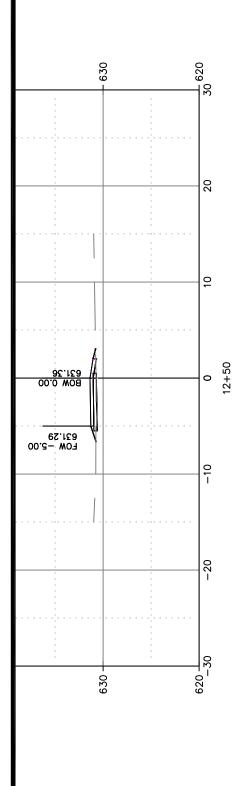


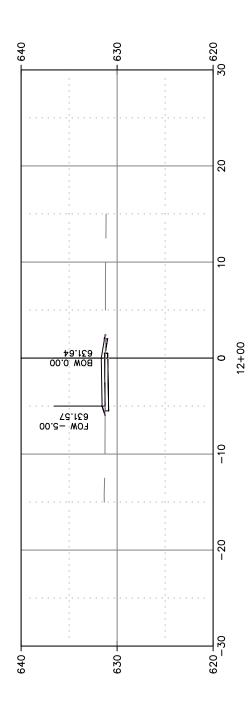


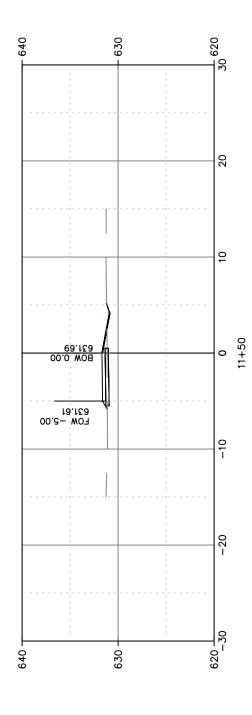


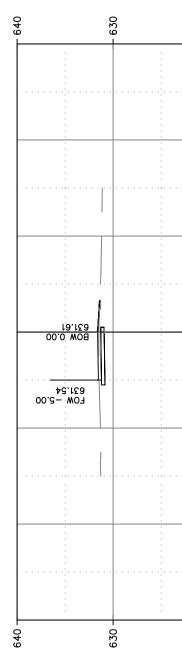




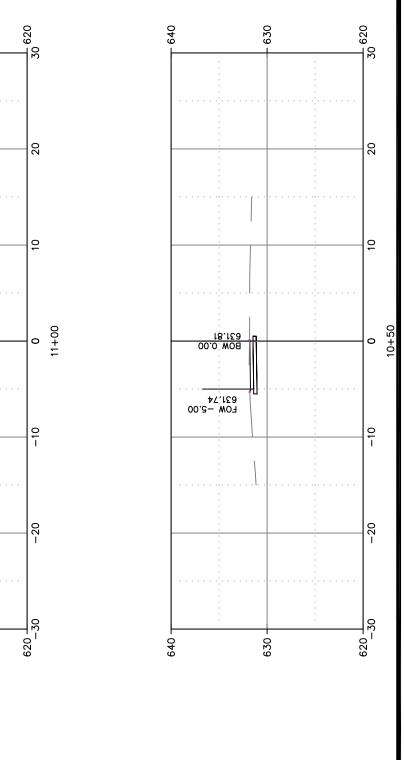


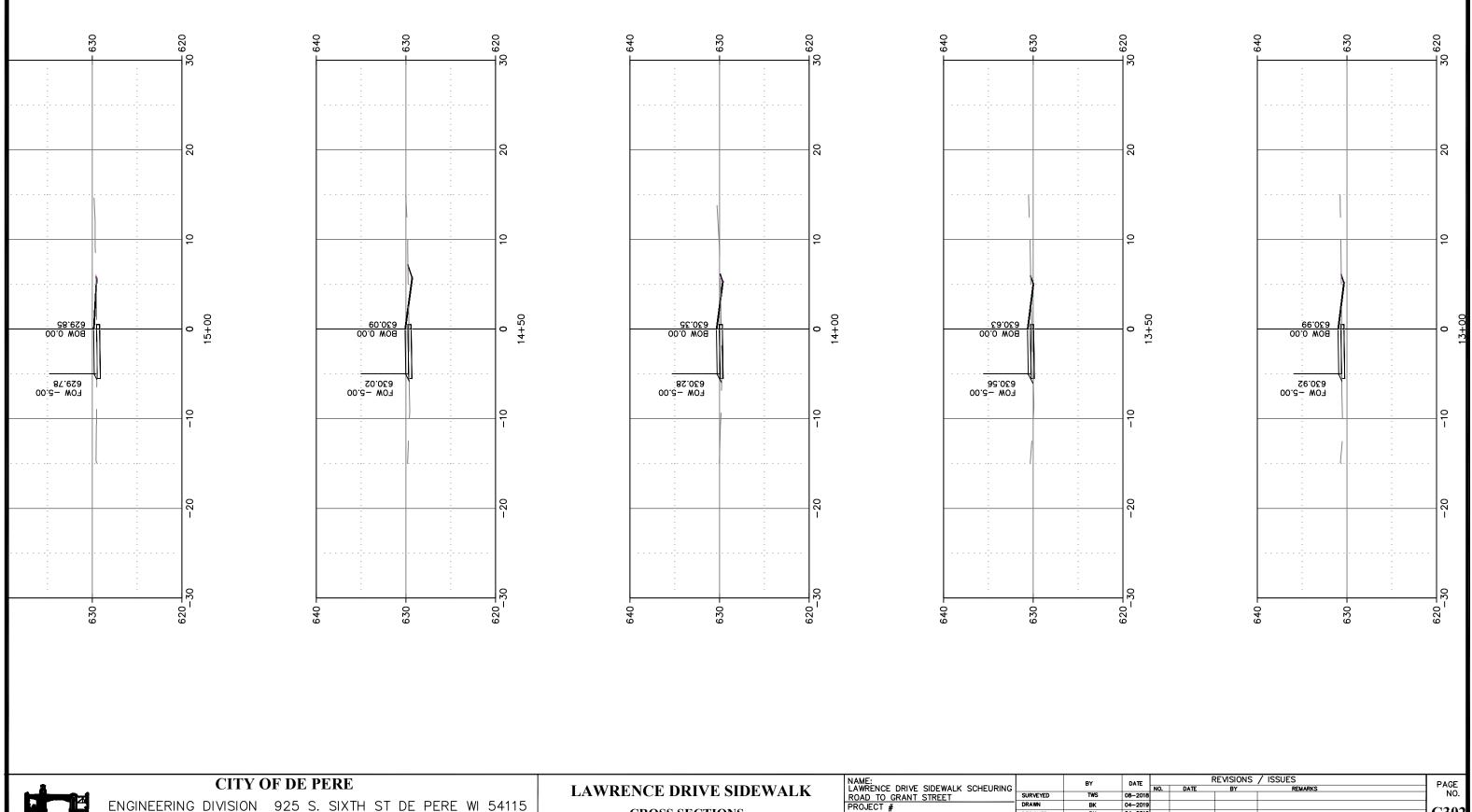






CITY OF DE PERE	LAWRENCE DRIVE SIDEWALK	NAME: LAWRENCE DRIVE SIDEWALK SCHEURING		BY	DATE	NO. DATE	REVISIONS / IS	SSUES REMARKS	PAGE	
ENGINEERING DIVISION 925 S. SIXTH ST DE PERE WI 54115		ROAD TO GRANT STREET PROJECT #	SURVEYED DRAWN	TWS	08-2018				NO.	
OFFICE 920-339-4061 FAX 920-339-4071	<u>CROSS SECTIONS</u>	<u>CROSS SECTIONS</u>	19-06B	DESIGNED CHECKED	BK ER	04-2019 04-2019				C301

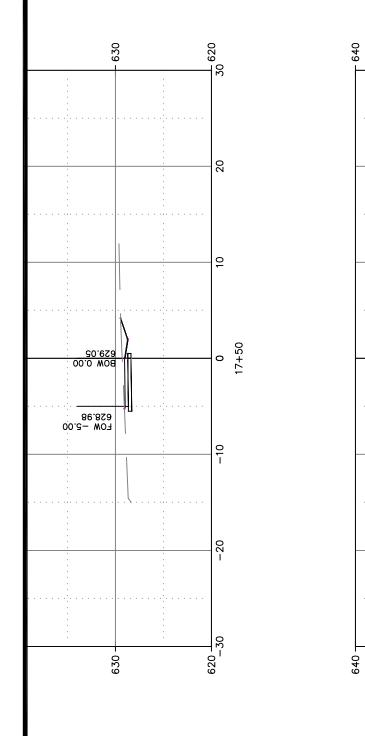


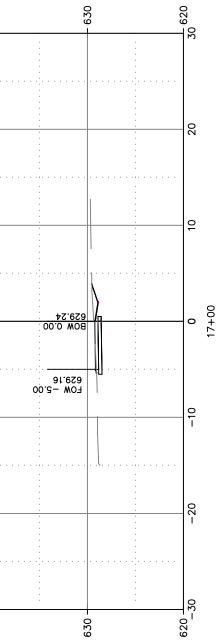


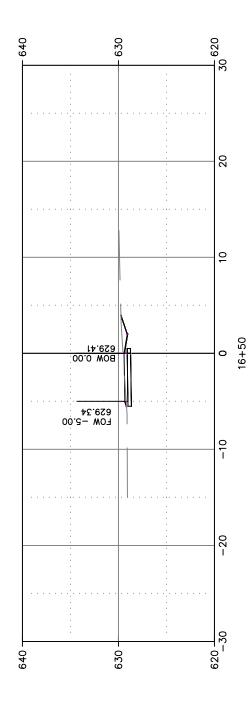
ENGINEERING DIVISION 925 S. SIXTH ST DE PERE WI 54115 OFFICE 920-339-4061 FAX 920-339-4071

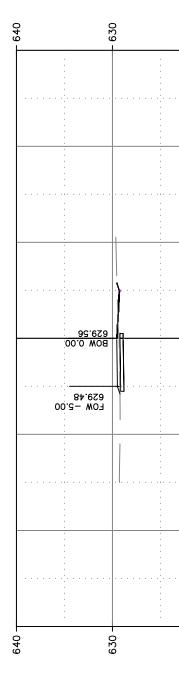
CROSS SECTIONS

NAME: LAWRENCE DRIVE SIDEWALK SCHEURING		BY	DATE	NQ.	DATE	/ ISSUES REMARKS	PAGE
ROAD TO GRANT STREET	SURVEYED	TWS	08-2018		DAIL		NO.
PROJECT #	DRAWN	BK	04-2019				~~~~
19–06B	DESIGNED	BK	04-2019				C302
19-06B	CHECKED	ER	04-2019				

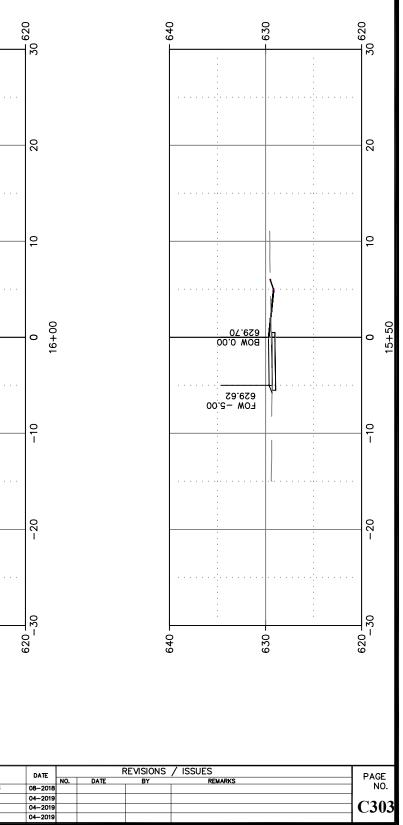


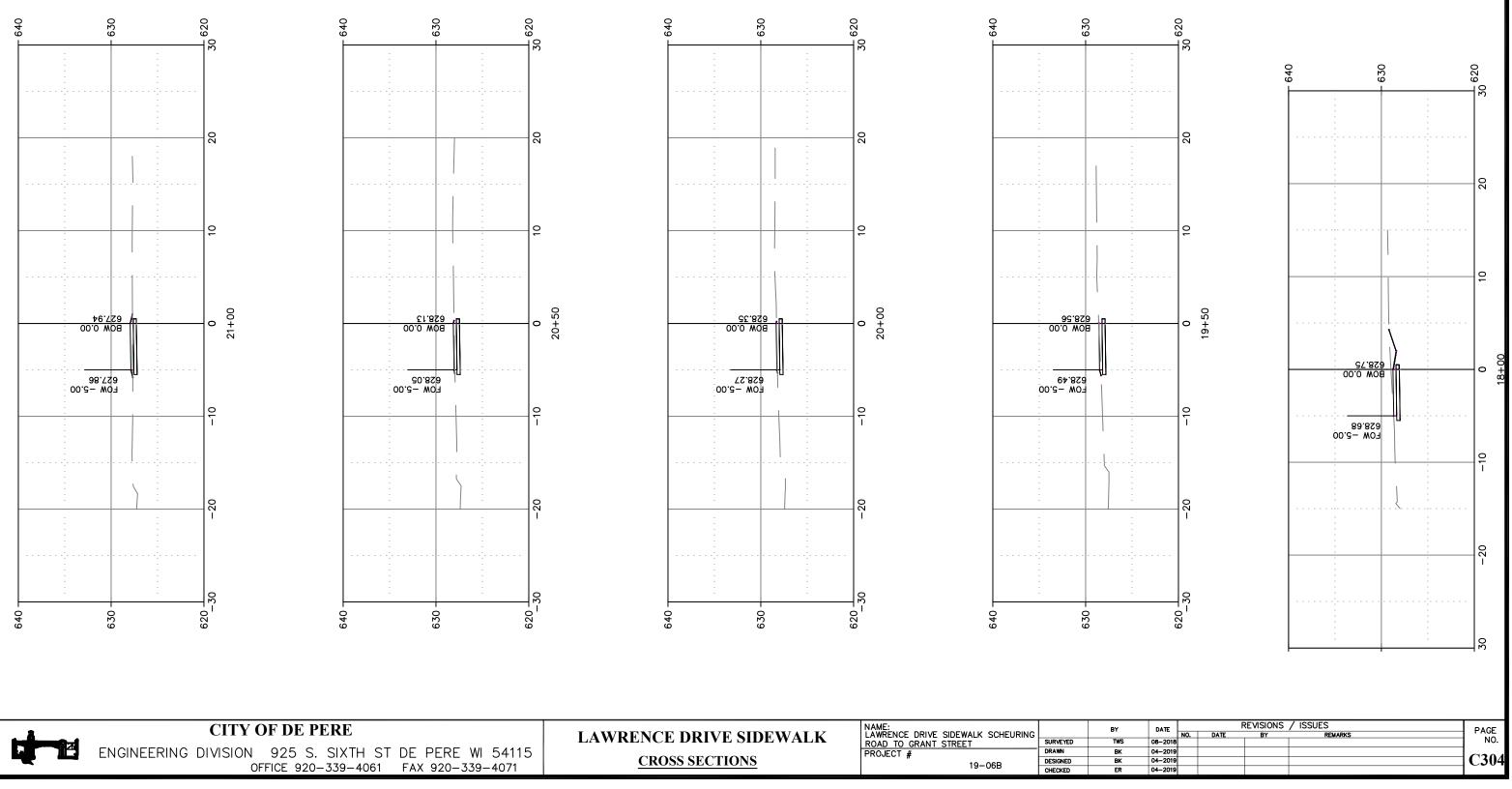




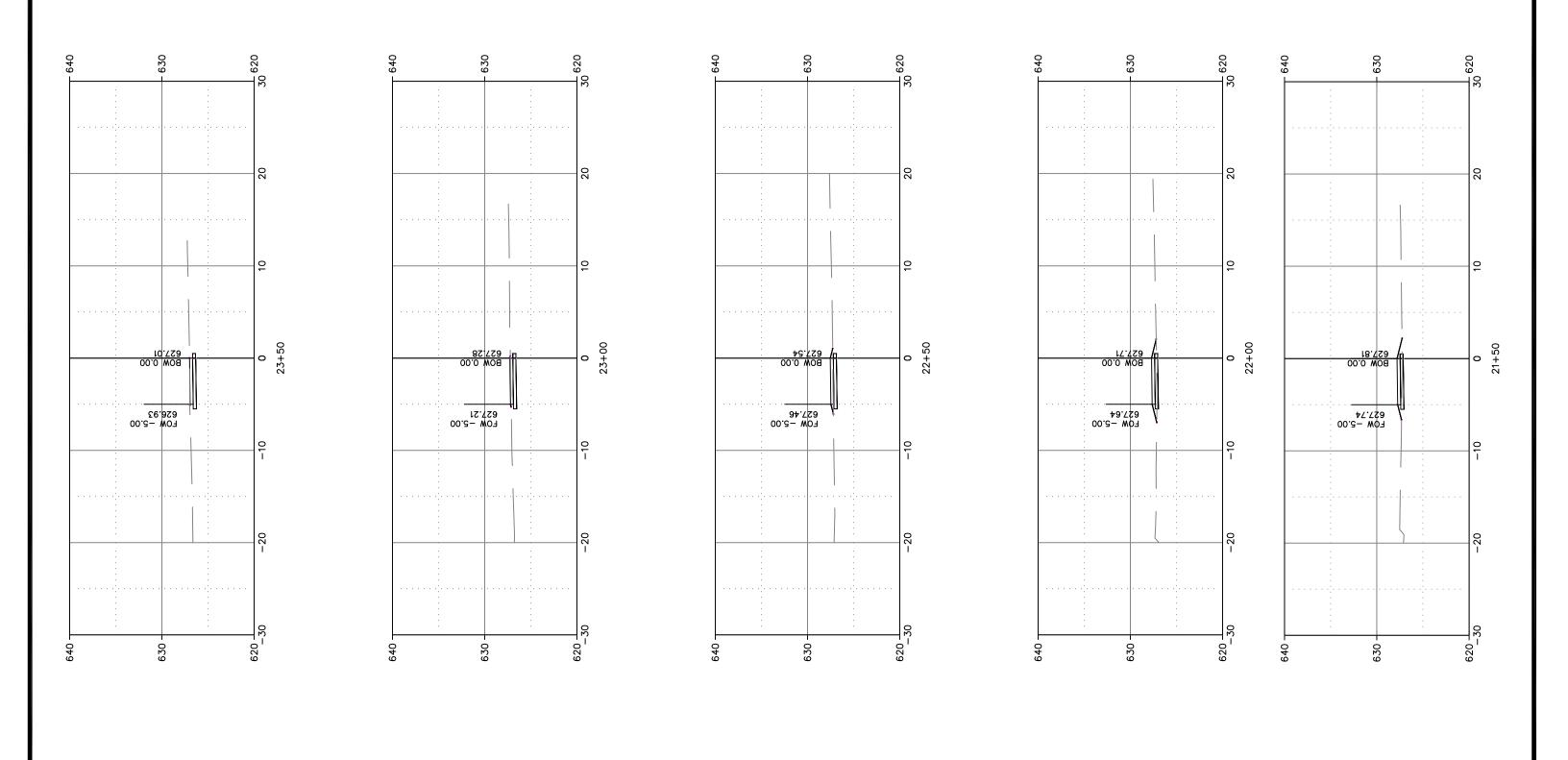


CITY OF DE PERE	LAWRENCE DRIVE SIDEWALK	NAME: LAWRENCE DRIVE SIDEWALK SCHEURING		BY	
	ENGINEERING DIVISION 925 S. SIXTH ST DE PERE WI 54115		ROAD TO GRANT STREET PROJECT #	SURVEYED DRAWN	TWS BK
~ ~	OFFICE 920-339-4061 FAX 920-339-4071	CROSS SECTIONS	19–06B	DESIGNED	BK

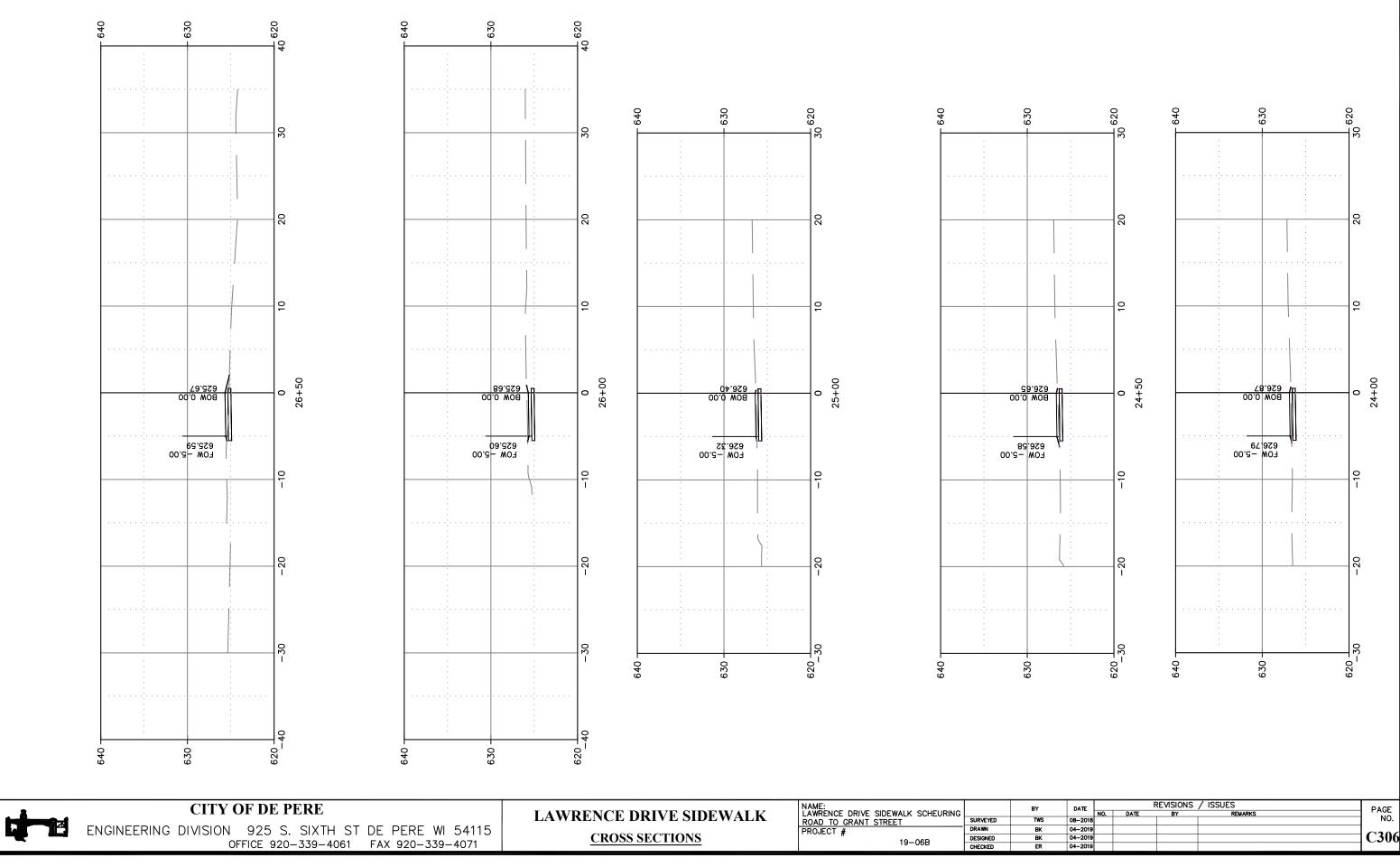





AME: AWRENCE DRIVE SIDEWALK SCHEURING		BY
DAD TO GRANT STREET	SURVEYED	TWS
ROJECT #	DRAWN	BK
19–06B	DESIGNED	BK
19-006	CHECKED	ER

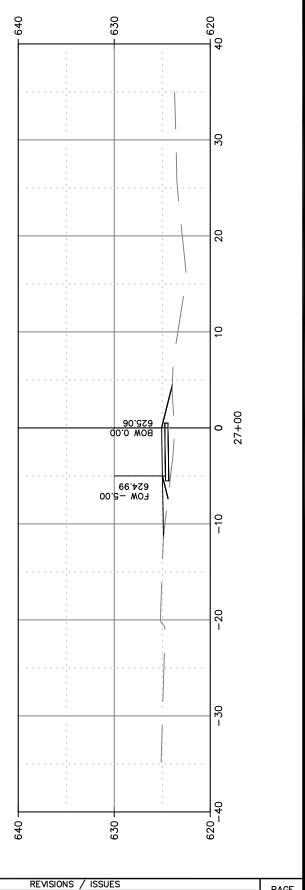


	CITY OF DE PERE	LAWRENCE DRIVE SIDEWALK	NAME: LAWRENCE DRIVE SIDEWALK SCHEURING		BY	DATE	NO.	REV	ISIONS / ISSUES BY REMARKS	PAGE
	NGINFERING DIVISION 925 S. SIXTH ST DE PERE WI 54115		ROAD TO GRANT STREET PROJECT #	SURVEYED DRAWN	TWS BK	08-2018				NO.
ليعلق	OFFICE 920-339-4061 FAX 920-339-4071	CROSS SECTIONS	19–06B	DESIGNED	BK ER	04-2019				C305

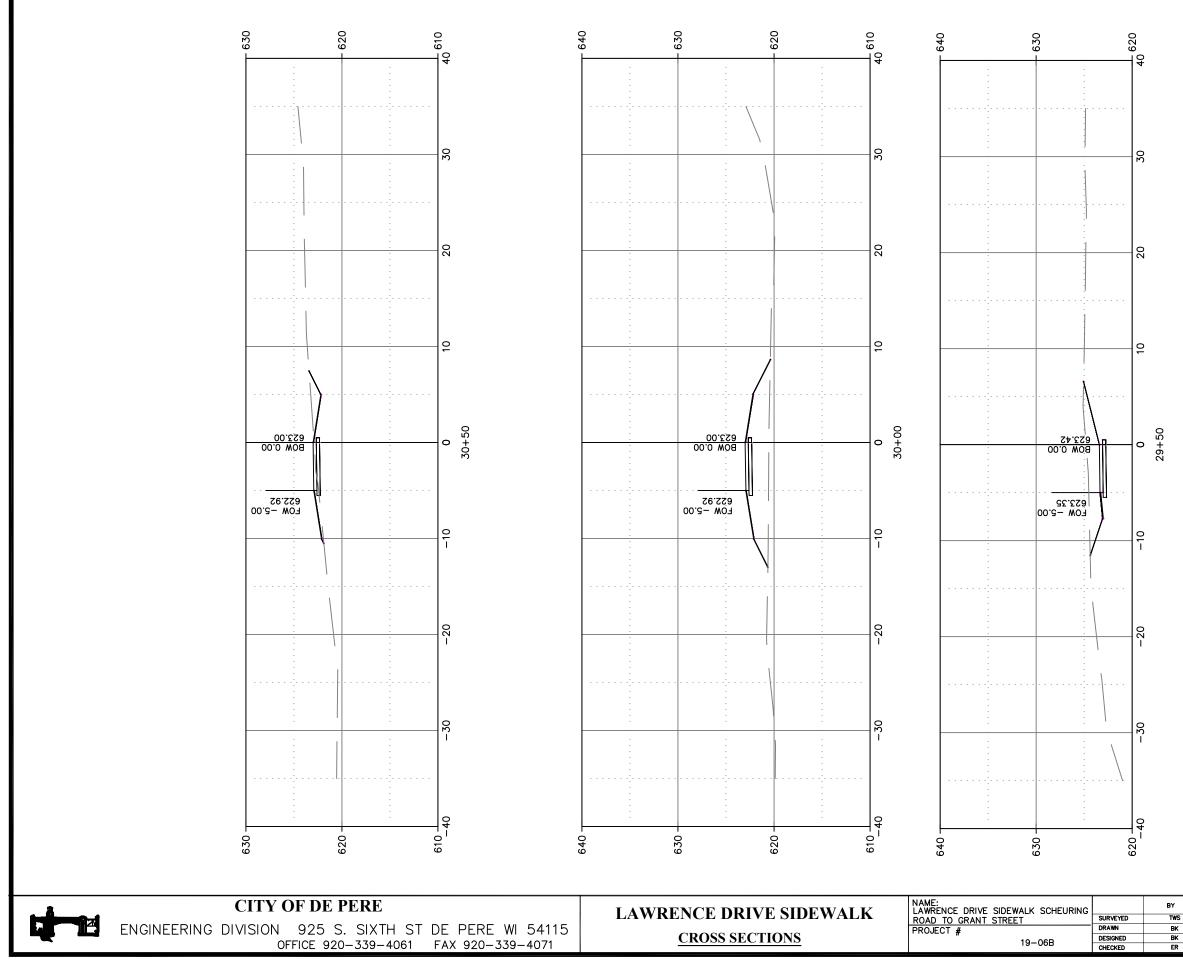


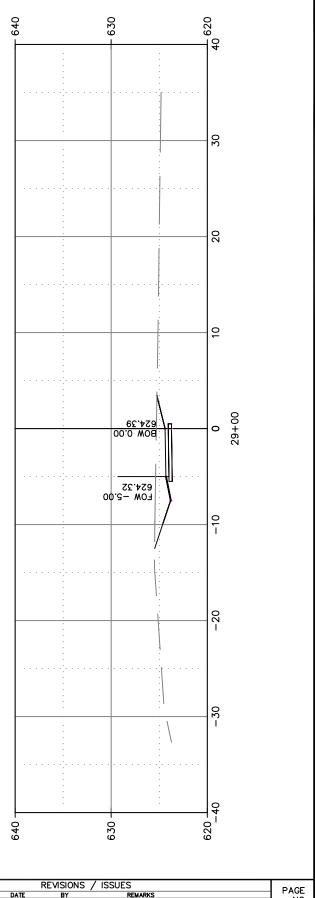
	DATE		REVISIONS / ISSUES								
	DANE	NO.	DATE	BY	REMARKS	PAGE					
vs	08-2018					NO.					
к	04-2019										
к	04-2019					1 C306					
R	04-2019										



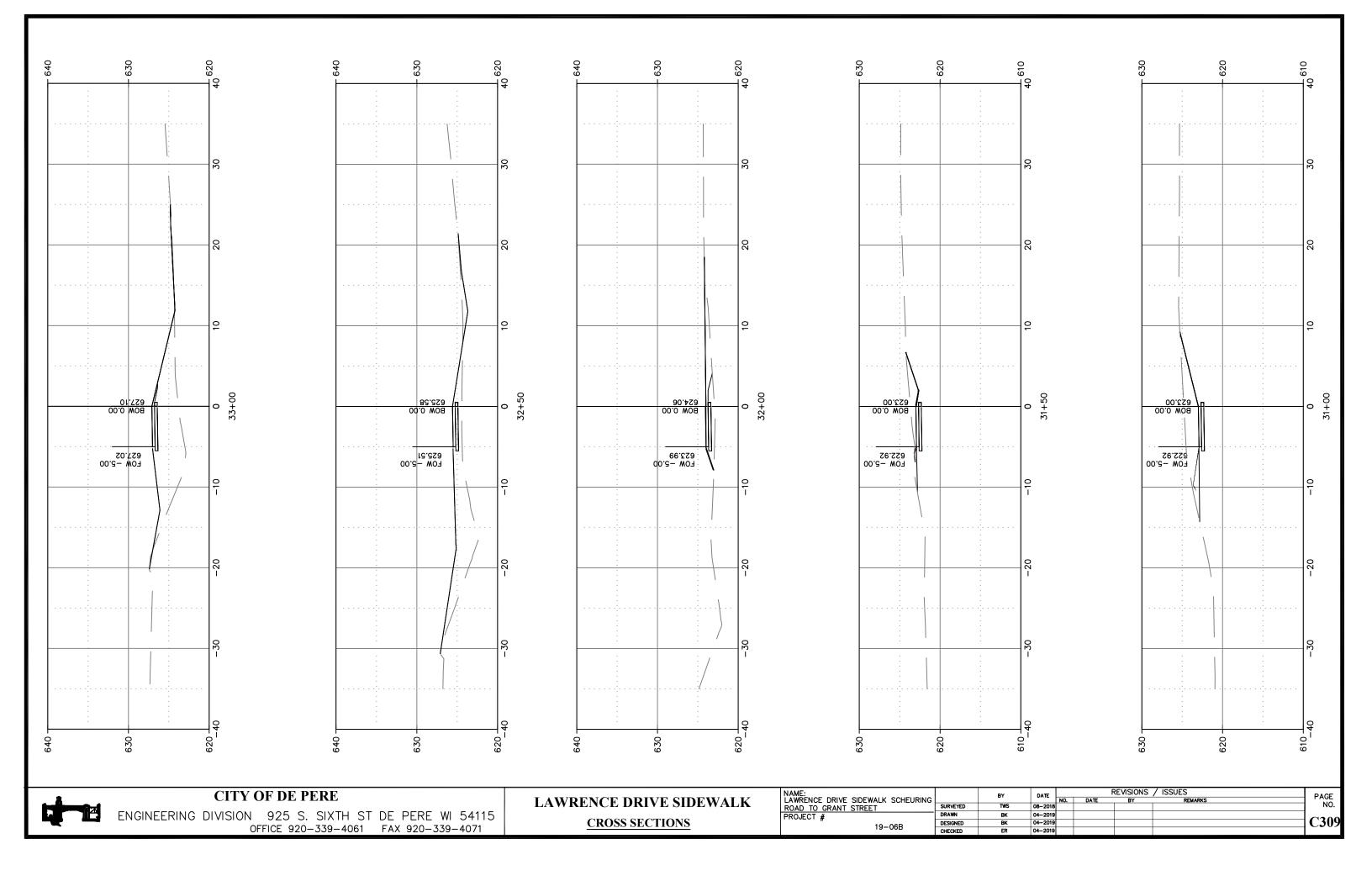


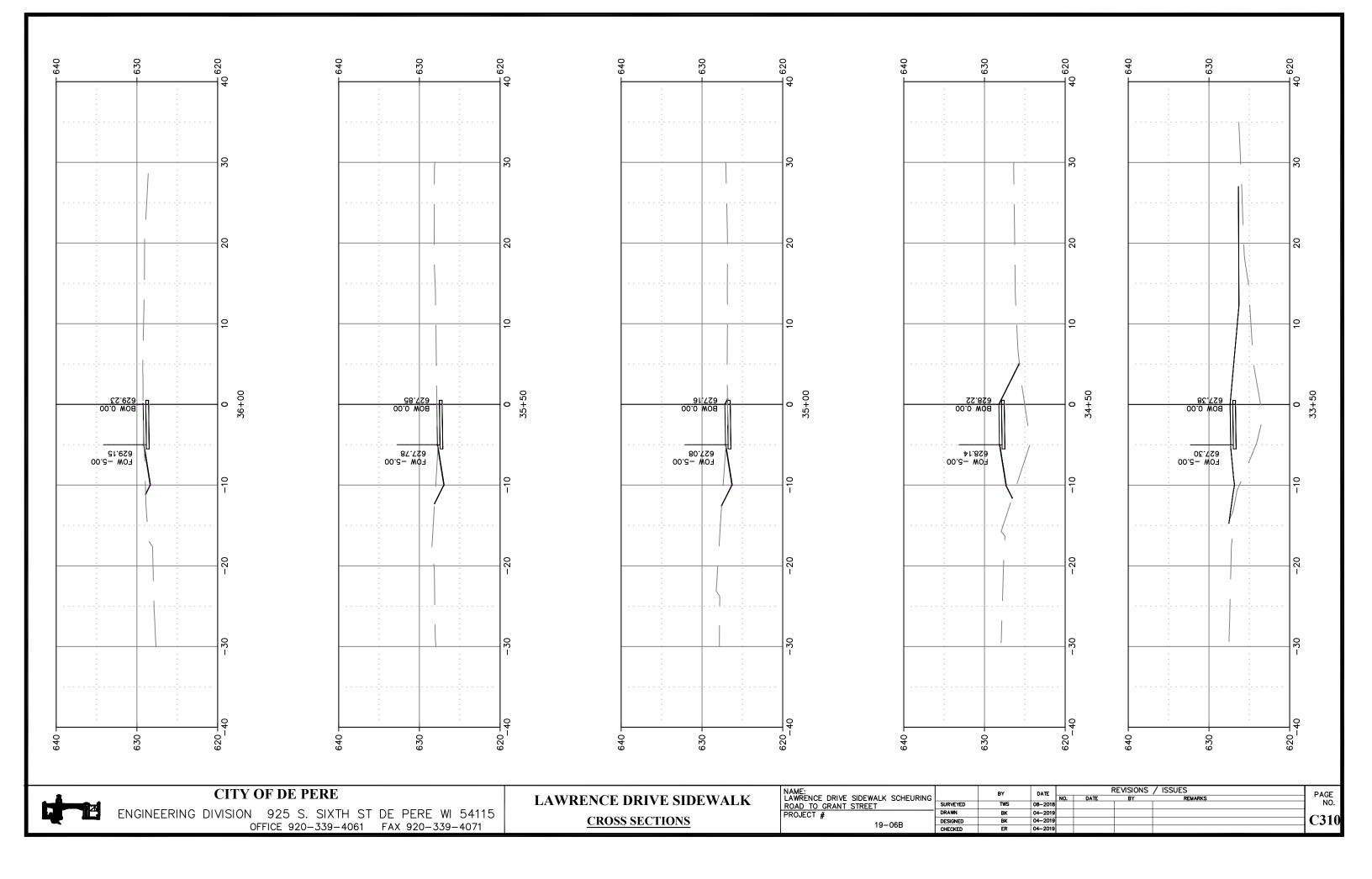
	DATE	REVISIONS / ISSUES					
	Divite .	NO.	DATE	BY	REMARKS		PAGE
IS	08-2018						NO.
ĸ	04-2019						~~~~
ĸ	04-2019						C307
R	04-2019						

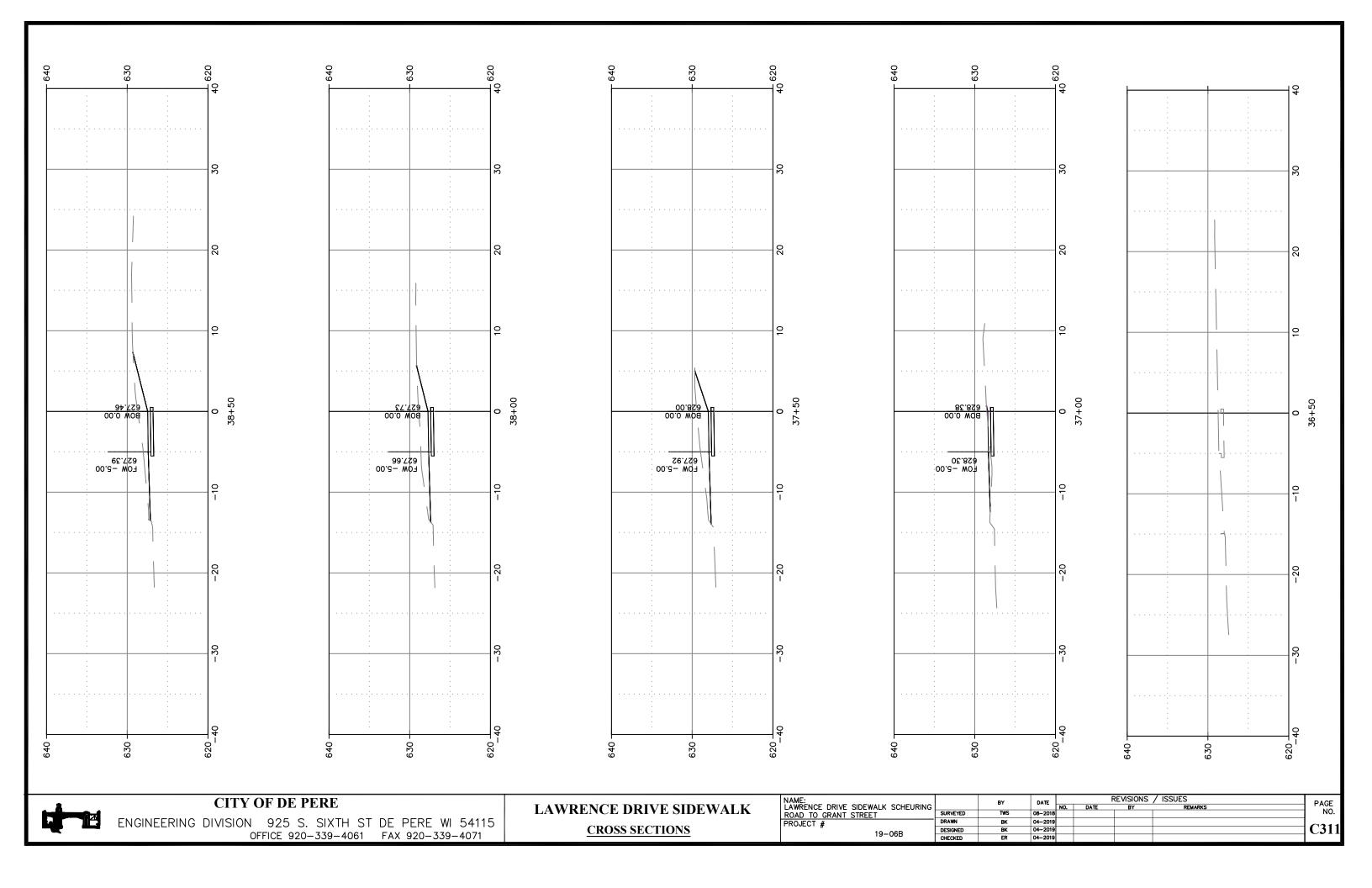


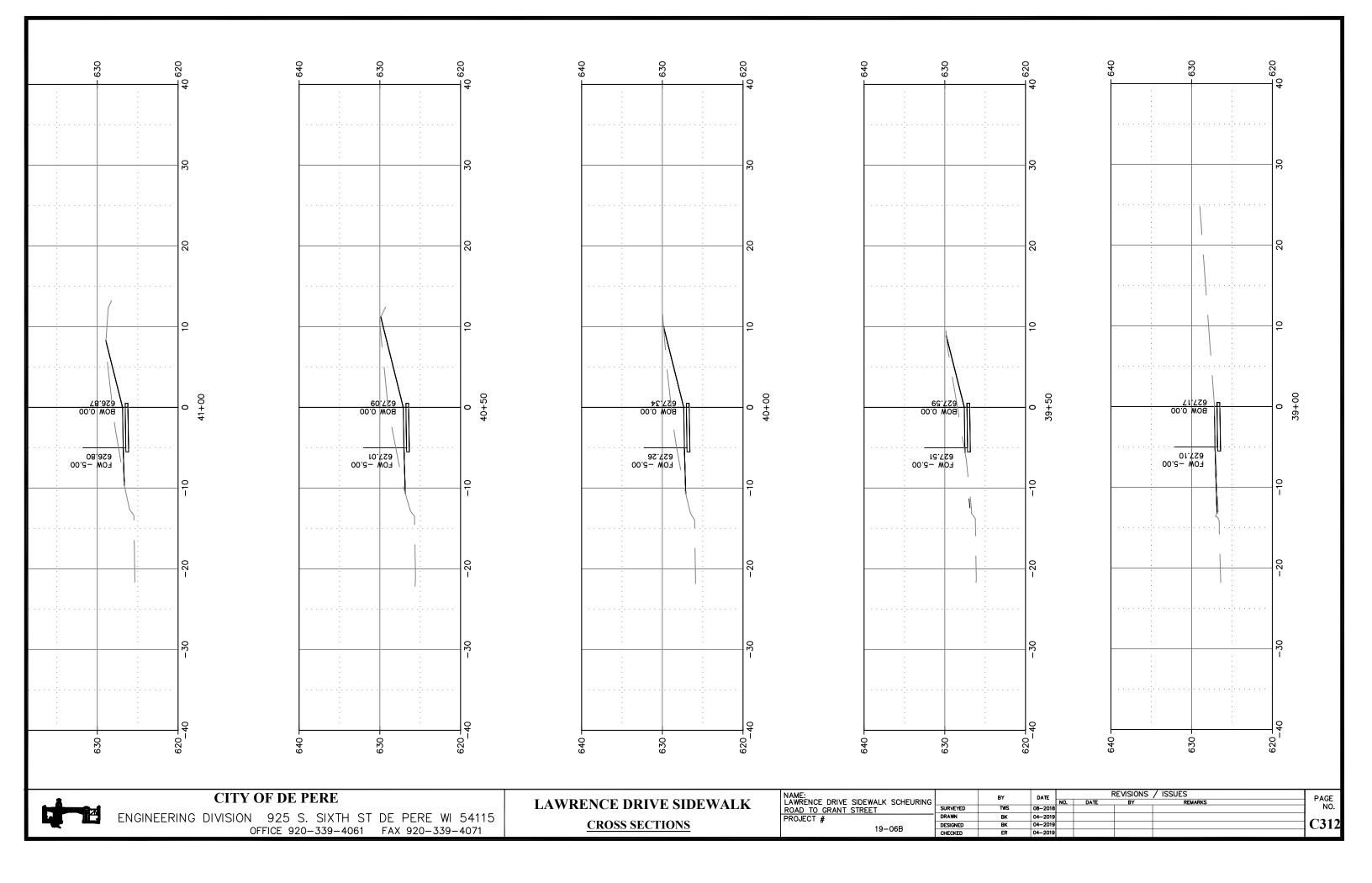


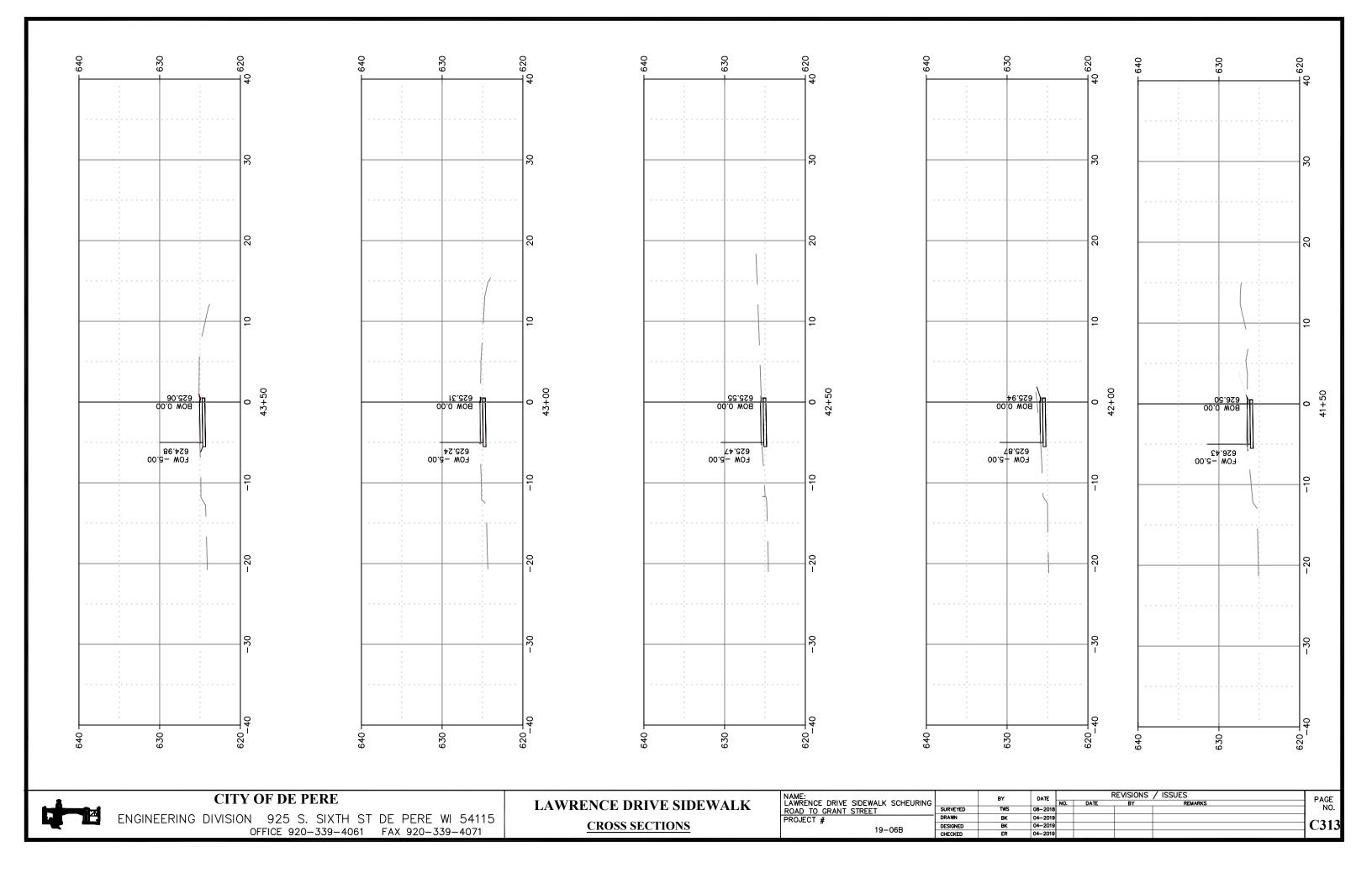
	DATE	REVISIONS / ISSUES					
		NO.	DATE	BY	REMARKS		PAGE
IS	08-2018						NO.
ĸ	04-2019						G2 00
ĸ	04-2019						C308
R	04-2019						

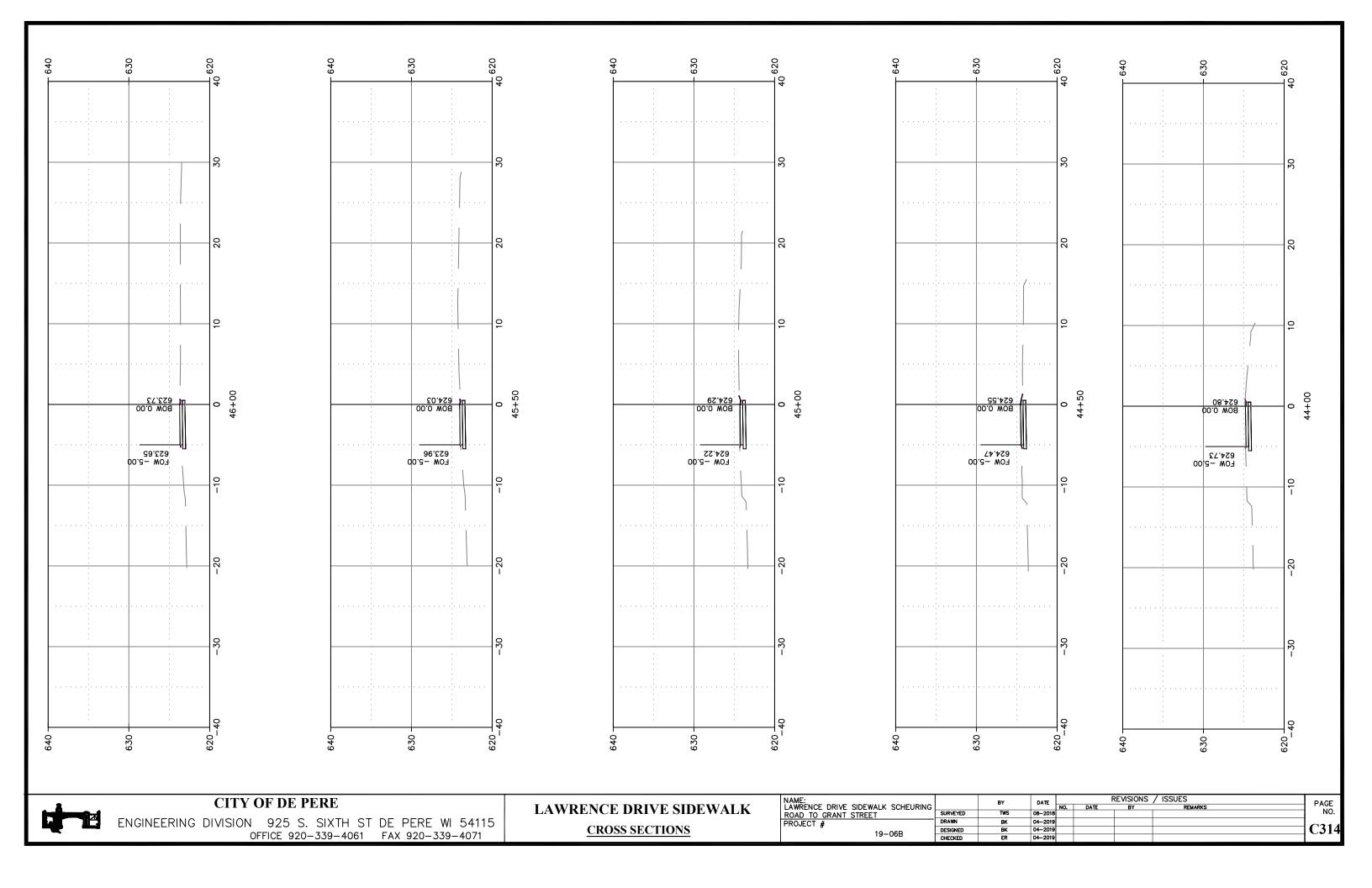


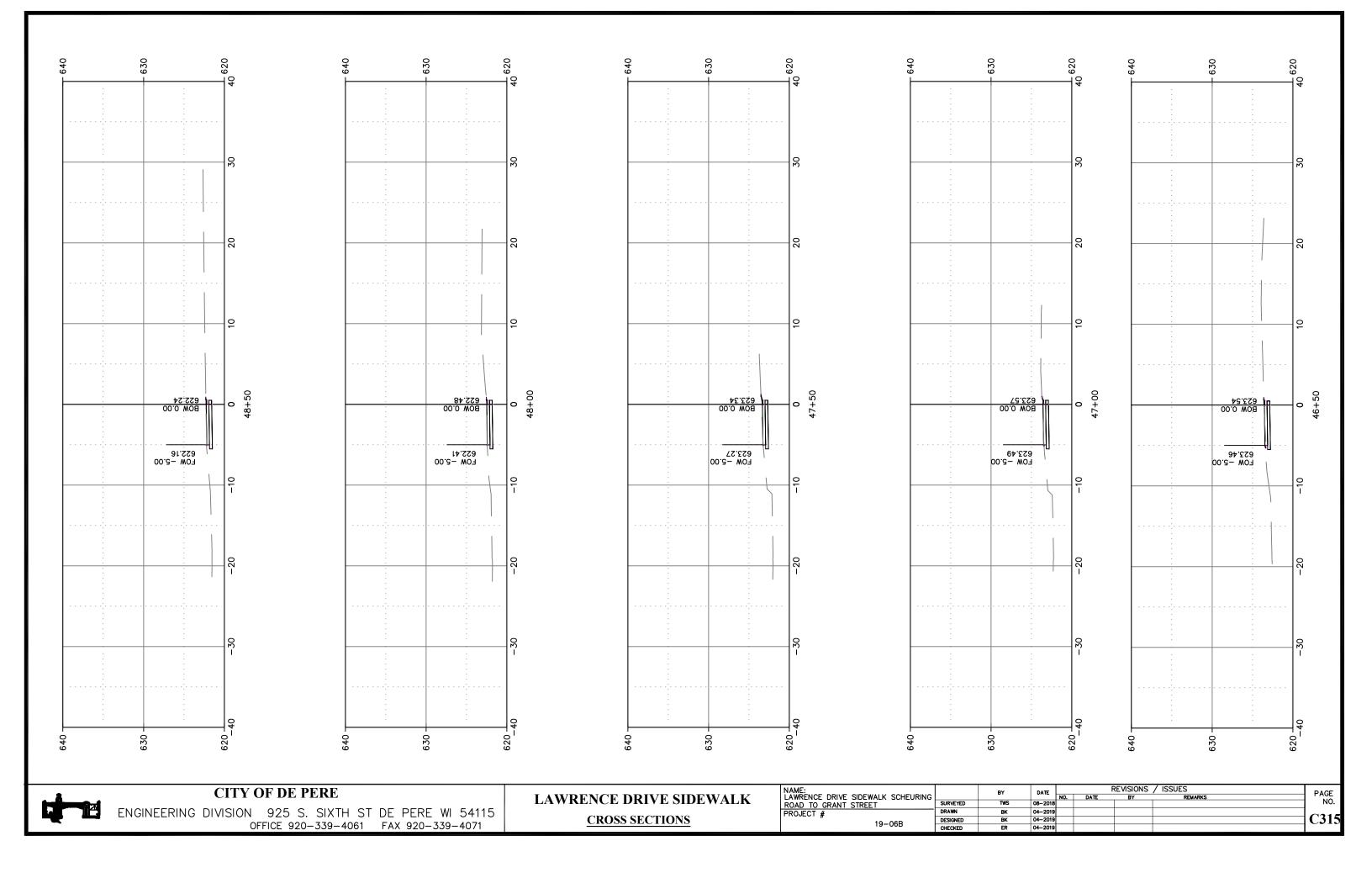


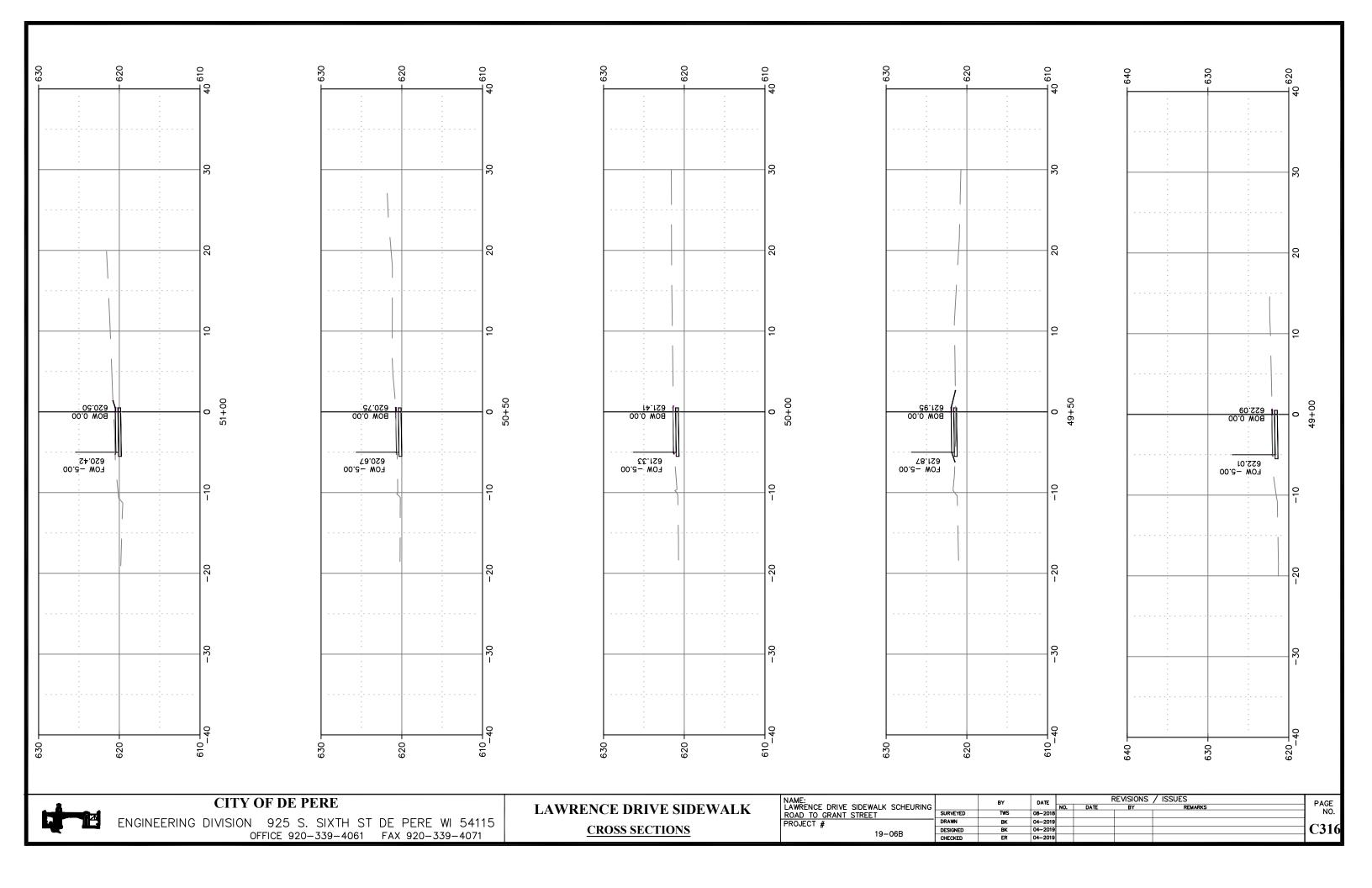


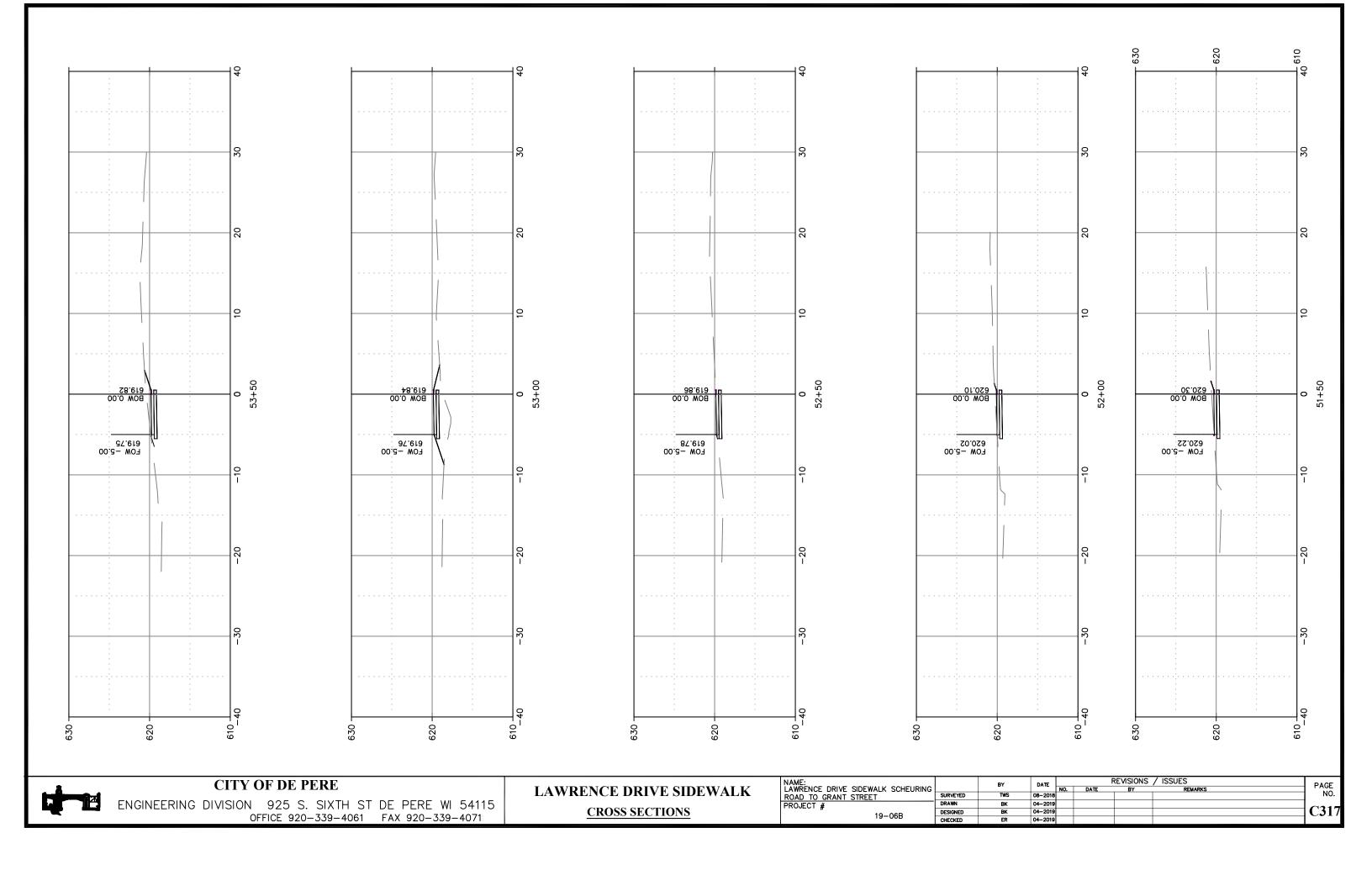


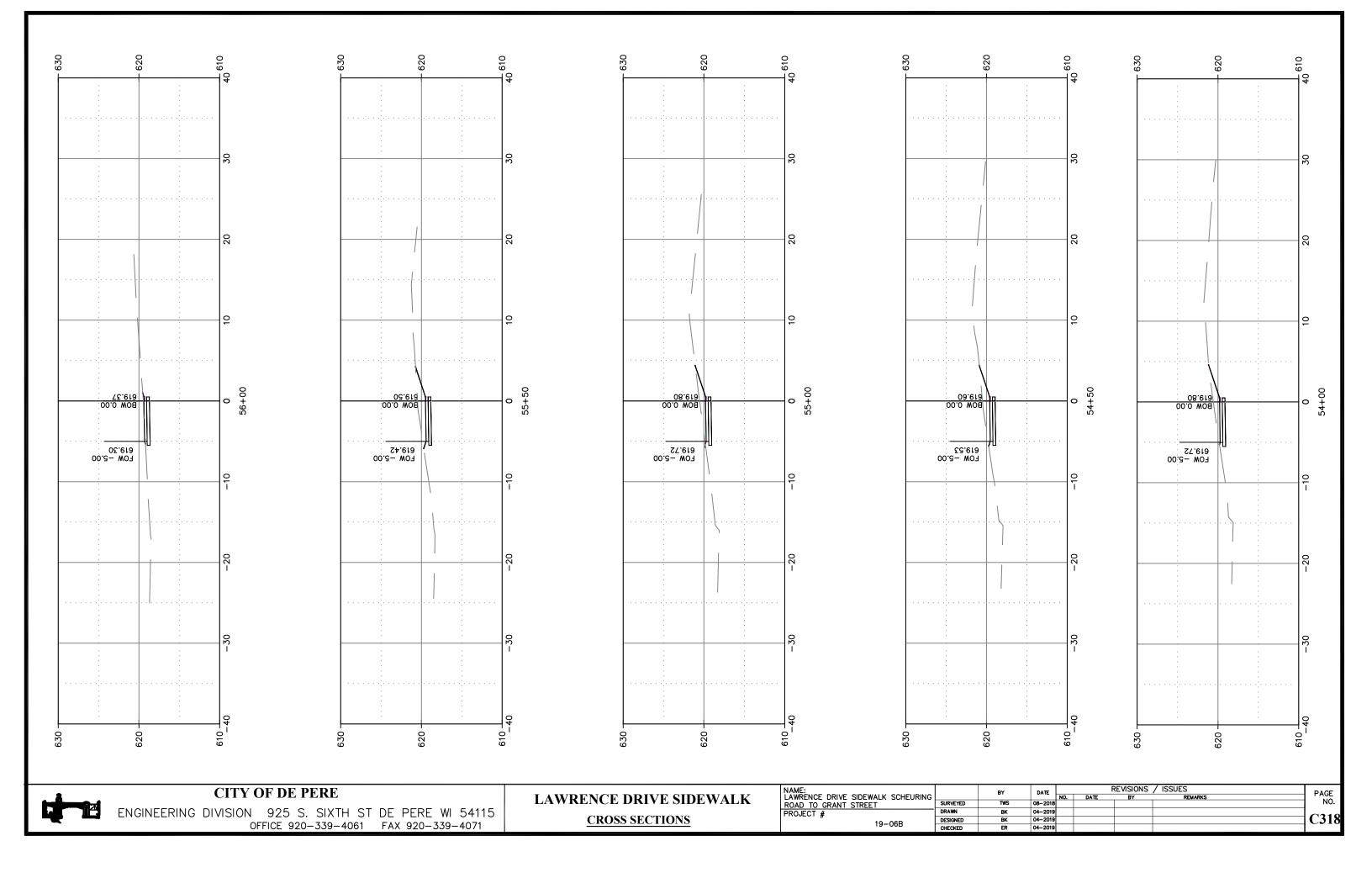


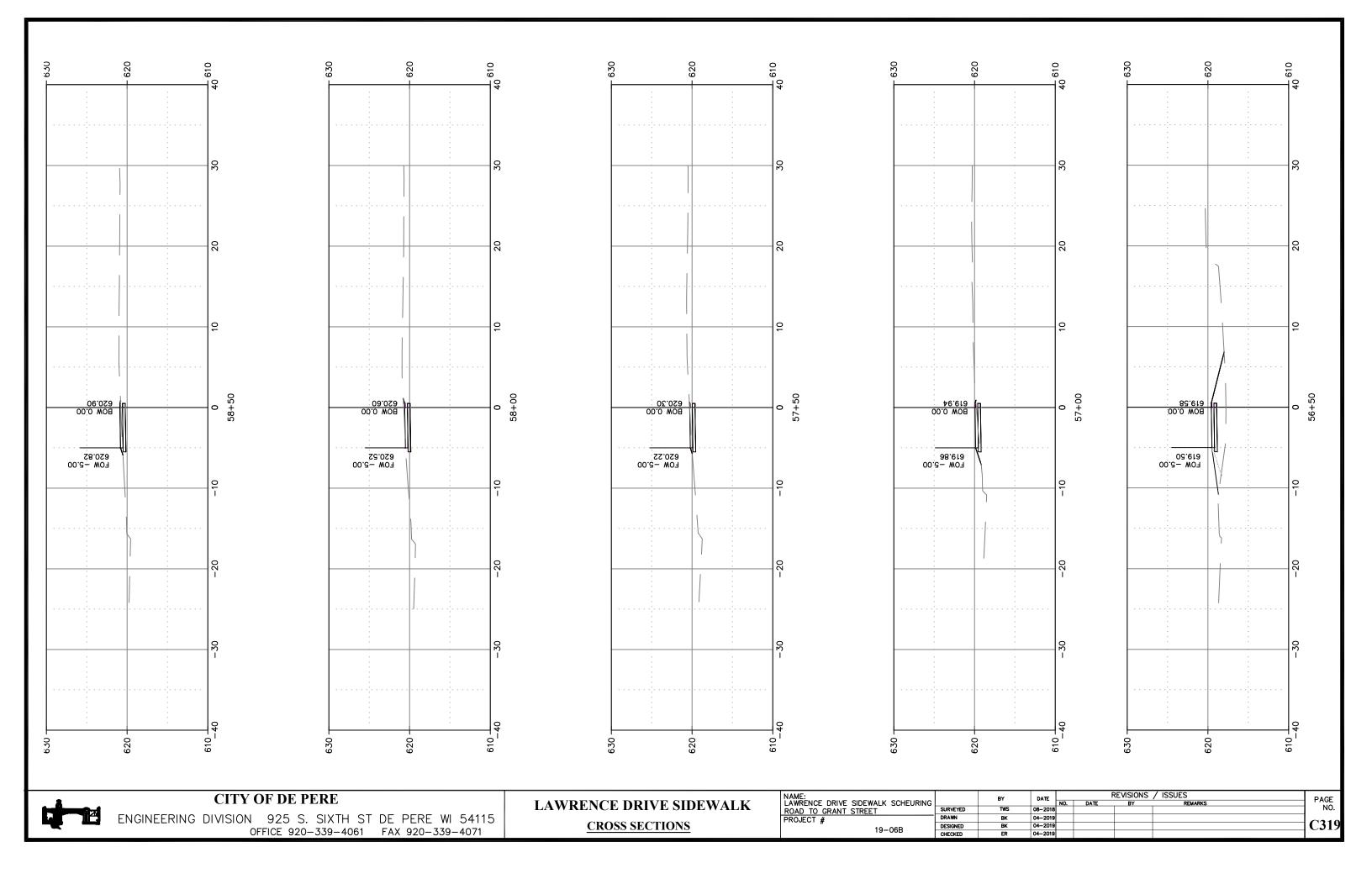


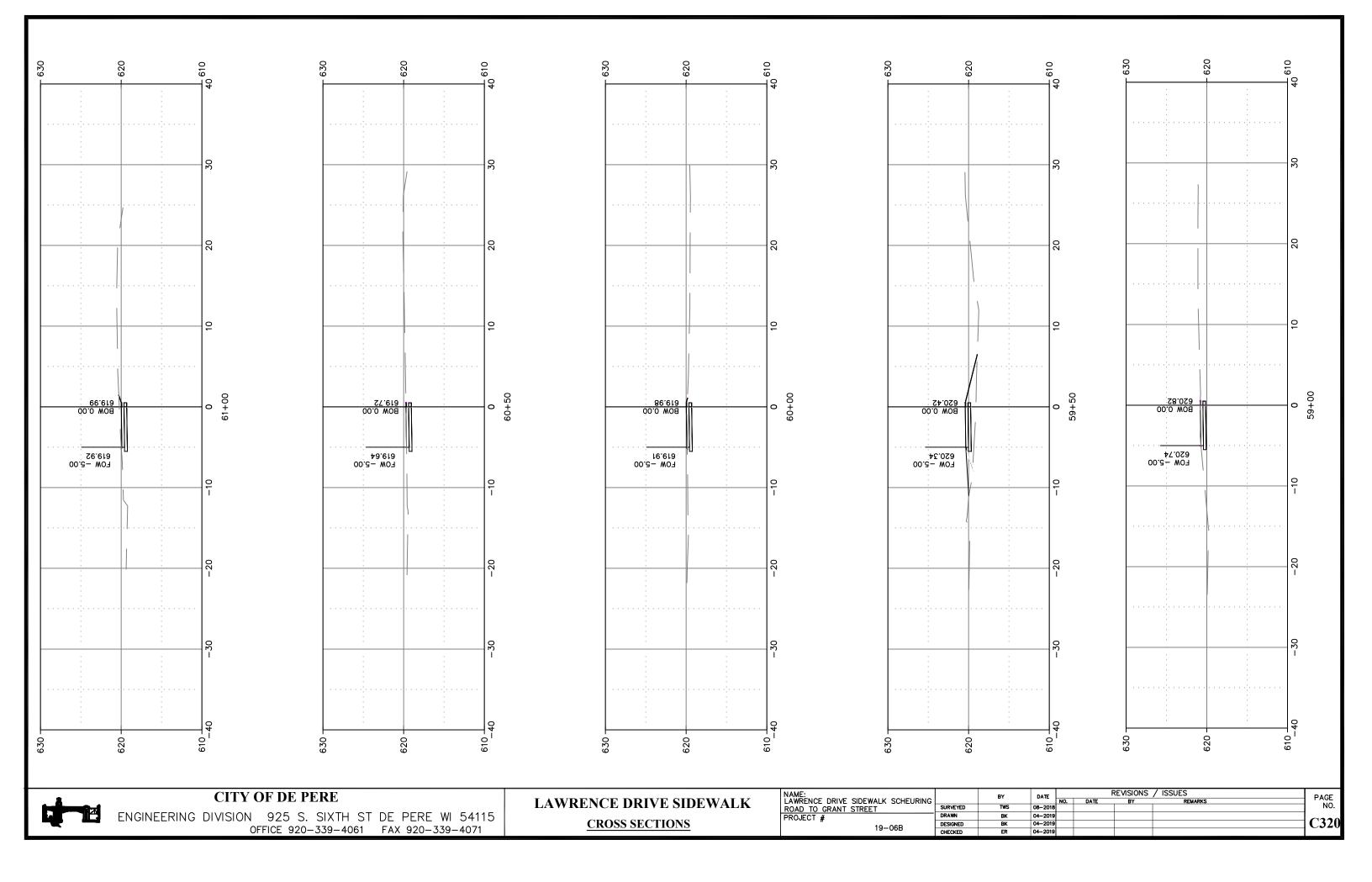


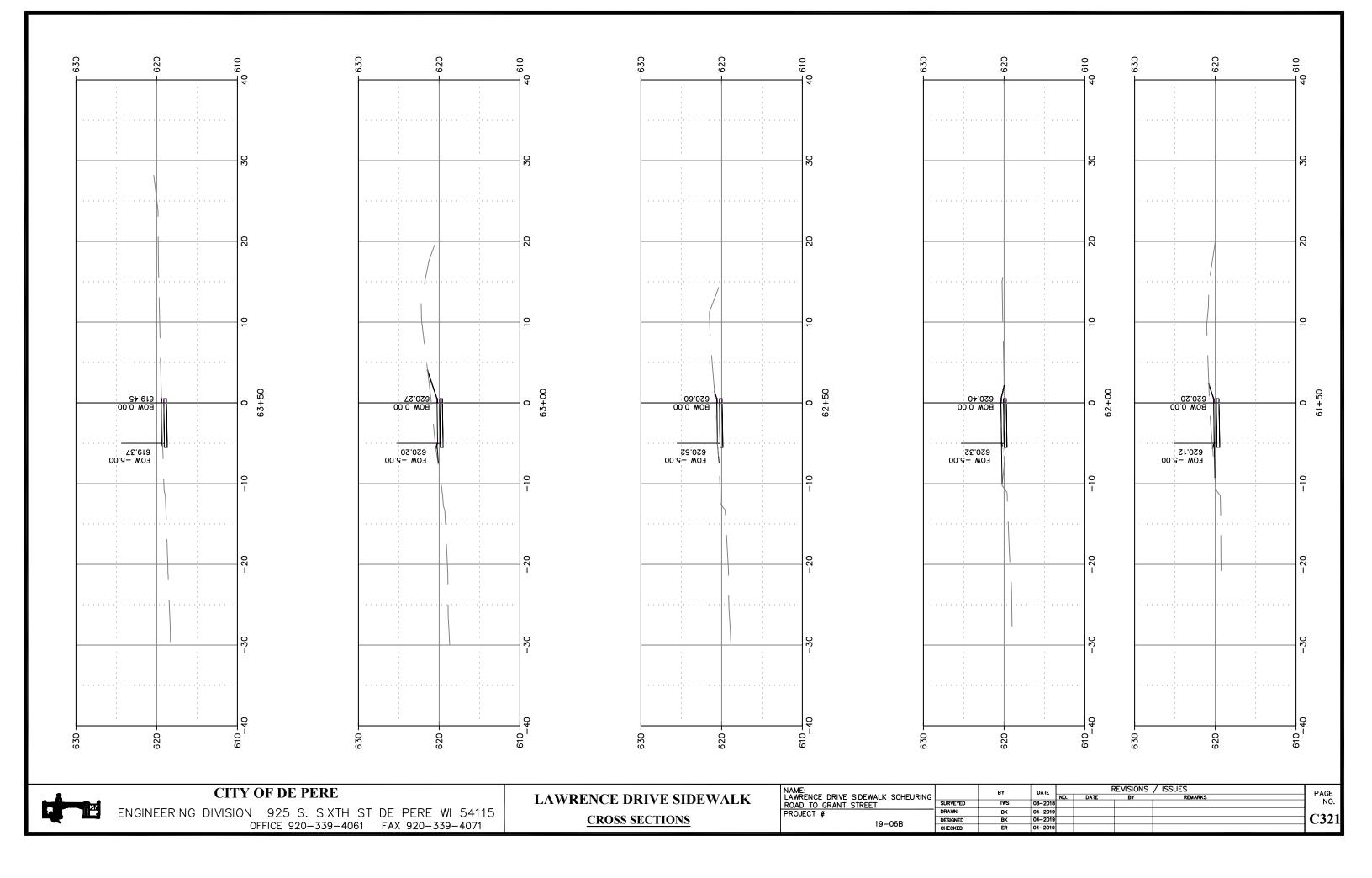


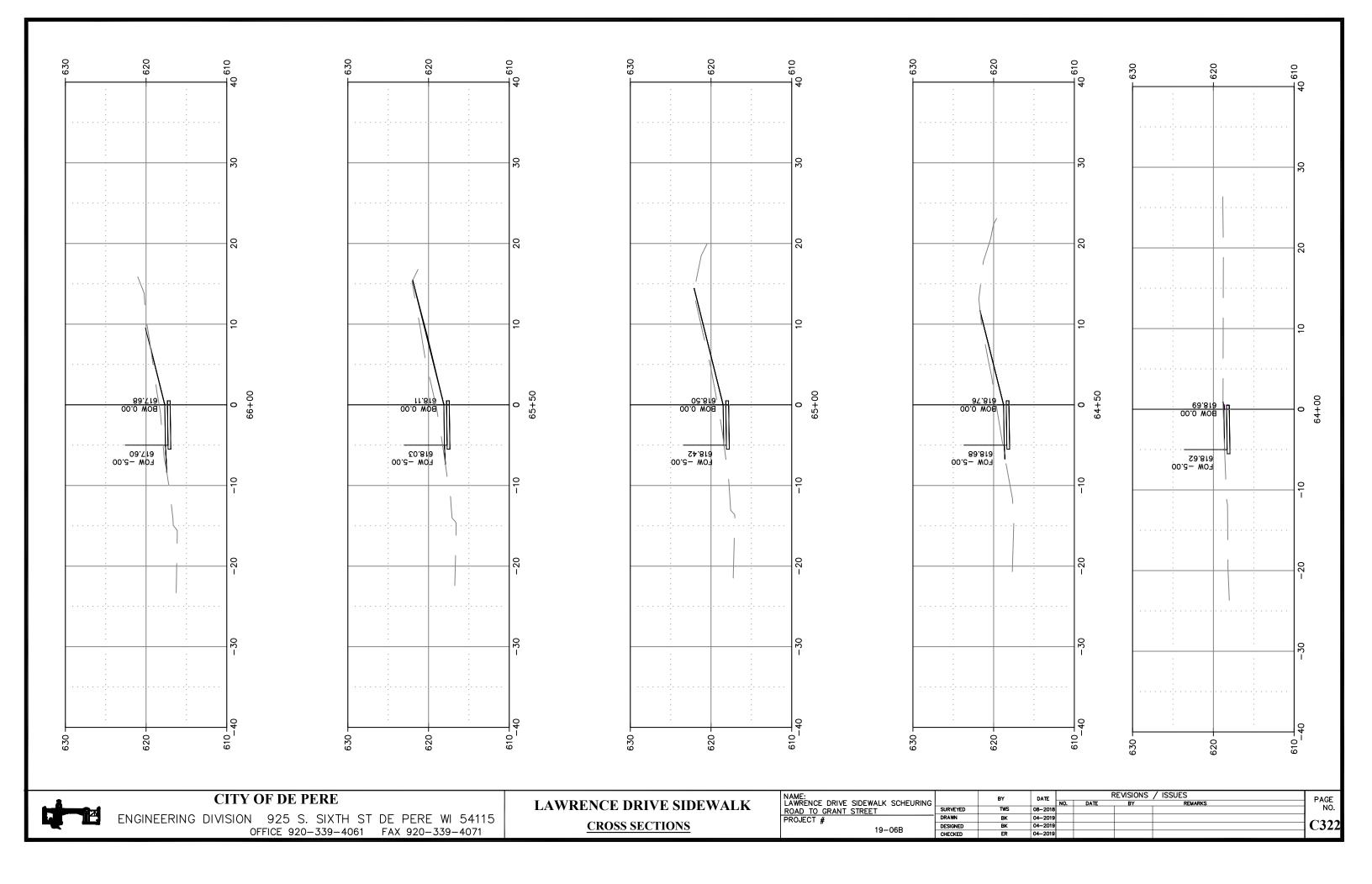


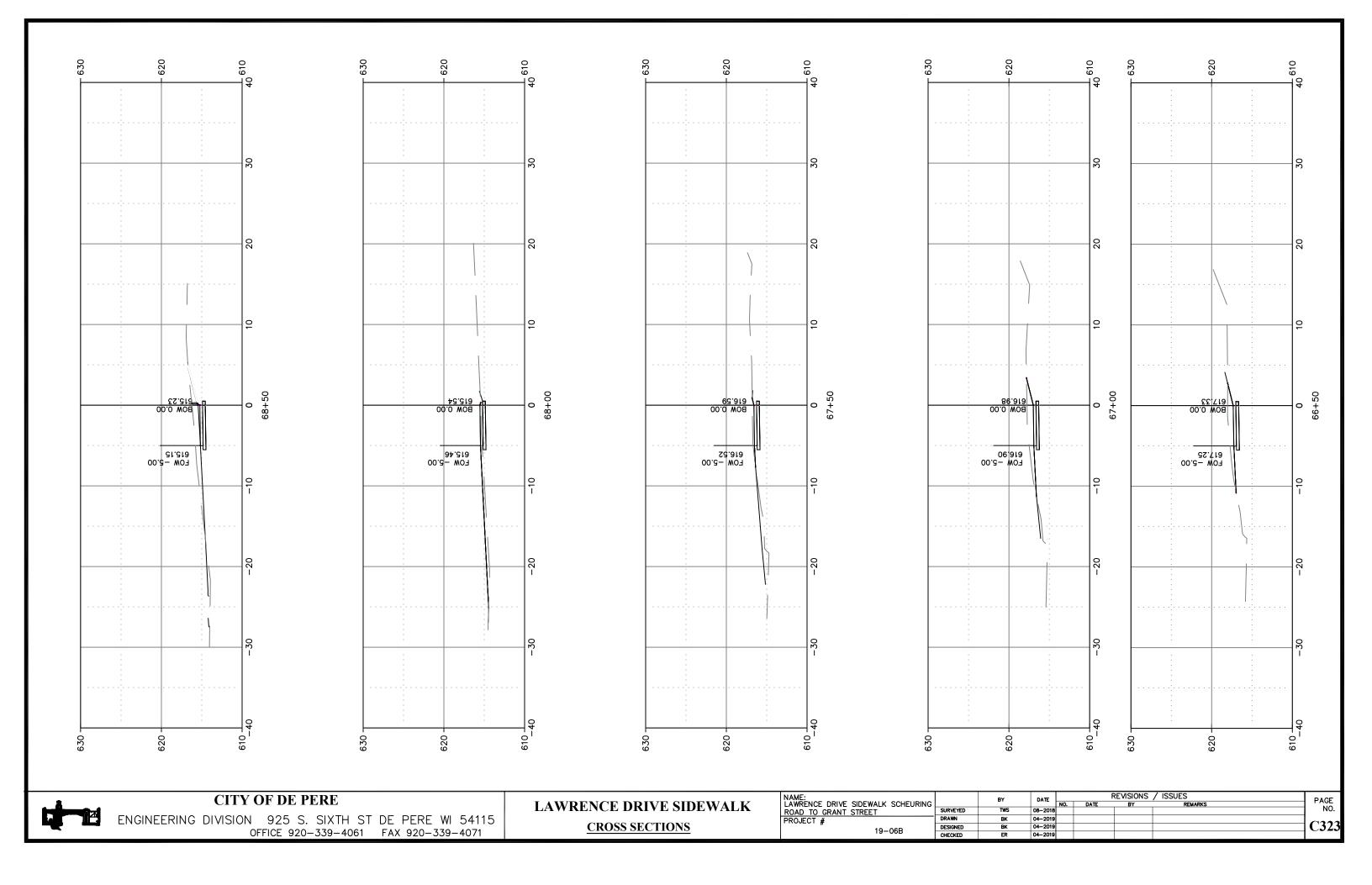


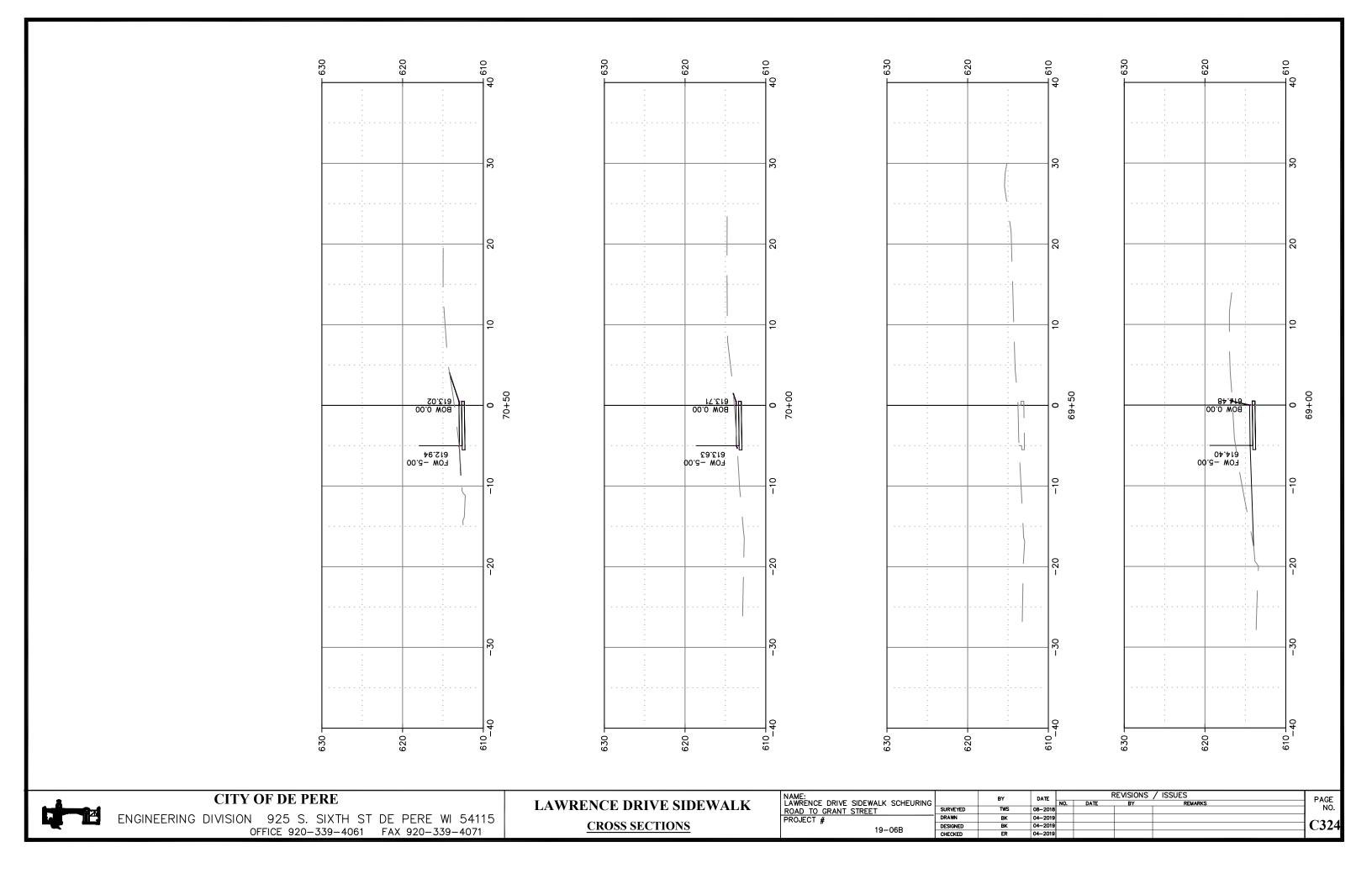


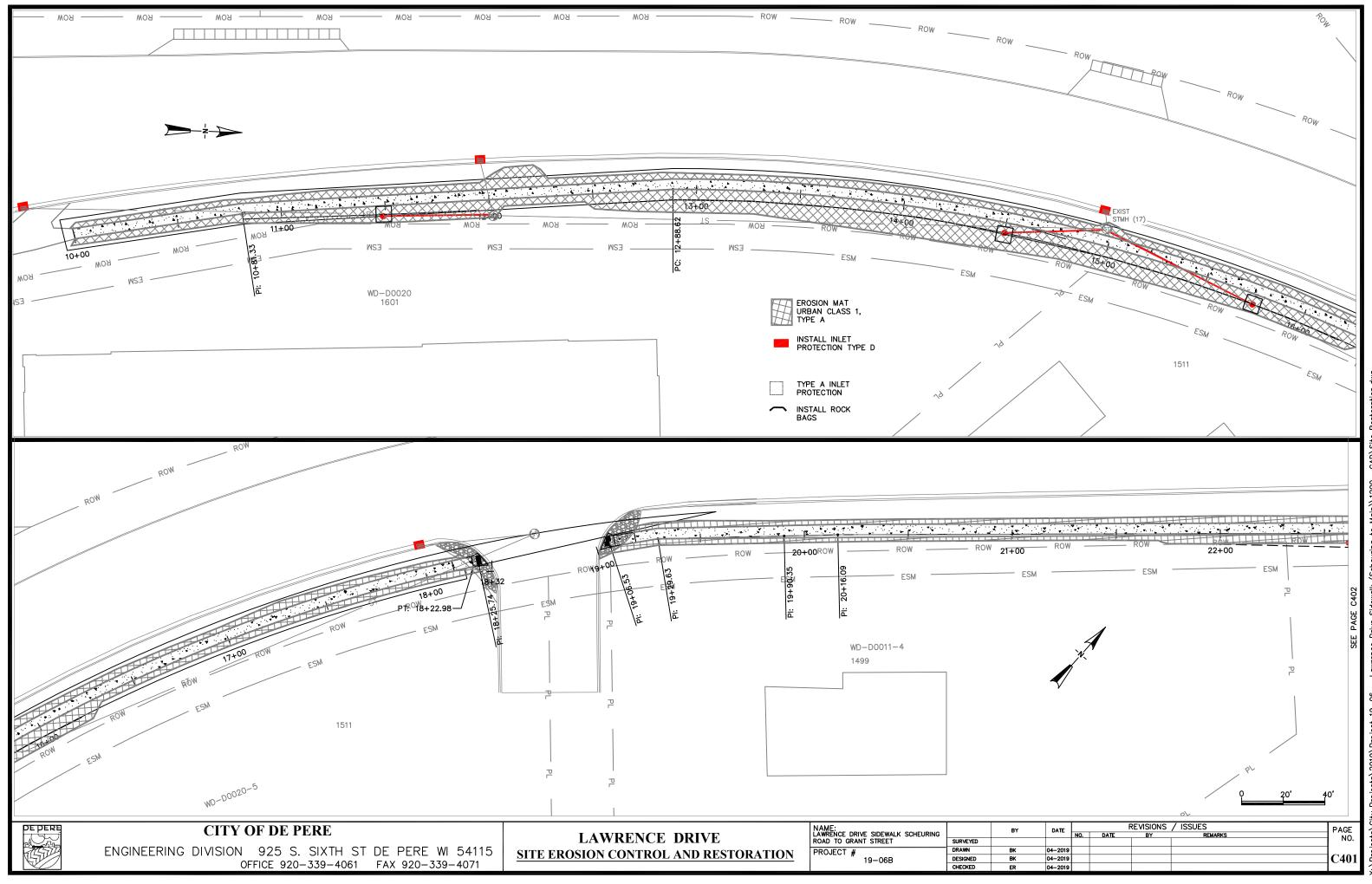




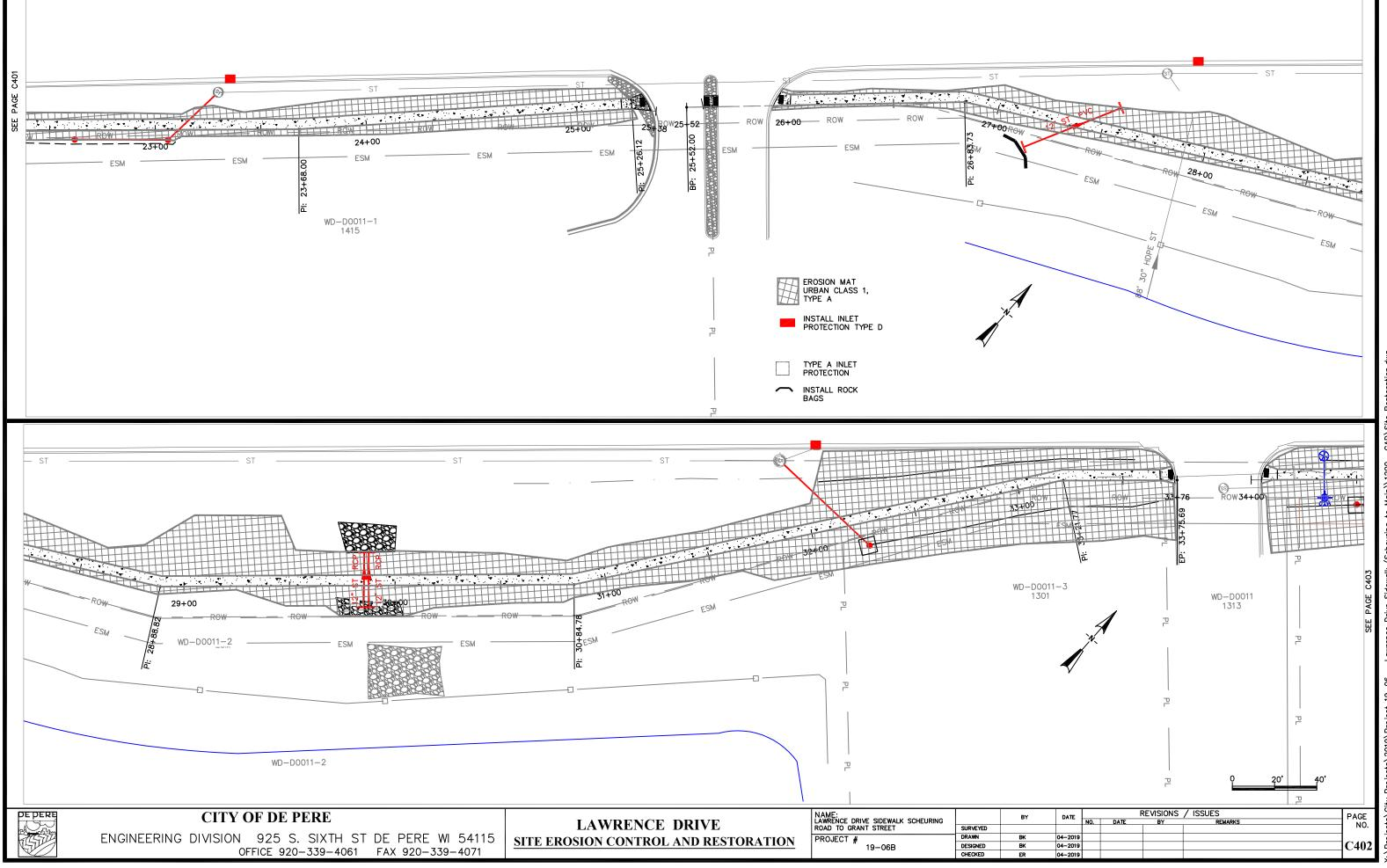




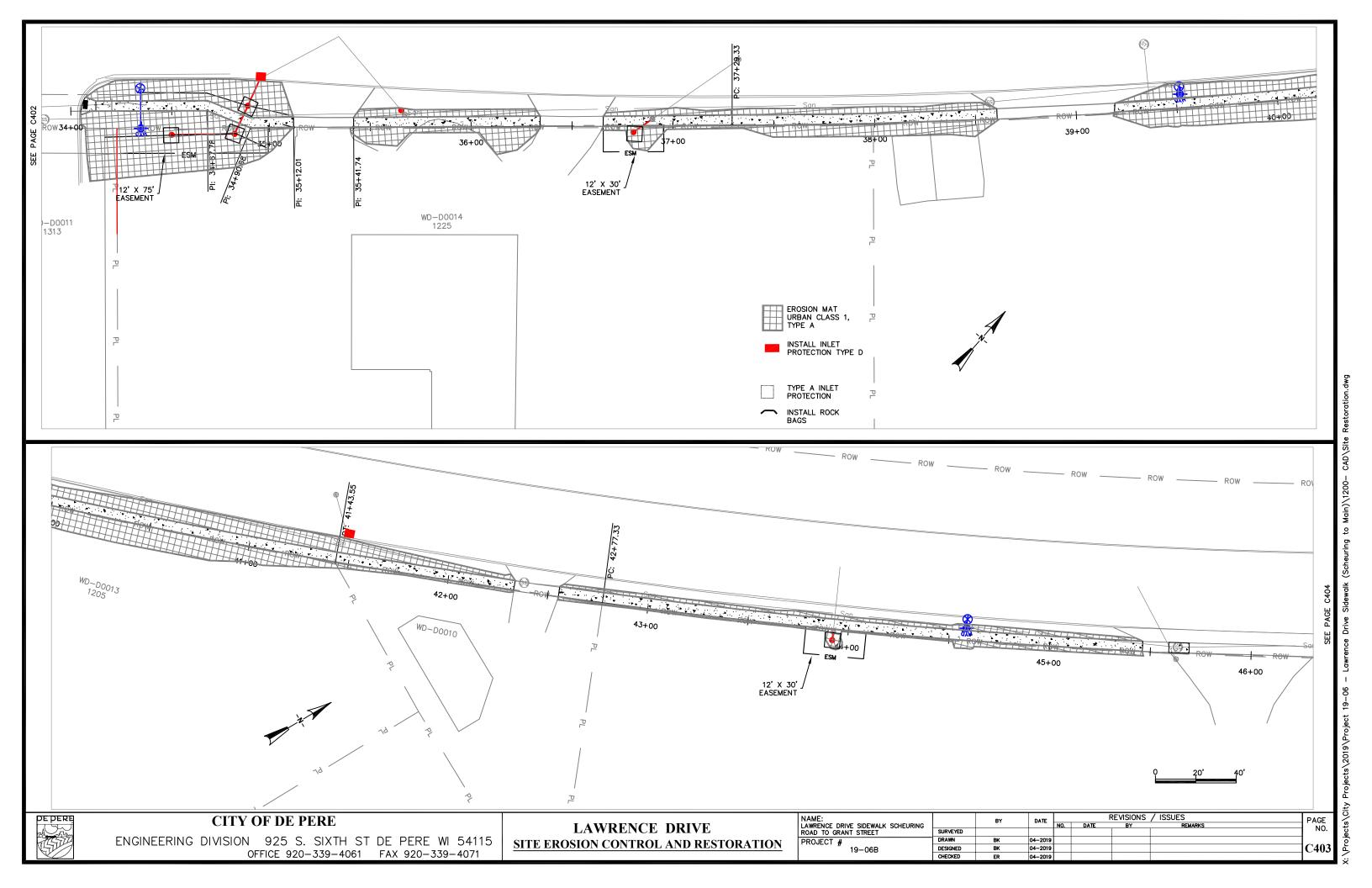


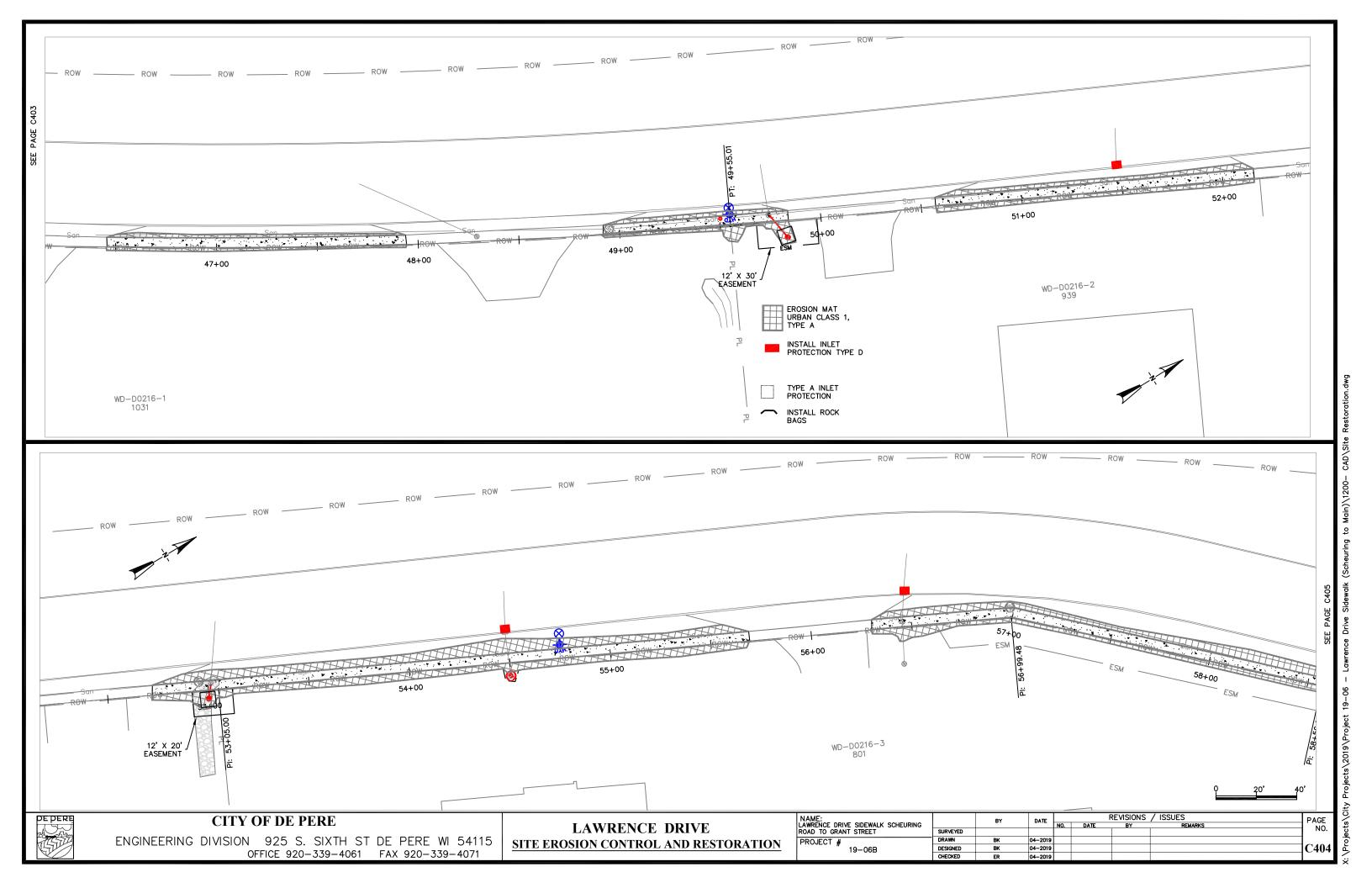


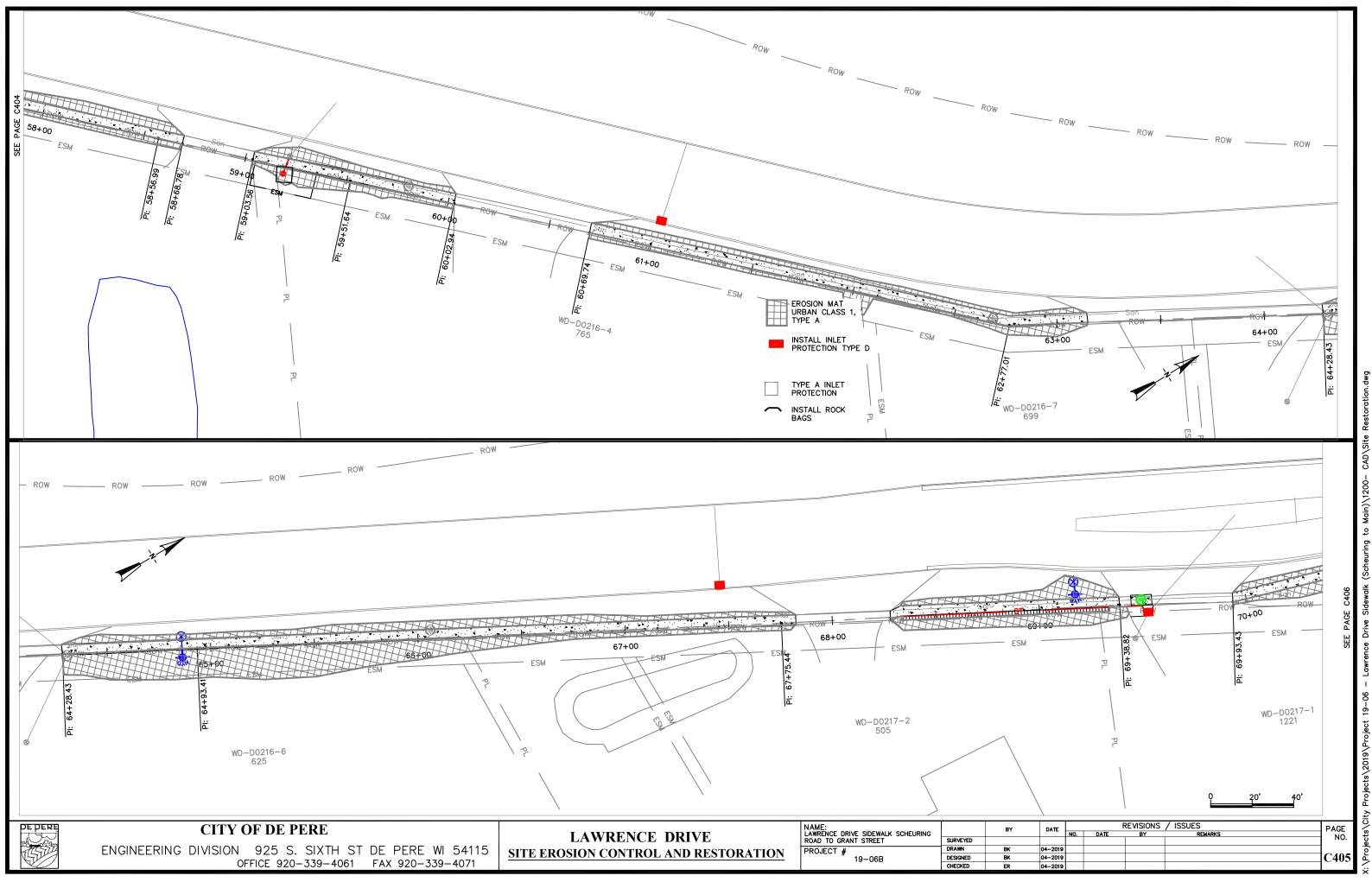
CAD Main)\1200 ę þ ŝ ۵ 8 19-Projects\2019\Project jects\City Pro



CAD 2 ď 8 19-Projects\2019\Project jects\City Pro

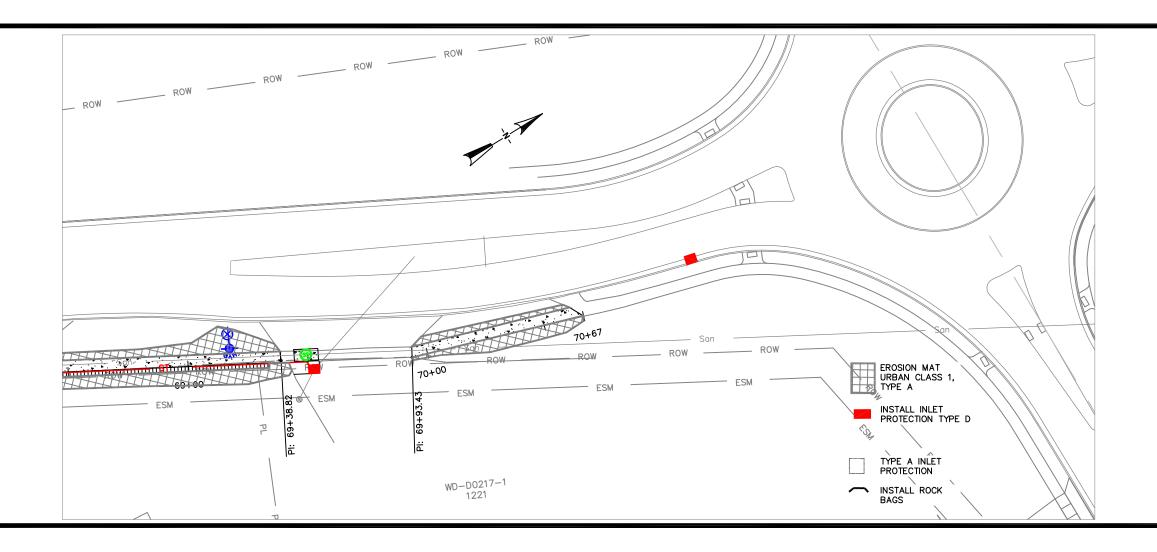






CAD Main)\1200 ę Drive 19-06 jects\City





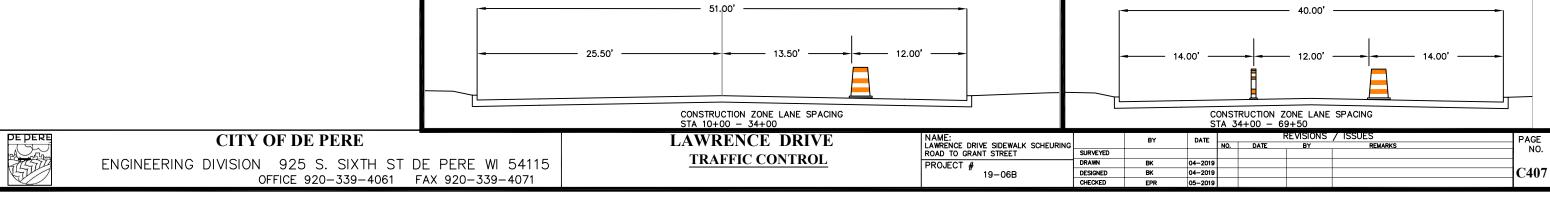
DEDERE	CITY OF DE PERE	LAWRENCE DRIVE	NAME: LAWRENCE DRIVE SIDEWALK SCHEURING		BY
	ENGINEERING DIVISION 925 S. SIXTH ST DE PERE WI 54115 OFFICE 920-339-4061 FAX 920-339-4071	SITE EROSION CONTROL AND RESTORATION	ROAD TO GRANT STREET PROJECT # 19-06B	SURVEYED DRAWN DESIGNED CHECKED	BK BK ER

Y	DATE			REVISIONS	/ ISSUES	PAGE	
		NO.	DATE	BY	REMARKS		
						NO	•
(04-2019						
‹	04-2019					C40	6
2	04-2019						· .

20'

40'





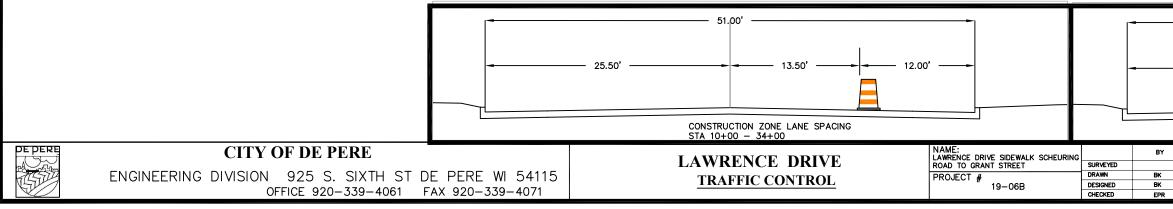
÷



NOTES:

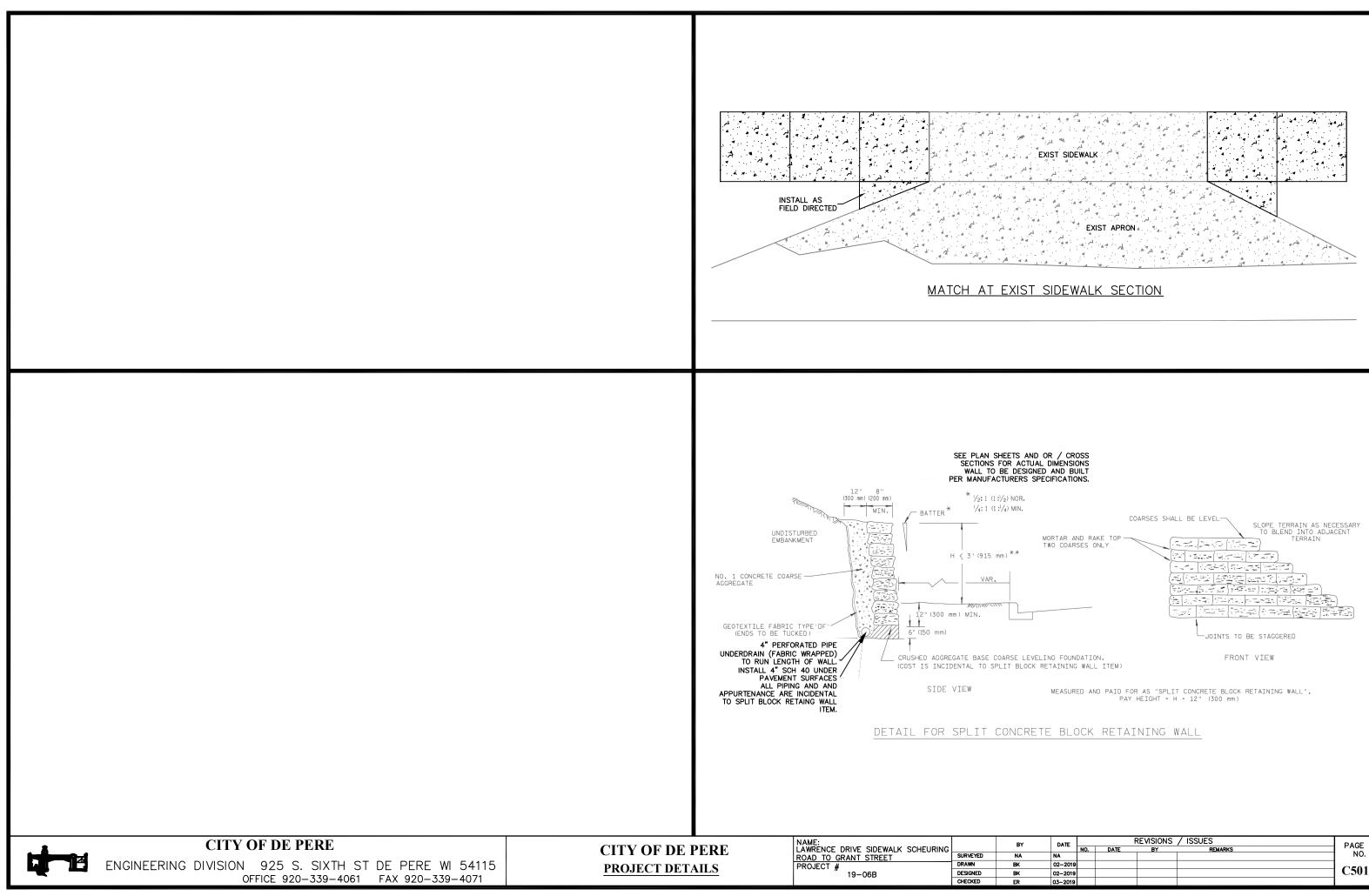
1. SET UP AND MAINTAIN ROAD WORK SIGNAGE.

2. FOLLOW MUTCD FOR SIGNING.

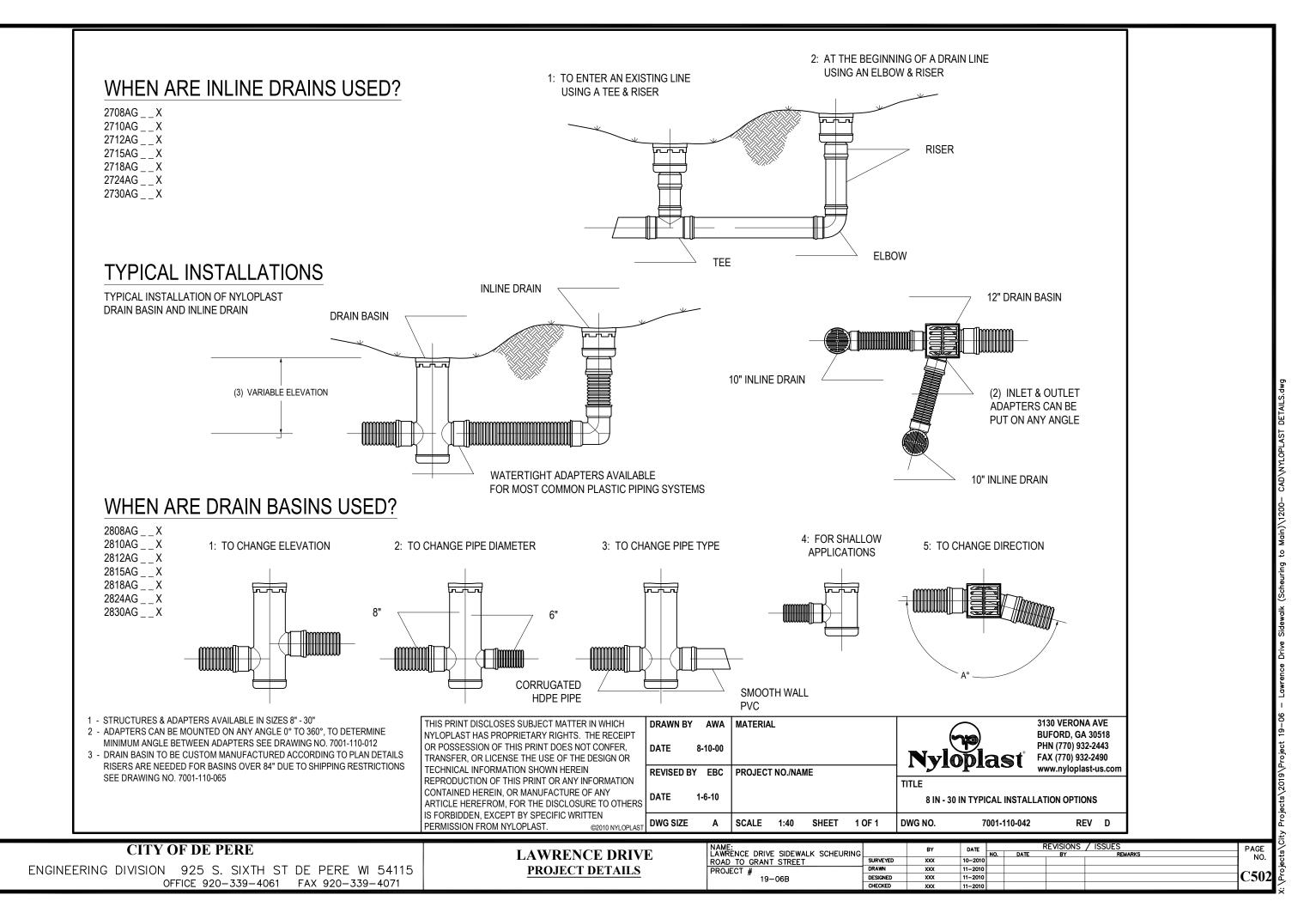


		- 40.00'			
- 14.00' —		— 12.00'	SPACING	14.00'	
DATE	TA 34+00 - 6	REVISIONS BY	/ ISSUES REMARI	<s< td=""><td>PAGE NO.</td></s<>	PAGE NO.
04-2019					C408

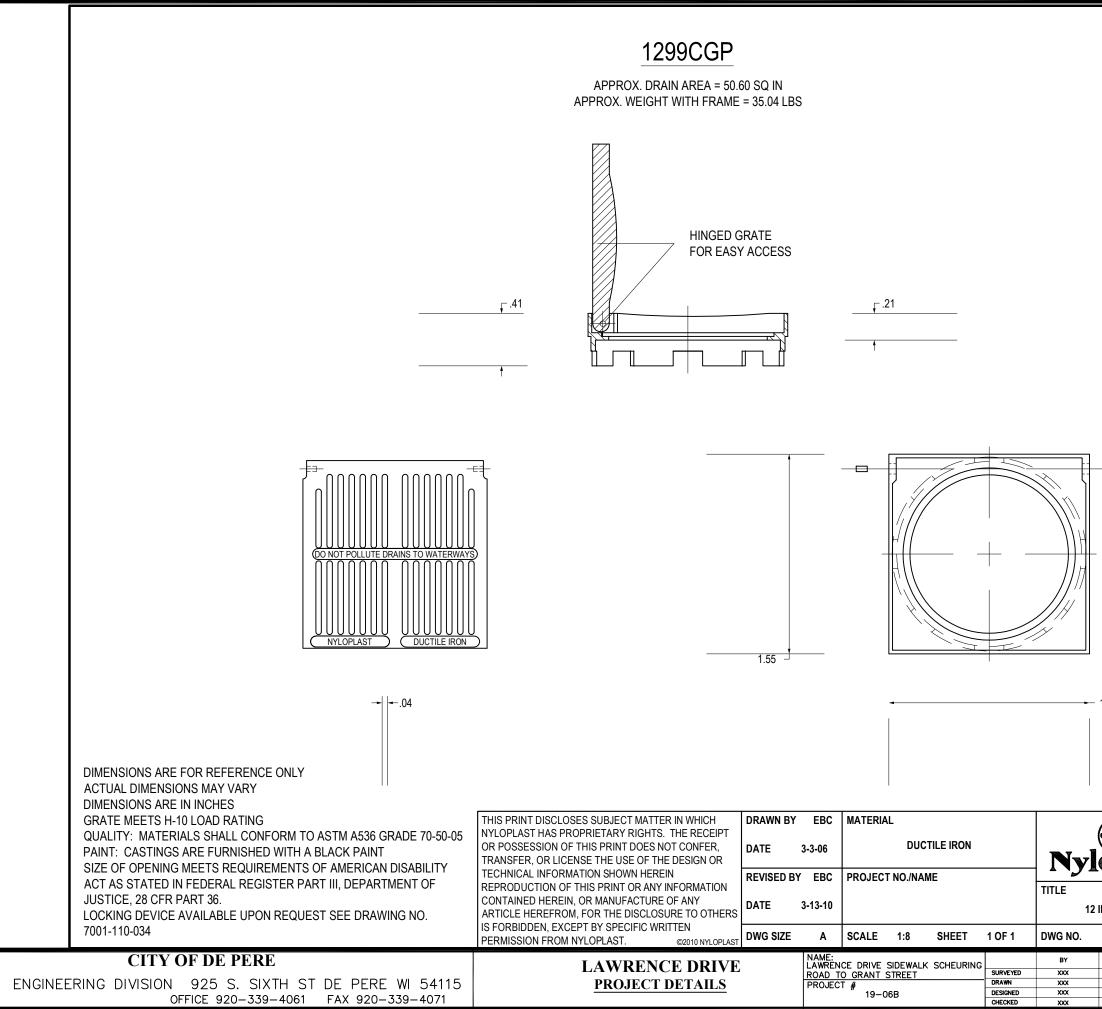
\Projects\City Projects\2019\Project 19-06 - Lawrence Drive Sidewalk (Scheuring to Main)\1200- CAD\Detour Lane Closure Map19-06A & B.dwg ÷



DATE	REVISIONS / ISSUES					
0,	NO.	DATE	BY	REMARKS	PAGE	
NA					NO.	
02-2019					G701	
02-2019					C501	
03-2019						

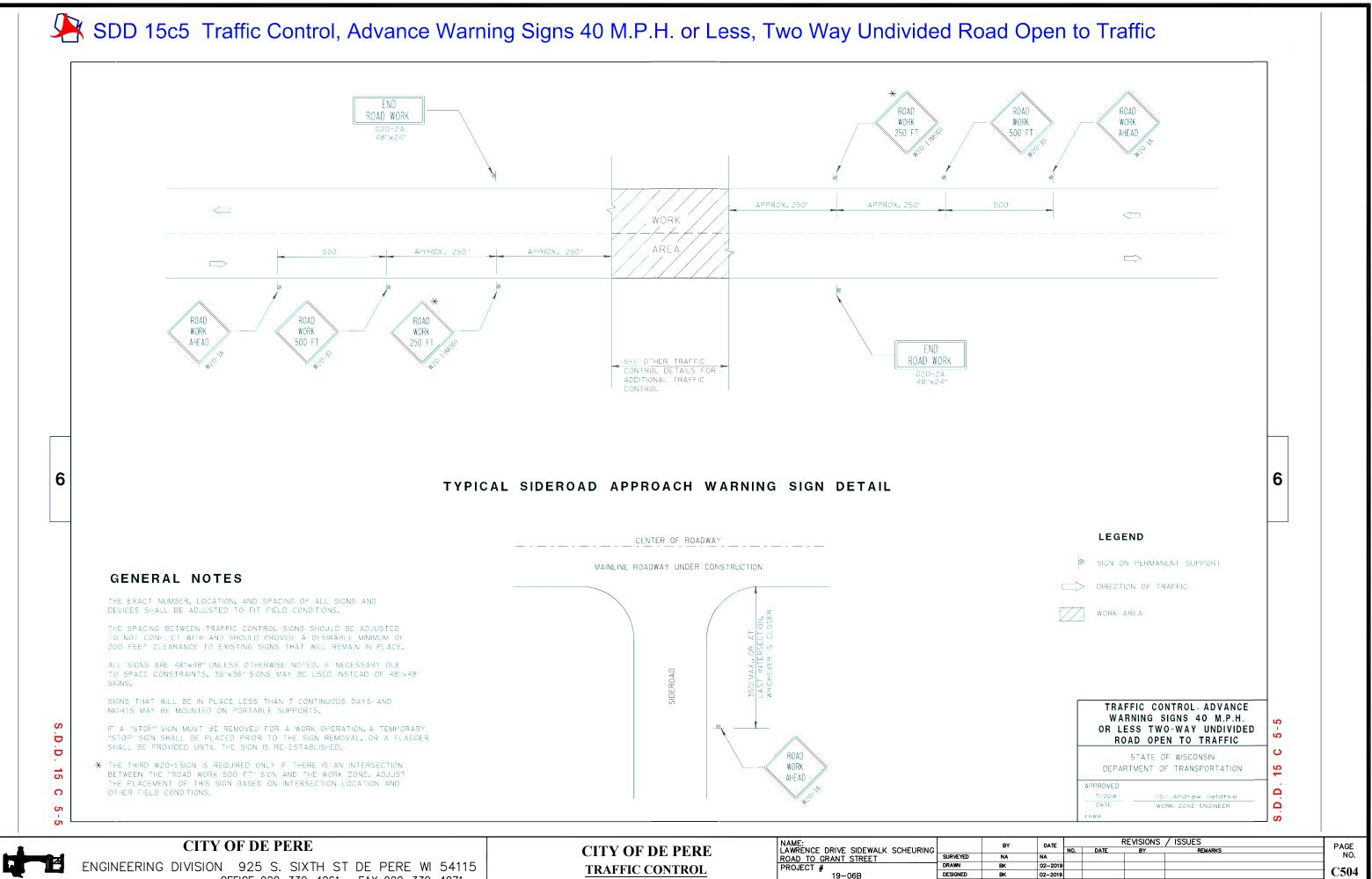


E DER



DEDER

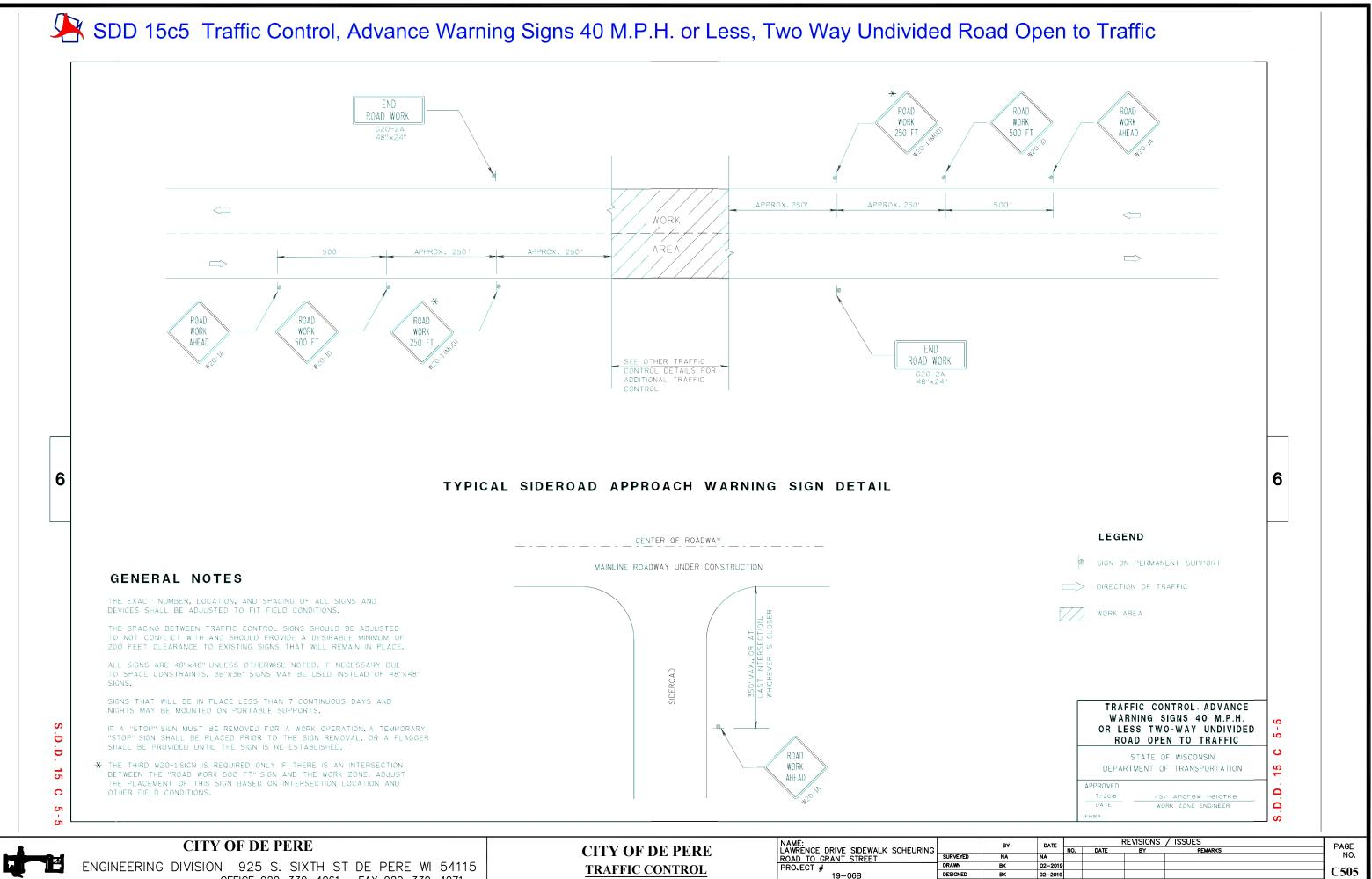
									1
yl	IN PED	ESTI	RIAN GRAT 01-110-202	3130 VER BUFN (770) FAX (770) WWW.nylo E ASSEMB	GA 305 932-24 932-24 plast-us	18 43 90 s.com C		PAGE NO.	X: \Projects\City Projects\2019\Project 19-06 - Lawrence Drive Sidewalk (Scheuring to Main)\1200- CAD\NYLOPLAST DETAILS.dwg
	10-2010 11-2010								roject
	11-2010 11-2010							C503	Ţ.
									×۱



CITY OF DE PE		
TRAFFIC CONTRO	ENGINEERING DIVISION 925 S. SIXTH ST DE PERE WI 54115	Ĩ
	OFFICE 920-339-4061 FAX 920-339-4071	

NAME: LAWRENCE DRIVE SIDEWALK SCHEURING		BY
ROAD TO GRANT STREET	SURVEYED	NA
PROJECT #	DRAWN	BK
19-06B	DESIGNED	BK
	CHECKED	ER

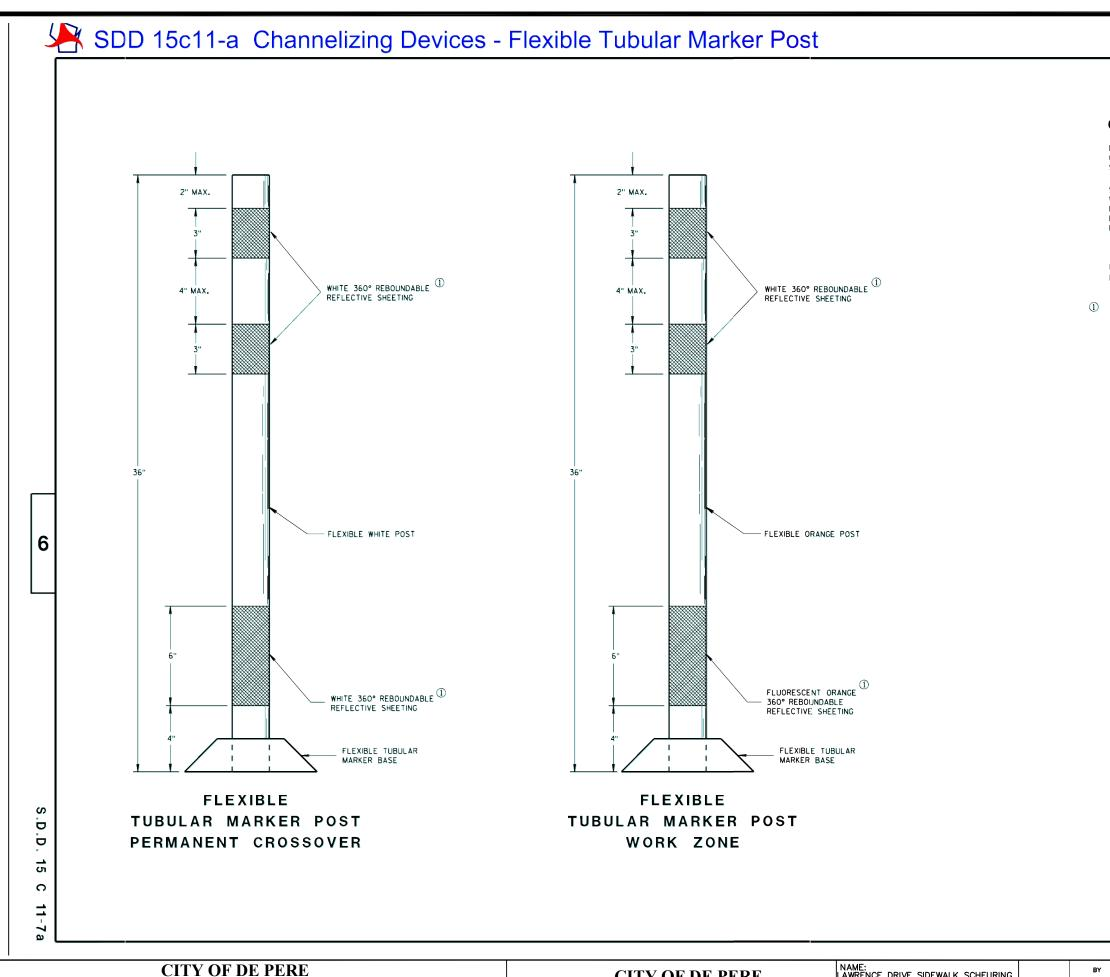
03-201



CITY OF DE PE		
TRAFFIC CONTRO	ENGINEERING DIVISION 925 S. SIXTH ST DE PERE WI 54115	Ĩ
	OFFICE 920-339-4061 FAX 920-339-4071	

NAME: LAWRENCE DRIVE SIDEWALK SCHEURING		BY
ROAD TO GRANT STREET	SURVEYED	NA
PROJECT #	DRAWN	BK
19-06B	DESIGNED	BK
	CHECKED	ER

03-201



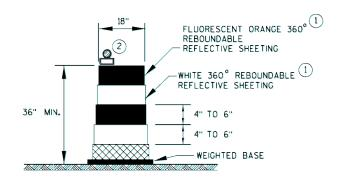
	CITYO	PF DE	2 P	EKE					
ENGINEERING	DIVISION	925	S.	SIXTH	ST	DE	PERE	WI	54115
	OF	FICE 9	20-	-339-40	61	FA	< 920–3	339-	-4071

CITY OF DE PERE TRAFFIC CONTROL

AWRENCE DRIVE SIDEWALK SCHEURING		BY
ROAD TO GRANT STREET	SURVEYED	NA
PROJECT #	DRAWN	BK
19-06B	DESIGNED	BK
	CHECKED	ER

GENERAL NOTES DETAILS OF CONSTRUCTION NOT SHOWN ON THIS DRAWING SHALL CONFORM TO THE PERTINENT REQUIREMENTS OF THE STANDARD SPECIFICATIONS AND APPLICABLE SPECIAL PROVISIONS. SURFACE MOUNTED BASES SHALL BE FURNISHED IN ACCORDANCE WITH MANUFACTURERS RECOMMENDATIONS TO BE COMPATIBLE WITH FLEXIBLE TUBULAR MARKER POSTS TO A SIZE AND SHAPE THAT WILL PROVIDE A STABLE POST FOUNDATION WHEN SECURED TO THE PAVEMENT. THE ASPHALTIC ADHESIVE OR BUTYL PAD FURNISHED SHALL BE IN ACCORDANCE WITH MANUFACTURERS RECOMMENDATIONS, UNLESS DIRECTED BY THE ENGINEER TO USE BOLTS. () REFLECTIVE SHEETING SHALL FOLLOW THE REQUIREMENTS IN THE APPROVED PRODUCTS LISTING FOR SIGN SHEETING. 6 a CHANNELIZING DEVICES 2 FLEXIBLE TUBULAR MARKER -POST C STATE OF WISCONSIN DEPARTMENT OF TRANSPORTATION 15 APPROVED Δ June 2017 DATE /S/ Andrew Heidtke ۵ WORK ZONE ENGINEER FHWA S REVISIONS / ISSUES PAGE NO. DATE DATE BY REMARK NA 02-2019 C506 02-2019 03-2019

SDD 15c11-b Channelizing Devices - Drums, Cones, Barricades and Vertical Panel



DRUM

6

S

Ū

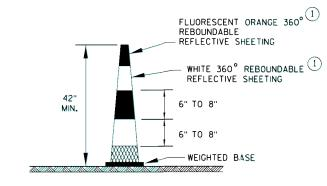
Ū

15

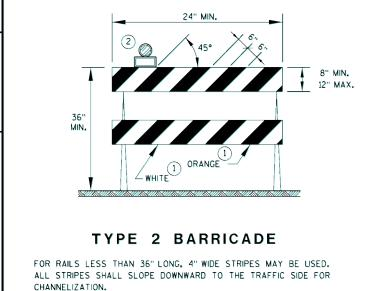
0

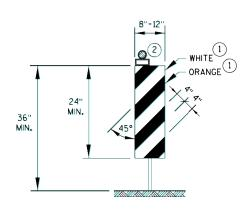
Ħ

-7b



42" CONE DO NOT USE IN TAPERS 1/2 SPACING OF DRUMS





VERTICAL PANEL THE STRIPES SHALL SLOPE DOWNWARD TO THE TRAFFIC SIDE FOR CHANNELIZATION.

